

GAME 15 | PENN STATE VS. INDIANA | JAN. 5, 2025 | THE PALESTRA - PHILADELPHIA

2024-25 SCHEDULE

UCIUE	<u>3EK</u>	
25	W, 79-64	
NOVE	MBER_	
4	BINGHAMTON	W, 108-66
8	UMBC	W, 103-54
12	ST. FRANCIS (PA.)	W, 92-62
15	vs. Virginia Tech +	W, 86-64
20	PURDUE FORT WAYNE %	W, 102-89
25	vs. Fordham %	W. 85-66

DECEMBER

vs. Clemson %

1	BUFFALO	W, 87-64
5	#8 PURDUE*	W, 81-70
10	at Rutgers*	L, 76-80
14	COPPIN STATE	W, 99-51
21	at Drexel ^	W, 75-64
29	PENN	W, 86-66

JANUARY

2	NORTHWESTERN*	W, 84-80	
5	INDIANA* &	Noon	
8	at Illinois*	9:00 PM	
12	OREGON*	4:00 PM	
15	at Michigan State*	7:30 PM	
20	RUTGERS*	6:30 PM	
24	at Iowa*	9:00 PM	
27	at Michigan*	6:30 PM	
30	OHIO STATE*!	6:30 PM	

FEBRUARY

4	MINNESOTA*	7:00 PM
8	at UCLA*	4:00 PM
11	at USC*	9:00 PM
15	WASHINGTON*	2:00 PM
19	NEBRASKA*	6:30 PM
22	at Minnesota*	2:00 PM
26	at Indiana*	8:30 PM

MARCH

1	MARYLAND*	Noon
8	at Wisconsin*	1:00 PM
12-16	Rig Ten Tournament	

- + Hall of Fame Series (Baltimore, Md.)
- % Sunshine Slam (Daytona Beach, Fla.)
- ^ Wells Fargo Center (Philadelphia, Pa.)
 - 8 The Palestra (Philadelphia, Pa.)
 - ! Rec Hall (University Park, Pa.)
 - * Big Ten Opponent HOME GAMES IN CAPS

All times Eastern Standard Time

STRATEGIC COMMUNICATIONS

MBB Primary Contact	Chelsea Vielhauer
Cell Phone	610-937-4035
Email	cov5026@psu.edu

GAME DAY INFORMATION

INDIANA HOOSIERS 11-3 | 2-1 Big Ten



PENN STATE NITTANY LIONS 12-2 | 2-1 Big Ten



PENN STATE NITTANY LIONS

INDIANA HOGGILIIG	
Head Coach	Mike Woodson (4th)
	Indiana Record: 74-43
	Career Record: same
NET Ranking	62
	56

GAME COVERAGE

TELEVSION | Big Ten Network - Brandon Gaudin (pxp) & Robbie Hummel (analyst)
RADIO | Penn State Sports Network - Steve Jones (pxp) & Dick Jerardi (analyst)
NATIONAL RADIO | Sirius XM Ch. 372 & SXM App. Ch. 372

OPENING TIPS

INDIANA HOOSIERS

Current Streak.

L, 67-75

- Penn State is 12-2 on the season, 2-1 in Big Ten play, and returns to the historic Palestra in Philadelphia Sunday afternoon to host Indiana inside "The Cathedral of College Basketball".
- Penn State ranks top 10 in the country in points per game (87.9) and turnovers forced per game (17.14).
- Five Nittany Lions are averaging double-digit points, led by Ace Baldwin Jr.'s 15.0 ppg.

IF PENN STATE BEATS INDIANA

- The Nittany Lions would improve to 13-2 overall, their best start since 1995-96 (29 years).
- Penn State would start Big Ten play 3-1, their best start since the 1995-96 team began 4-0.

The Nittany Lions would improve to 4-1 in Big Ten games played at The Palestra. LAST GAME STARTING LINEUD

LASI DAME STANTING LINEUP							
#1 ACE BALDWIN JR.	PPG	RPG	APG	MPG			
Gr. G 6-1 190	15.0	2.9	8.5	32.9			
#4 FREDDIE DILIONE V	PPG	RPG	APG	MPG			
R-So. G 6-5 195	9.9	3.0	2.0	22.4			
#5 PUFF JOHNSON	PPG	RPG	APG	MPG			
Sr.+ G/F 6-8 210	10.6	4.6	0.6	23.4			
#14 Yanic Konan Niederhauser	PPG	RPG	APG	MPG			
Jr. F 7-0 250	13.1	6.8	0.6	22.5			
#24 ZACH HICKS	PPG	RPG	APG	MPG			
Sr. F 6-8 205	12.6	4.5	2.1	29.7			

NITTANY LION RESERVES								
No.	Name	Pos.	Ht./Wt.	Elig.	PPG	RPG	APG	MPG
0	Jahvin Carter	G	6-3/185	Fr,	2.8	0.7	1.1	8.0
2	D'Marco Dunn	G	6-5/205	Sr.	5.9	1.6	0.6	16.4
3	Nick Kern Jr.	G	6-6/205	Sr.	11.6	4.8	2.3	23.6
7	Dominick Stewart	G	6-5/195	Fr.	3.3	1.6	0.7	7.9
8	Miles Goodman	F	6-11/225	Fr.	0.0	1.0	0.0	9.4
10	Joe Sedora	F	6-5/215	Fr.	0.7	0.7	0.0	1.8
11	Eli Rice	G	6-8/220	So.	0.0	2.0	0.0	7.0
<u>15</u>	Kachi Nzeh	F	6-8/225	So.	3.8	2.9	0.1	13.1
52	Hudson Ward	F	6-7/210	Fr.	0.0	0.8	0.2	3.0

PENN STATE OUICK FACTS

UNIVERSITY INFORMATION

Location	University Park, Pa.
Founded	1855
Enrollment	
Nickname	Nittany Lions
School Colors	Blue and White
Conference	Big Ten
President	Dr. Neeli Bendapudi
VP For Intercollegiate Athletics	Dr. Patrick Kraft
Deputy AD (MBB Administrator)	Adam Miller
Facility (Capacity)Bryc	e Jordan Center (15,261)
All-Time Record at BJC	299-163 (28th season)

MEN'S BASKETBALL STAFF

Head Coach....Mike Rhoades (Lebanon Valley College '95) Penn State Record: 28-19 (2nd season) Career Record: 401-208 (21st season) Assoc. Head Coach......Jamal Brunt (Randolph-Macon '03) Assistant Coach...... Brent Scott (Rice '03) Assistant CnachJimmy Martelli (Dickinson '05) Assistant to Head Coach Joe Crispin (Penn State '01) Chief of Staff......Tiana Myers Rich (George Wash. '12) Dir. of Operations Pat Dorney (Lebanon Valley Coll. '93) Dir. of Basketball Initiatives....Pat Flannery (Bucknell '80) Dir. of Player Dev.....Clay Conner (Shippinsburg '18) Dir. of Recruiting.....Brandon Rozzell (VCU '11) Video Coord Jake Szczecina (Misericordia '18) Grad. Assistant...... Cedric Blossom (Morgan State '16) Grad. Assistant.....Lavonte Davis (Indiana Tech '17) Grad. Assistant......David Duda (East Stroudsburg '23) Grad. Assistant......Justin Pisapia (West Virginia '23) Strength & Conditioning......Greg Goldin (Canisius '11) Athletic Trainer.....Justin Pomar (Iowa State '14)

PROGRAM HISTORY

First Year of Men's Basketball	1897
No. of Seasons	128 (129th in 2024-25)
All-Time Record	1,573-1,261
All-Time Big Ten Record	194-376
NCAA Tournament App./Last	10/2023
NCAA Tournament Record	10-12
NIT App./Last	11/2018 - champs
NIT Record	27-9
CBI App./Last	1/2014
CBI Record	1-1

TEAM INFORMATION

2023-24 Record16-3	Τſ
Home - 13-	-4
Away - 2-	-8
Neutral - 1	-5
Big Ten Record (finish)9-11 (t-9	9)
Home - 7-	-3
Away - 2-	-8
Letterwinners Returning/Lost5/1	10
Starters Returning/Lost3	/2
Big Ten TournamentSecond Rour	nd
Postseasonn	ı/a

#WEARE

Men's Basketball Twitter	@PennStateMBB
Men's Basketball Instagram	pennstateMBB
Men's Basketball Facebook	Penn State Basketball
Penn State Athletics Twitter	@GoPSUSports
Penn State Athletics Website	gopsusports.com
Hashtags	#WeAre

CONTACT

Ticket Office Phone	1-800-NITTANY
Bryce Jordan Center Press Row	814-863-3294
Strategic Communications Office	814-865-1757

THE PALESTRA GAME

Penn State makes its return to the historic | The Nittany Lions have accomplished the Palestra Sunday when the Nittany Lions play host to Indiana in the City of Brotherly Love. just the first 14 games of the season:

Penn State has hosted four Big Ten games inside the "Cathedral of College Basketball", defeating Michigan State in 2017, Iowa in 2020, and most recently Michigan in 2024. Penn State has played 62 total games in The Palestra dating back to 1927.

The 2024-25 Nittany Lion roster features two student-athletes with Philadelphia-area ties in Zach Hicks (Camden, N.J.; Camden Catholic) and Kachi Nzeh (Upper Darby, Pa.; George School).

More information on Penn State's history at the Palestra can be found on page 5.

PHILLY PHILLY

The Philly to Penn State pipeline runs deep. Since Penn State first moved a Big Ten game to the Palestra in 2017, the Palestra game has always been meant as a homecoming game for Penn State's Philadelphia-area players.

The Nittany Lions have a long list of successful alum from Philadelphia area. Some of the most notable recent Philadelphia-area alum who have suited up in past Penn State Palestra games are listed below:

Tony Carr - 2018 NBA Draft pick Seth Lundy - 2023 NBA Draft pick Lamar Stevens - current G-League player Andrew Funk - current G-League player Izaiah Brockington - current G-League player

12-2

The Nittany Lions are off to a 12-2 start to the season, their best record through the first 14 games of the season since the 2019-20 campaign.

Should Penn State beat Indiana on Sunday, the Nittany Lions' 13-2 start would be their best start since the 1995-96 team started 14-1. Penn State would also start Big Ten play 3-1, its best start to B1G action since that same 1995-96 team began 4-0.

The Nittany Lions rank top 15 in the country in points per game (87.9 - 7th), turnovers forced per game (17.14 - 8th), assists per game (18.4 - 11th), turnover margin (5.4 -13th) and scoring margin (+20.0 - 14th).

REWRITING HISTORY...ALREADY

following Penn State milestones through

Finished non-conference play at 10-1, marking just the sixth time since Penn State joined the Big Ten in 1992-93 that the Nittany Lions have finished regular-season non-conference action with one or fewer losses.

Big Ten-opening win over #8 Purdue was Penn State's first win over a team ranked in the top 10 of the AP Poll since Dec. 2019.

Started the season 6-0 for the first time in 25 years (since the 1999-2000 season).

Started the season 8-1 for the first time in 10 years (since the 2014-15 season).

Scored 100+ points in back-to-back games for the first time in program history (108 vs. Binghamton, 103 vs. UMBC).

Scored 80+ points in six-consecutive games for the first time in program history.

Scored 100+ in three games in the same season for just the second time in program history. The 1954-55 team scored 100+ on three occasions.

NATIONAL NUMBERS

The Nittany Lions currently rank in the top 25 in the country in a number of statistical categories (rankings listed thru games on Jan. 2):

Team Stat	Value	Rank
Points per game	87.9	7
Turnovers forced/game	17.14	8
Assists per game	18.4	11
Turnover margin	5.4	13
Scoring margin	+20.0	14
FG%	50.4%	16
Steals per game	10.0	18
FT made per game	18.7	18
Individual Stat	Value	Rank
Assists/game - Baldwin	8.5	4
FT% - Baldwin	94.4%	6
FT made - Baldwin	84	11
FG% - Konan Niederhauser	63.6%	16
Steals - Baldwin		
	32	20

HIGH OCTANE

Penn State is averaging 87.9 points per game, a mark that ranks seventh in the country.

The Nittany Lions have scored 80-plus points in 11 of their 14 games this season.

DOMINATION

Penn State is outscoring its opponents by an average of 20.0 points per game, a mark that ranks 14th in all of Division I. Eleven of Penn State's 12 wins have been double-digit victories. The Nittany Lions own three 40-plus point victories this season.

Penn State has played 560 minutes of basketball this season and trailed for just 97 minutes and 6 seconds.

BALANCED ATTACK

Five different Penn State players are averaging double-digit points: Ace Baldwin Jr. (15.0 ppg), Yanic Konan Niederhauser (13.1 ppg), Zach Hicks (12.6 ppg), Nick Kern Jr. (11.6 ppg) and Puff Johnson (10.6 ppg), with Freddie Dilione V nearly reaching the double-digit mark (9.9 ppg).

Nine players have scored in double figures, with five different players recording 20-plus point games, in the Nittany Lions' balanced offensive attack.

TURNING DEFENSE INTO OFFENSE

Penn State ranks eighth in Division I in turnovers forced per game (17.14) and 18th in steals per game (10.0). The Nittany Lions have owned a 294-153 advantage in points scored off turnovers through the first 14 games of the season.

ONE OF ONE

Graduate student Ace Baldwin Jr. is the ONLY active Division I player and one of just nine Division I players since the 1947-48 season (77 years) with 1,500+ career points (1,507), 700+ career assists (737) and 300+ career steals (303).

He is on track to break into the top 30 in NCAA's all-time career steals leaders this season as #30 on the all-time list sits at 321 career steals.

Baldwin Jr. is Division I's active career leader in steals (303) and his 737 career assists are second amongst active Division I players.

GOT AN ACE UP OUR SLEEVE

Ace Baldwin Jr. currently ranks fourth in the country with his 8.5 assists per game and sixth in free throw percentage (94.4%). He is averaging stellar marks of 15.0 points, 8.5 assists, 2.9 rebounds and 2.3 steals per game. He's notched five points-assists doubledoubles and has tallied double-digit assists in more games (6) than he did all of last season (4), including a single-game school record 16 helpers on Dec. 14 vs. Coppin State.

The reigning Big Ten Defensive Player of the Year, Baldwin Jr. earned a spot on the Naismith Trophy Men's College Player of the Year Watch List this preseason, in addition landing on the Bob Cousy Point Guard of the Year Top 20 Preseason Watch List and being named a Preseason All-Big Ten selection.

BIG FELLA BURSTING ONTO THE SCENE

Yanic Konan Niederhauser. Penn State's mobile and versatile seven-foot forward, is averaging 13.1 points and team-best marks of 6.8 rebounds and 1.9 blocks per game. The Switzerland native transferred to Penn State ahead of the 2024-25 season following two years at Northern Illinois.

Konan Niederhauser PSU (2024-25) NIU (2022-24) Points per game 13.1 ppg 5.1 ppg 63.6% 51.4% Field goal percentage Rebounds per game 6.8 rpg 3.2 rpg

THE OPPOSITION

SCOUTING INDIANA

- The Hoosiers are 11-3 on the season, 2-1 in Big Ten play, and ride a three-game win streak into Sunday's matchup at The Palestra.
- Indiana's two Big Ten wins both came at home as the Hoosiers picked up an 82-67 win over Minnesota on Dec. 9 and an 84-74 victory over Rutgers in their most recent game on Thursday night. The Hoosiers' conference loss came on Dec. 13 as Indiana fell 85-68 at Nebraska.
- Malik Reneau leads four Hoosiers in double figures with 14.1 points per game. Mackenzie Mgbako follows with 13.6, while Oumar Ballo is averaging 12.8 points and a team-best 9.4 rebounds per game. Myles Rice contributes 12.2 points per game.

AGAINST THE HOOSIERS

- Penn State and Indiana meet for the first of two times this regular season Sunday afternoon at The Palestra.
- The Nittany Lions have won four of the last five meetings with the Hoosiers. Penn State swept the regular-season series over Indiana a season ago, marking just the second time in program history and the first time since 2009 that the Nittany Lions swept the Hoosiers.
- The two teams met in the second round of the 2024 Big Ten Tournament on March 14, with Indiana claiming a 61-59 win.

BY THE NUMBERS

STATISTIC	PENN STATE	INDIANA
Scoring Offense	87.9	79.1
Scoring Defense	67.9	70.2
Scoring Margin	+20.0	+8.9
Field Goal Pct.	50.4	48.1
Field Goal Pct. Defense	42.4	41.8
Free Throw Pct.	76.2	71.9
3FG Made Per Game	7.6	6.2
3FG Pct.	35.3	32.0
3FG Pct. Defense	32.0	31.5
Rebounding	36.8	39.1
Rebounding Allowed	32.2	32.9
Rebounding Margin	+4.6	+6.2
Assists	18.4	16.7
<u>Steals</u>	10.0	6.6
Turnovers	11.7	12.5

INSIDE THE SERIES

Overall:	Indiana leads, 43-17
Last Meeting:	March 14, 2024 - Indiana 61-59
Current Streak:	Indiana, 1
Against Indiana at Hor	ne: 10-16
Against Indiana on the	Road: 4-23
Neutral Locations vs. I	ndiana: 3-3

Last Five Meetings:

March 14, 2024 (Neutral - BTT)	Indiana 61-59
Feb. 24, 2024 (Home)	Penn State 83-74
Feb. 3, 2024 (Away)	Penn State 85-71
March 11, 2023 (Neutral - BTT)	Penn State 77-73
Jan. 11, 2023 (Home)	Penn State 85-66

PAGE 4 | GAME 15 | PENN STATE VS. INDIANA AT THE PALESTRA

ZACH ATTACK

Senior Zach Hicks leads the Big Ten in 3-point shooting percentage (44.7%) and ranks second in 3-pointers made per game (2.71).

KERN COMING ON

Senior Nick Kern Jr. has scored in 10 of the last 11 games. He has shot 66.3 percent (70-110) from the field this season while averaging 11.6 points, 4.8 rebounds, 2.3 assists and 1.4 steals per game.

CONSISTENCY

Puff Johnson has been a consistent threat for the Nittany Lions this season, averaging career-best marks of 10.6 points and 4.6 rebounds per game while shooting 54.1% from the field. He's already tallied more double-digit scoring games this season (8) than all of last year (7).

READY FREDDIE

Freddie Dilione V has turned it up a notch over the last month:

Dilione V	Nov.	DecJan.		
PPG	8.1	11.7		
FG%	39.2%	50.7%		
Assists/game	1.0	3.0		

BRING 'EM BACK

The Nittany Lions bring back five of their top seven scorers from a season ago in reigning Big Ten Defensive Player of the Year Ace Baldwin Jr., honorable mention All-Big Ten pick Nick Kern Jr., honorable mention All-Big Ten pick Zach Hicks, Puff Johnson and D'Marco Dunn.

Stat	% returning in 2024-25
Points	58.9% (1,459/2,478)
Rebounds	48.3% (514/1,065)
Assists	73.4% (306/417)
Steals	65.1% (179/275)
Minutes	60.7% (4,038/6,650)

ПUU

Peter & Ann Tombros Endowed Head Coach Mike Rhoades earned his 400th career head coaching victory in Penn State's Dec. 29 win over Penn. Rhoades is in his 21st season as a head coach and owns a 401-208 career record, a .658 winning percentage, seven NCAA Tournament appearances and nine national postseason appearances.

Penn State (2023-present): 28-19 (.596) VCU (2017-23): 129-61 (.679) Rice (2014-17): 47-52 (.475) Randolph-Macon (1999-2009): 197-76 (.722)

FUTURE LOOKS BRIGHT

Head Coach Mike Rhoades has inked the highest-ranked recruiting class in program history and the 21st-ranked class in the country as three highly-touted prospects signed to join the Nittany Lions during the November early signing period.

Penn State's three-member class ranks 21st in the nation per 247 Sports. The three-member class is comprised of Mason Blackwood (Rochester, N.Y.), Justin Houser (Camp Hill, Pa.) and Kayden Mingo (Farmingdale, N.Y.). Mingo, a consensus top-50 prospect, is the highest-ranked recruit in program history.

The three new Nittany Lions join the program as the Class of 2029 and bring accomplished athletic and academic pedigrees to Penn State.

MILESTONE WATCH

300 Wins in BJC

Penn State

1,600 Points	Current Mark
Ace Baldwin Jr.	1,507
1,000 Points	Current Mark
Zach Hicks	990
800 Assists	Current Mark
Ace Baldwin Jr.	737
350 Steals	Current Mark
Ace Baldwin Jr.	303

MEDIA INFORMATION

RHOADES AVAILABILITY

Penn State head coach Mike Rhoades will be available for weekly media sessions during the regular season. Interview requests outside of these availabilities should be arranged through Chelsea Vielhauer in the Strategic Communications office.

PLAYER INTERVIEWS

All student-athlete interviews must be arranged through Chelsea Vielhauer at least 72 hours in advance. Interviews will not be granted on game day prior to tip-off. Player phone numbers will not be released. Following games, requested Penn State student-athletes will be made available. The Penn State locker room is closed.

CREDENTIALS

Press credentials are issued to accredited members of the working media only. Requests for credentials should be directed to Chelsea Vielhauer at least one week in advance of each game. Press credentials can be picked up at the media entrance to the Bryce Jordan Center.

PHOTOGRAPHERS

A photo pass must be issued to gain access courtside in the Bryce Jordan Center. Please contact Chelsea Vielhauer one week in advance for photo passes. Courtside photographers must follow NCAA guidelines.

RADIO NETWORKS

The Penn State Sports Network originates from the first row of Booth C23 in the press area. Visiting radio stations are located on the first row of Booth C22 in the press area. Visiting radio is provided Ethernet, POTS and ISDN connections.

PRESS ROW SEATING

The press seating area is located atop section 122 and 123 of the Bryce Jordan Center. Please allow several minutes when taking the elevator to the press room or media seating areas.

GAME NOTES

Current Mark

Game notes will be provided at least 24 hours in advance of each game. Penn State, Big Ten and opposing team game notes will be available online. If you would like to receive game notes via email, please contact Chelsea Vielhauer in the Strategic Communications office.

MEDIA SCHEDULE: DECEMBER 30-JAN. 5						
MONDAY	TUESDAY	WEDNESDAY	THURSDAY	FRIDAY	SATURDAY	SUNDAY
Weekly Media Availability			Penn State vs. Northwestern	Pre-Palestra Game Press Conference		Penn State vs. Indiana The Palestra
Noon - Mike Rhoades		Game Notes	7 PM Peacock	12:15 PM - Mike Rhoades 12:35 PM - Players	Game Notes	Noon Big Ten Network
Zoom		Available	Postgame Availability	Zoom	Available	Postgame Availability



PENN STATE AT THE PALESTRA

The historic Palestra, on the University of Pennsylvania campus in Philadelphia, opened on Jan. 1, 1927. The Palestra has hosted more games, more visiting teams and more NCAA tournaments than any other facility in college basketball. At the time of its construction, it was one of the world's largest arenas.

Penn State played its first game at the Palestra on Jan. 27, 1927, less than a month after the building's opening.

Rec Hall, the longtime home for Penn State basketball, was designed by the same architect, Charles Klauder, responsible for The Palestra. The groundbreaking for Rec Hall started in January 1927 and opened two years after The Palestra, in January 1929.

The Nittany Lions have a 25-37 record when playing in the Palestra with a 15-9 mark in games played vs. teams other than Penn. Penn State has won five of its last six contests in The Palestra and 14 of its last 22 games played in the historic venue.

The Penn State-Michigan State matchup in 2017 was the first regular-season league game to take place in the City of Brotherly Love, with the Nittany Lions earning a 72-63 win. The #21 Nittany Lions took down #23 Iowa in a thriller on Jan. 4, 2020. Penn State held a 37-31 halftime lead over #1 Purdue Jan. 8, 2023, but the top-ranked Boilermakers battled back for a 76-63 win. The Nittany Lions battled back from a 14-point deficit to top Michigan, 79-73, in their most recent game at The Palestra on Jan. 7, 2024.

Sunday's game will count as an alternate-site home game for Penn State and will be counted as a Nittany Lion home game in the NET rankings calculations.



The Nittany Lions will be playing their fifth Big Ten game inside the "Cathedral of College Basketball".

NOTABLE PENN STATE GAMES IN THE PALESTRA

1953-54: Led by standouts Jack Sherry and Jesse Arnelle, the Nittany Lions upended the Quakers, 72-67, on Dec. 12, 1953 for their first win vs. Pennsylvania since the 1938-39 season. The victory kicked off a memorable season in which PSU reached its first and only Final Four.

1961-62: Senior captain Gene Harris scored 46 points, which still stands as the Penn State single-game scoring record, in the second game of the first annual Quaker City Classic.

1988-89: The Nittany Lions earned their first 20-win season in more than 20 years in 1988-89, highlighted by a run to the Atlantic 10 Tournament championship game. Led by junior center Ed Fogell, who scored a career-high 28 points, Penn State routed West Virginia 86-64.

1990-91: Playing its final season in the Atlantic 10, the Nittany Lions went out with a run to the conference tournament title and their first NCAA Tournament bid in 25 years. No. 3 seed Penn State's quarterfinal and semifinal wins both came at the Palestra

2008-09: An early highlight of one of the most memorable Nittany Lion seasons came when Penn State visited the Palestra to play Pennsylvania in November in which the Nittany Lions took home an 85-73 victory. Stanley Pringle and Talor Battle combined for 49 points and were 8-for-15 from 3-point range.

2015-16: After trailing in the first half, 32-15, Penn State battled back for a 63-57 comeback win over Drexel. On the strength of Payton Banks' game-high 20 points, the 17-point comeback marked one of the largest come-from-behind victories in Penn State history.

2016-17: In only the second Big Ten home game played at a neutral site, Penn State fans packed the Palestra on a snowy afternoon and watched the Nittany Lions roll to a 44-32 halftime lead. The squad's Philadelphia natives scored 55 of PSU's 72 points en route to the 72-63 "homecoming" win and the first victory over the Spartans since 2011.

2019-20: In a game that saw 24 lead changes and 10 ties, No. 21 Penn State defeated No. 23 Iowa 89-86 in a steamy Palestra on a nearly 70-degree day in early January. The Nittany Lions surged in the final 4:37 behind the energy in the building, going 5-5 from the floor in the final minutes to secure their fifth-straight win.

2023-24: Penn State battled back from a 14-point deficit to rally for a 79-73 win over Michigan on Jan. 7, 2024. Penn State used a 19-5 second-half run to erase what was a 14-point Wolverine lead. D'Marco Dunn sparked the streak with eight-straight points, and his triple with 11:36 to play gave Penn State its first lead of the game, a lead the Nittany Lions wouldn't relinquish.

NATIONAL POLLS

	<u>ap t</u>	OP 25		
Rank	Team	Record	Pts.	Prev.
1.	Tennessee (41)	12-0	1504	1
2.	Auburn (20)	11-1	1481	2
<u>3.</u>	Iowa State	10-1	1392	3
4.	Duke	10-2	1321	4
5.	Alabama	11-2	1238	<u>5</u>
<u>6.</u>	Florida	13-0	1202	<u>6</u>
7.	Kansas	9-2	1084	7
8.	Marquette	11-2	1037	8
9.	Oregon	12-1	979	9
10.	Kentucky	10-2	958	10
11.	UConn	10-3	904	11
12.	Oklahoma	13-0	863	12
13.	Texas A&M	11-2	812	13
<u>14.</u>	Houston	8-3	626	<u>15</u>
<u>15.</u>	UCLA	11-2	571	22
16.	Cincinnati	10-1	551	17
<u>17.</u>	Mississippi State	11-1	483	19
<u> 18. </u>	Michigan State	10-2	473	18
<u>19.</u>	Gonzaga	9-4	383	14
<u>20.</u>	Purdue	9-4	281	21
21.	Memphis	10-3	213	RV
22.	Illinois	9-3	193	24
23.	Arkansas	10-2	174	23
<u>24.</u>	Ole Miss	11-2	165	<u>16</u>
<u>25.</u>	Baylor	8-3	139	25

Others receiving votes: Maryland 133, Drake 100, St. John's 98, Dayton 90, Michigan 65, Utah State 59, Georgia 48, Pittsburgh 35, West Virginia 30, San Diego State 28, **Ohio** State 19, North Carolina 19, Missouri 19, Arizona State 13, Indiana 11, Texas Tech 8, Clemson 8, Wisconsin 7, Penn State 5, St. Bonaventure 2, Nebraska 1

COACHES POLL

Rank	Team	Record	Pts.	Prev.
1.	Tennessee (20)	12-0	764	1
2.	Auburn (11)	11-1	747	2
3.	Iowa State	10-1	707	3
4.	Duke	10-2	664	4
<u>5.</u>	Florida	13-0	651	<u>5</u>
6.	Alabama	11-2	626	6
7.	Kansas	9-2	552	7
8.	Marquette	11-2	539	8
9.	Oregon	12-1	491	9
10.	Oklahoma	13-0	437	11
11.	Kentucky	10-2	428	10
12.	Texas A&M	11-2	424	13
13.	UConn	10-3	416	14
14.	Houston	8-3	386	12
15.	Michigan State	10-2	270	18
16.	Mississippi State	11-1	267	19
17.	Cincinnati	10-1	259	17
18.	UCLA	11-2	255	21
19.	Gonzaga	9-4	170	15
20.	Illinois	9-3	129	22
21.	Baylor	8-3	113	23
22.	Purdue	9-4	108	25
23.	Ole Miss	11-2	92	16
24.	Maryland	11-2	90	RV
25.	Memphis	10-3	87	RV
Others	receiving votes: St	John's 70	, Arkansas	58, Drake

53, **Michigan 49**, Utah State 42, Georgia 36, San Diego State 30, Dayton 19, Texas Tech 12, Pittsburgh 10, **Clemson 9**, West Virginia 8, Missouri 6, North Carolina 1

Bold denotes 2024-25 opponent

STARTING LINEUPS

OPP.	G	G	G	G/F	F	Rec
Binghamton	Baldwin Jr.	Dilione V	Hicks	Johnson	Niederhauser	1-0
UMBC	Baldwin Jr.	Dilione V	Hicks	Johnson	Niederhauser	2-0
St. Francis (Pa.)	Baldwin Jr.	Dilione V	Hicks	Johnson	Niederhauser	3-0
vs. Virginia Tech	Baldwin Jr.	Dilione V	Hicks	Johnson	Niederhauser	4-0
Purdue Fort Wayne			Hicks	Johnson	Niederhauser	5-0
vs. Fordham	Baldwin Jr.	Dilione V	Hicks	Johnson	Niederhauser	6-0
vs. Clemson	Baldwin Jr.	D	Hicks	Johnson	Niederhauser	6-1
Buffalo	Baldwin Jr.		Hicks	Johnson	Niederhauser	7-1
#8 Purdue	Baldwin Jr.		Hicks	Johnson	Niederhauser	8-1
at Rutgers	Baldwin Jr.		Hicks	Johnson	Niederhauser	8-2
Coppin State	Baldwin Jr.		Hicks	Johnson	Niederhauser	9-2
at Drexel	Baldwin Jr.	Dilione V	Hicks	Johnson	Niederhauser	10-2
Penn	Baldwin Jr.		Hicks	Johnson	Niederhauser	11-2
Northwestern	Baldwin Jr.	Dilione V	Hicks	Johnson	Niederhauser	12-2

MISCELLANEOUS STATISTICS

MIGGELERITEGGG GTATIGTIGG	
Games Led Penn State in Scoring*	
Baldwin Jr.	. 5
Hicks	
Konan Niederhauser	
Kern Jr.	
Dilione V	
Johnson	. 1
Games Led Penn State in Rebounds*	
Konan Niederhauser	7
Kern Jr.	
Johnson	
Dilione V	_
	-
Hicks	. 2
Games Led Penn State in Assists*	
Baldwin Jr.	14
Hicks	
Kern Jr.	_
KEIII JI	
Games Double-Figure Scoring	
Baldwin Jr.	11
Kern Jr.	
Konan Niederhauser	
Dilione V	
Hicks	
Johnson	_
Dunn	
Stewart	2
Carter	. 1
Games With 20 or more Points	
Baldwin Jr	2
Hicks	
Johnson	
Kern Jr	
Konan Niederhauser	. 1
Games With 10 or more Rebounds	
Konan Niederhauser	2
Johnson	_
Kern Jr	. 1
Games With 5 or more Assists	
Baldwin Jr	12
Hicks	
	-
Double-Doubles	
Baldwin Jr	
Konan Niederhauser	
Johnson	. 1
Kern Jr.	. 1
	-

*includes tied for team lead

PENN STATE WHEN		NITTANY LIONS		I		N STAN		
Played at home (BJC)	9-0	By Time						
Played on the road	1-1	Day Game (before 5 p.m. local)	5-1		Big	Ten	Ove	rall
Played at a neutral location	2-1	Night Game	7-1		W-L	Pct.	W-L	Pct.
				#18 Mich. St.	2-0	1.00	11-2	.846
vs. Top 10 teams	1-0	By Month		#15 UCLA	2-0	1.00	11-2	.846
vs. Top 25 teams	0-0		6-1	Michigan	2-0	1.00	10-3	.769
		December	5-1	Penn State	2-1	.667	12-2	.857
Games decided by 3 points or less	0-0	January	1-0	Indiana	2-1	.667	11-3	.786
Games decided by 4-10 points	1-2	February	0-0	#22 Illinois	2-1	.667	10-3	.769
Games decided by 11-19 points	4-0	March	0-0	#20 Purdue	2-1	.667	10-4	.714
Games decided by 20 points or more	7-0			Nebraska	1-1	.500	11-2	.846
		By Day		Iowa	1-1	.500	10-3	.769
Led at the half	11-0	Sunday	2-0	Ohio State	1-1	.500	9-4	.692
Trailed at the half	1-2	Monday	2-0	USC	1-1	.500	9-4	.692
Was tied at the half	0-0	Tuesday	1-2	Washington	1-2	.333	10-4	.714
Went to overtime	0-0	Wednesday	1-0	#9 Oregon	1-2	.333	12-2	.857
Went to double overtime	0-0	Thursday	2-0	Maryland	1-2	.333	11-3	.786
		Friday	2-0	Northwestern		.333	8-6	.571
Scored 90 or more points	5-0	Saturday	2-0	Rutgers Wisconsin	1-2	.333	8-6	.571 .769
Scored 80-89 points	6-0				0-2 0-3	.000	10-3	
Scored 70-79 points	1-1	By Uniform Color		Minnesota	0-3	.000	8-6	.571
Scored 60-69 points	0-1	Wearing white	6-1	_				
Scored 50-59 points	0-0	Wearing blue	3-1					
Scored fewer than 50 points	0-0	Wearing gray	3-0					
Allowed 90 or more points	0-0	Vs. The Conferences						
Allowed 80-89	2-1	ACC	1-1	This Week A	round [*]	the B1G		
Allowed 70-79	1-1	America East	2-0					
Allowed 60-69	7-0	Atlantic 10	1-0	Sunday, Jan. 5				
Allowed 50-59	2-0	Big Ten	2-1	Indiana at Pen	n State	(The Pale	stral	Nnon
Allowed fewer than 50 points	0-0	-	1-0	Northwestern				
'		Horizon League	1-0	Maryland at O				
Shot 50% or more	7-0	Ivy League	1-0	Illinois at Was				
Shot 40-49%	4-2	MAC	1-0		3			
Shot 30-39%	0-0	MEAC	1-0	Monday, Jan. 6				
Shot under 30%	0-0	NEC	1-0	Wisconsin at F				7 PM
		1123	10	Ohio State at N				
Allowed 50% or more	2-0							
Allowed 40-49%	7-2			Tuesday, Jan. 7				
Allowed 30-39%	2-0			Nebraska at Id				
Allowed under 30%	1-0			Michigan at U(CLA			10 PM
					_			
Shot better from the field	10-1			Wednesday, Ja				
Shot same/worse from the field	1-1			USC at Indiana				
,				Penn State at	Illinois.			9 РМ
Shot better from the FT line	7-1			Theres does how	0			
Shot same/worse from the FT line	5-1			Thursday, Jan. Oregon at Ohio				C DM
				Purdue at Rute				
Outrebounded opponents	9-0			Washington at				
Was outrebounded	2-1			wasnington at	. Wilchig	an otate.		O PIVI
Tied opponent in rebounding	1-1			D10 H - 1' - 0				
11				B1G Media S				
Committed fewer turnovers	10-2			Big Ten Weekly				
Committed more turnovers	2-0			The Big Ten C				
Turnovers are even	0-0			with standings	s and st	atistics,	is availab	le at www.
Committed 15 or more turnovers	3-1			bigten.org.				
Committed 14 or less turnovers	9-1			Big Ten Player	of the V	Veek		
SSiniceda 1 i or 1555 carriovors	01			The Big Ten Co			nces Play	ers of the
Records 7 or more steals	11-1			Week every M				
Records 6 or less steals	1-1			•	_	J 22	J J	
116601 43 0 01 1633 316413	11			Big Ten Tourna				
PSU wins the tip	10-1			The 2025 Big				
Opponent wins the tip	2-1			is scheduled				
po end eip				Fieldhouse in				
				information, co			ii Confere	ence office

at (847) 696-1010 ext. 146.

	F 1	ACT T	
Пi	E L	A51 I	IME

TEAM \	NON / LOSS
PLAYED TOP 25 TEAM	12/5/24 vs. No. 8 Purdue (81-70)
BEAT TOP 25 TEAM	12/5/24 vs. No. 8 Purdue (81-70)
BEAT TOP 25 TEAM ROAD	12/10/22 at No. 17 Illinois (74-59)
BEAT TOP 10 TEAM	12/5/24 vs. No. 8 Purdue (81-70)
BEAT TOP 5 TEAM	12/10/19 vs. No. 4 Maryland (76-69)
BEAT A BIG TEN TEAM BY 20+	1/29/23 vs. Michigan (83-61)
WON IN OVERTIME	3/10/23 vs. Northwestern (67-65 (ot))
LOST IN OVERTIME	12/16/23 vs. Georgia Tech (L, 82-81 (ot))
PLAYED DOUBLE OVERTIME	11/29/22 at Clemson (L, 101-94 (2ot))
PLAYED TRIPLE OVERTIME	2/1/17 at Indiana (L, 110-102 (3ot))
NEVER TRAILED	12/14/24 vs. Coppin State (99-51)
CAME FROM 20+ DOWN TO WIN	3/15/95 (NIT) vs Miami (62-56) (-20)
CAME FROM 15+ DOWN TO WIN	
	11/20/24 vs. Purdue Fort Wayne (36-47) (-11)
WON BIG TEN ROAD	2/3/24 at Indiana (85-71)
WON BIG TEN NEUTRAL	3/13/24 vs. Michigan (66-57)
WON TOP 25 BIG TEN ROAD	12/10/22 at No. 17 Illinois (74-59)
WON NON-CONFERENCE ROAD	12/21/24 at Drexel (75-64)
WON NON-CONFERENCE NEUTRAL	11/25/24 vs. Fordham (85-66)
LOST BIG TEN AT HOME	2/14/24 vs. Michigan State (72-80)
LOST NON-CONFERENCE AT BJC	12/2/23 vs. Bucknell (67-76)
LOST NON-CONFERENCE AT REC HALI	12/14/13 vs. Princeton (71-69 (ot))

IEAM S	CUKING
SCORED 100+	11/20/24 vs. Purdue Fort Wayne (102)
CONSECUTIVE GAMES SCORING 100+	
2: 11/4/24 vs. E	Singhamton (108) & 11/8/24 vs. UMBC (103)
ALLOWED 100+	11/29/22 at Clemson, (101 (2ot))
BOTH TEAMS SCORED 100+	2/1/17 at Indiana (L, 110-102 (3ot))
SCORED 90+	12/14/24 vs. Coppin State (99)
ALLOWED 90+	1/13/24 at No. 1 Purdue (95)
SCORED 80+	1/2/25 vs. Northwestern (84)
CONSECUTIVE GAMES SCORING 80+	
5: 11/8/24 v	s.UMBC (103), 1/12/24 vs. St. Francis (92),

5: 11/8/2	4 vs.UMBC (103), 1/12/24 vs. St. Francis (92),
11/15/24 vs. Va Tech (86), 11/20/24 vs.	Purdue FW (102) & 11/25/24 vs. Fordham (85)
6: 11/4/24 vs. Binghamton (108), 11/8/2	4 vs.UMBC (103), 1/12/24 vs. St. Francis (92),
11/15/24 vs. Va Tech (86), 11/20/24 vs.	Purdue FW (102) & 11/25/24 vs. Fordham (85)
SCORED UNDER 50	2/17/24 at Nebraska (49)
SCORED UNDER 40	2/21/15 at Northwestern (39)
SCORED 60+ IN A HALF	11/20/24 vs. Purdue Fort Wayne (61, 2nd)
SCORED 50+ IN FIRST HALF	12/14/24 vs. Coppin State (52)
SCORED 50+ IN SECOND HALF	12/29/24 vs. Penn (52)
SCORED 45+ IN FIRST HALF	11/12/24 vs. St. Francis (45)
BENCH Scored 50+	11/8/24 vs. UMBC (51)
OPP SCORED 45 OR LESS	11/6/23 vs. Delaware State (45)
CONSECUTIVE OPP BELOW 45	2009 at Temple (45) & UMBC (42)
OPP SCORED 40 OR LESS	3/6/14 at Northwestern (32)
CONSECUTIVE OPP BELOW 40	2007 vs. Princeton (38) & Denver (39)
OPP SCORED 10 OR LESS IN HALF	12/15/07 Denver (10)
OPP SCORED 15 OR LESS IN HALF	2/7/15 Nebraska (13)

	INDIVIDUAL SCORING
PLAYER 40+ POINTS	Jalen Pickett (41) vs. Illinois, 2/14/23
PLAYER 35+ POINTS	Jalen Pickett (41) vs. Illinois, 2/14/23
PLAYER 30-34 POINTS	Jalen Pickett (32) at Minnesota, 2/18/23
3 PLAYERS 20+ POINTS	Wynter, Lundy & Pickett at Clemson, 11/29/22 (2ot)
2 PLAYERS 20+ POINTS	Kanye Clary (27) & Ace Baldwin Jr. (20) vs. No. 11 Wisconsin, 1/16/24
6+ PLAYERS 10+ POINTS	12/14/24 vs. Coppin State (6)
5+ PLAYERS 10+ POINTS	12/29/24 vs. Penn (5)
2+ PLAYERS DOUBLE-DOUBLE	S 12/29/24 vs.Penn
Ace Baldwin Jr. (23 pts/10 assis	ts) & Yanic Konan Niederhauser (19 pts/15 rebounds)

TEAM SHOOTING PERCENTAGES				
SHOT 60%+ FG	11/19/19 vs. Bucknell (60.0%)			
SHOT 60%+ FG IN BIG TEN	1/3/06 vs Northwestern (64.0%)			
SHOT 50%+ FG IN BIG TEN	1/2/25 vs. Northwestern (50.0%)			
SHOT 70% IN HALF	12/1/24 vs. Buffalo (19-27, 70.4%)			
SHOT 60% IN HALF	12/5/24 vs. #8 Purdue (13-20, 65.0%)			
SHOT UNDER 30%	3/14/24 vs. Indiana (16-58, 27.6%)			
SHOT 70%+ FROM 3PT	PSU record - 1/25/18 at 13/13 Ohio State, (11-14, 78.6%)			
SHOT 60%+ FROM 3PT	11/28/10 vs. Furman (12-19, 63.2%)			
SHOT 50%+ FROM 3PT	2/14/24 vs. Michigan State (12-23, 52.2%)			
SHOT 95%+ FROM FT	2/14/24 vs. Michigan State (12-12, 100%)			
SHOT 90%+ FROM FT	12/21/24 at Drexel (14-15, 93.3%)			
SHOT 85% FROM FT	12/21/24 at Drexel (14-15, 93.3%)			
SHOT 40% OR LESS FT	2/5/23 at Nebraska (1-4, 25.0%)			
SHOT 0.0% FT	1/3/12 at Wisconsin (0-1, 0.0%)			
OPP SHOT 60%+ FG	1/10/24 vs. Northwestern (61.4%)			
OPP SHOT BELOW 30% FG	11/8/24 vs. UMBC (19-65, 29.2%)			
OPP SHOT 0.0% 3FG	12/17/17 at George Mason (0-14)			

	TEAM RE	BOUNDING
	50+ REBOUNDS	11/8/24 vs.UMBC (50)
	45+ REBOUNDS	12/14/24 vs. Coppin State (45)
	20+ OFFENSIVE REBS	1/17/21 at Purdue (23)
ı	20 OR LESS REBOUNDS	11/23/23 vs. No. 12 Texas A&M (20)
	OPP 20 OR LESS REBOUNDS	2/11/17 at Illinois (20)

TEAM STEALS, ASSISTS	S, TURNOVERS & BLOCKS
15+ STEALS	11/15/24 vs. Virginia Tech (16)
10+ STEALS	12/5/24 vs. #8 Purdue (14)
30+ ASSISTS	12/14/24 vs. Coppin State (31)
20+ ASSISTS	12/14/24 vs. Coppin State (31)
CONSEC. GAMES/ 20+ ASSISTS:	
11/10/22 vs. Loy	ola Maryland (21), 11/7/22 vs. Winthrop (24)
5 OR FEWER TURNOVERS	11/4/24 vs. Binghamton (5)
CONSEC. GAMES/ 5 OR FEWER TURNO	VERS:
12/18/22	vs. Canisius (3), 12/22/22 vs. Quinnipiac (3)
20 + TURNOVERS	11/6/23 vs. Delaware State (21)
OPP 25+ TURNOVERS	11/17/23 Morehead State (29)
10+ BLOCKS	2/11/24 at Northwestern (10)
10 PLAYERS 10+ MINUTES	12/14/24 vs. Coppin State (10)
NITTANY LION TRIPLE DOUBLE	11/14/22 by Jalen Pickett vs. Butler
	//= : :

MISCE	LLANEOUS INDIVIDUAL STATS
PLAYER 20+ REBOUNDS	John Harrar (20) vs. Northwestern, 2/25/22
PLAYER 15+ REBOUNDS	Yanic Konan Niederhauser (15) vs. Penn,12/29/24
PLAYER 10+ ASSISTS	Ace Baldwin Jr. (10) vs. Penn, 12/29/24
PLAYER 5+ STEALS	Ace Baldwin Jr. (5) vs. Northwestern, 1/2/25
PLAYER 5+ BLOCKS	Yanic Konan Niederhauser (5) vs. Purdue FW, 11/20/24
PLAYER 5+ BLOCKS, Consec	c. Games Mike Watkins (5) vs. Albany, 11/11/16;
	Duquesne, 11/13/16

(15 points, 10 rebounds, 11 assists)

Zach Hicks (6) at Rutgers, 12/10/24

PLAYER 6+ THREES

MISCELLANEOUS TEAM INFORMATION	
PENN STATE RANKED ASSOCIATED PRESS	3/2/2020, No. 20
PENN STATE RANKED ASSOCIATED PRESS TOP 10	2/17/2020, No. 9

BY ELIGIBILITY GRADUATE/SENIOR+ (2)

	NUMERICAL ROSTER													
#	NAME	POS	CL	HT	WT	HOMETOWN	HIGH SCHOOL / LAST SCHOOL							
0	Jahvin Carter	G	Fr.	6-3	185	Alcoa, Tenn.	Alcoa							
1	Ace Baldwin Jr.	G	Gr.	6-1	190	Baltimore, Md.	St. Frances Academy/VCU							
2	D'Marco Dunn	G	Sr.	6-5	205	Tucson, Ariz.	Westover (N.C.)/North Carolina							
3	Nick Kern Jr.	G	Sr.	6-6	205	St. Louis, Mo.	Vashon/VCU							
_4	Freddie Dilione V	G	R-So.	6-5	195	Fayetteville, N.C.	Word of God Christian/Tennessee							
5	Puff Johnson	G/F	Sr.+	6-8	210	Moon Township, Pa.	Hillcrest Prep (Az.)/North Carolina							
_7	Dominick Stewart	G	Fr.	6-5	195	Ocean Springs, Miss.	Southern California Academy							
8	Miles Goodman	F	Fr.	6-11	225	Seattle, Wash.	Southern California Academy							
10	Joe Sedora	F	Fr.	6-5	215	York, Pa.	Red Lion Area							
11	Eli Rice	G	So.	6-8	220	Gallatin, Tenn.	IMG Academy/Nebraska							
14	Yanic Konan Niederhaus	er F	Jr.	7-0	250	Fraschels, Switzerland	Ursping/Northern Illinois							
15	Kachi Nzeh	F	So.	6-8	225	Upper Darby, Pa.	George School/Xavier							
24	Zach Hicks	F	Sr.	6-8	205	Camden, N.J.	Camden Catholic/Temple							
52	Hudson Ward	F	Fr.	6-7	210	Leduc, Alberta, Canada	Western Canada Prep Academy							

	ALPHABETICAL ROSTER													
#	NAME	POS	CL	HT	WT	HOMETOWN	HIGH SCHOOL / LAST SCHOOL							
_1	Ace Baldwin Jr.	G	Gr.	6-1	190	Baltimore, Md.	St. Frances Academy/VCU							
0	Jahvin Carter	G	Fr.	6-3	185	Alcoa, Tenn.	Alcoa							
4	Freddie Dilione V	G	R-So.	6-5	195	Fayetteville, N.C.	Word of God Christian/Tennessee							
2	D'Marco Dunn	G	Sr.	6-5	205	Tucson, Ariz.	Westover (N.C.)/North Carolina							
8	Miles Goodman	F	Fr.	6-11	225	Seattle, Wash.	Southern California Academy							
24	Zach Hicks	F	Sr.	6-8	205	Camden, N.J.	Camden Catholic/Temple							
5	Puff Johnson	G/F	Sr.+	6-8	210	Moon Township, Pa.	Hillcrest Prep (Az.)/North Carolina							
3	Nick Kern Jr.	G	Sr.	6-6	205	St. Louis, Mo.	Vashon/VCU							
14	Yanic Konan Niederhaus	ser F	Jr.	7-0	250	Fraschels, Switzerland	Ursping/Northern Illinois							
15	Kachi Nzeh	F	So.	6-8	225	Upper Darby, Pa.	George School/Xavier							
11	Eli Rice	G	So.	6-8	220	Gallatin, Tenn.	IMG Academy/Nebraska							
10	Joe Sedora	F	Fr.	6-5	215	York, Pa.	Red Lion Area							
7	Dominick Stewart	G	Fr.	6-5	195	Ocean Springs, Miss.	Southern California Academy							
52	Hudson Ward	F	Fr.	6-7	210	Leduc, Alberta, Canada	Western Canada Prep Academy							

COACHING STAFF

Peter and Ann Tombros Endowed Head Coach: Mike Rhoades (Lebanon Valley College '95)

Associate Head Coach: Jamal Brunt (Randolph-Macon '03)

Assistant Coach: Brent Scott (Rice '03)

Assistant Coach: Jimmy Martelli (Dickinson '05)

Assistant to the Head Coach: Joe Crispin (Penn State '01) Chief of Staff: Tiana Myers Rich (George Washington '12)

Director of Operations: Patrick Dorney (Lebanon Valley College '93) Director of Basketball Initiatives: Pat Flannery (Bucknell '80) Director of Player Development: Clay Conner (Shippensburg '18)

Director of Recruiting: Brandon Rozzell (VCU '11) Video Coordinator: Jake Szczecina (Misericordia '18) Graduate Assistant: Cedric Blossom (Morgan State '16) Graduate Assistant: Lavonte Davis (Indiana Tech '17) Graduate Assistant: David Duda (East Stroudsburg '23) Graduate Assistant: Justin Pisapia (West Virginia '23) Strength & Conditioning Coach: Greg Goldin (Canisius '11)

Athletic Trainer: Justin Pomar (Iowa State '14)

PRONUNCIATIONS

#4 Freddie Dilione V: dill-ee-ON

#14 Yanic Konan Niederhauser: YAN-ick KOH-nan NEED-er-HOUSER

#15 Kachi Nzeh: KAH-chee NN-zeh

	TE/SENIOR+ (2)	
	Ace Baldwin Jr.	
5	Puff Johnson	G/F
SENIOR	(3)	
	D'Marco Dunn	G
	Nick Kern Jr.	
	Zach Hicks	F
JUNIOR	• •	
14	Y. Konan Niederhau	ser F
RENSHII	RT SOPHOMORE (1)	
	Freddie Dilione V	G
SOPHON	10re (2)	
11	Eli Rice	G
15	Kachi Nzeh	F
	()	
FRESHN		
	Jahvin Carter	
	Dominick Stewart	
	Miles Goodman	
		F
52	Hudson Ward	F
BY ST	ATE/COUNTRY	
ARIZON	A (1)	
	D'Marco Dunn	G
CANADA	• •	_
52	Hudson Ward	F
MARYL	AND (1)	
1	Ace Baldwin Jr.	G
	SIPPI (1)	
		0
	Dominick Stewart	G
MISSOU	IRI (1)	
3	Nick Kern Jr.	G
	RSEY (1)	
24	Zach Hicks	F
24	Zacri ficks	F
NORTH	CAROLINA (1)	
4	Freddie Dilione V	G
DENNS/	/LVANIA (3)	
	Puff Johnson	G/F
	Joe Sedora	
	Kachi Nzeh	 F
•		
	RLAND (1)	
14	Y. Konan Niederhaus	ser F
TENNES	SEE (2)	
	Jahvin Carter	G
11	Eli Rice	
		<u> </u>
	IGTON (1)	
8	Miles Goodman	F

PETER AND ANN TOMBROS ENDOWED HEAD COACH

MIKE RHOADES

Peter and Ann Tombros Endowed Men's Basketball Head Coach Mike Rhoades enters his second season as the leader of the Nittany Lions in 2024-25. Penn State Vice President for Intercollegiate Athletics Dr. Patrick Kraft announced the hiring of Rhoades as the 15th head coach in program history on March 29, 2023. In 20 seasons as a collegiate head coach, Rhoades, a Mahanoy City, Pennsylvania native, has produced a 389-206 record, a winning percentage of .654, seven NCAA Tournament appearances and nine national postseason appearances.

Rhoades laid a strong foundation during his first season at Penn State in 2023-24. Rhoades led the Nittany Lions to a 16-17 overall record and 9-11 mark in conference play, marking the second-most Big Ten wins by a firstyear head coach in program history. The Nittany Lions defeated a pair of top-15 ranked teams in #12 Illinois and #11 Wisconsin, with the win over the 11th-ranked Badgers marking the highest-ranked win under a first-year head coach in program history.

Rhoades engineered the highest-scoring offense under a first-year head coach at Penn State since 1954-55 as the Nittany Lions averaged 75.1 points per game in his debut season. Penn State's 75.2 points per game in regular-season Big Ten play was the second-highest in Penn State's 32 seasons in the Big Ten, behind only the 2000-01 Nittany Lions team's 75.4 points per Big Ten game. Defensively, Penn State led the Big Ten in steals per game (8.3), turnover margin (+3.6) and threepoint percentage defense (30.3%) in 2023-24. Rhoades developed and mentored the 2024 Big Ten Defensive Player of the Year in Ace Baldwin Jr. and four All-Big Ten selections in Baldwin Jr., Qudus Wahab, Nick Kern Jr. and 7ach Hicks.

Rhoades came to Penn State following a six-year stint as the head coach at VCU in which he guided the Rams to three NCAA Tournament appearances, a 129-60 overall record and 72-32 Atlantic 10 Conference record. He is the fourth-winningest coach in VCU history. Rhoades developed a pair of Atlantic 10 Players of the Year and 13 all-conference selections throughout his six years in Richmond. On the recruiting trail, Rhoades signed the Atlantic 10's top-ranked recruiting class in three of his last four years at VCU. In his time as an assistant and head coach at VCU, he was responsible for signing eight of the top nine all-time Ram recruits per 247Sports.

The Rams won both the Atlantic 10 regular-season and tournament championships during the 2022-23 season, making their third NCAA Tournament appearance under Rhoades and finishing 27-8 overall. The Rams' 27 wins were the most under Rhoades and the most for VCU since the 2012-13 season. Rhoades mentored VCU junior point guard Ace Baldwin Jr. to Atlantic 10 Player of the Year and Defensive Player of the Year honors in the 2022-23 season.

In just his second season in 2018-19, Rhoades led the Rams back to the NCAA Tournament, as well as their first Atlantic 10 Conference outright regularseason championship. VCU's 25 total wins, including 16 conference victories, tied program regular-season marks. For his efforts, he was named Atlantic 10 Coach of the Year and was a finalist for the Jim Phelan National Coach of the Year award. Rhoades led the Rams back to the NCAA Tournament in 2020-21 following a 19-7 campaign in which the Black and Gold reached the A-10 Championship Game.

Under Rhoades tutelage, VCU saw players selected in back-to-back NBA Drafts, when Nah'Shon "Bones" Hyland was selected 26th overall by the Denver Nuggets in 2021, and Vince Williams Jr. was picked 47th overall by the Memphis Grizzlies in 2022. Justin Tillman also spent time with the Atlanta Hawks active roster during the 2021-22 season. Additionally, former VCU players Larry Sanders, Troy Daniels, Briante Weber and Treveon Graham, who each played for Rhoades during his days as an assistant coach at VCU from 2009-14, all spent time in the NBA. Mo Alie-Cox played basketball for Rhoades at VCU and has gone on to be a tight end for the NFL's Indianapolis Colts.

Prior to his six years in the head chair at VCU, Rhoades engineered a stunning turnaround at Rice as head coach of the Owls from 2014-17. Rhoades led Rice to its first 20-win campaign since 2003-04 and the program's first postseason appearance since 2011-12. Rice's 23-12 mark in 2016-17 was an 11-win improvement over the 2015-16 season and the 23 wins were the second-most in Owls' history. The Owls were a combined 12-49 in the two seasons prior to his arrival.

Rhoades spent 2009-14 as an assistant coach and associate head coach at VCU prior to taking the head coaching job at Rice, VCU reached the NCAA Tournament four times and appeared in the postseason all five years of that stretch. The Rams were 137-46 during that period and won the 2012 CAA Championship. He was integral in recruiting and developing the players that would lead the Rams to a historic Final Four appearance in 2010-11. In 2012, after VCU toppled Wichita State in the First Round of the NCAA Tournameent, Rhoades was named one of the top 10 assistant coaches under 40 in the country by ESPN.com.

Prior to his VCU tenure, Rhoades enjoyed a wildly successful run at Division III Randolph-Macon in Ashland, Virginia. In 10 seasons as head coach of the Yellow Jackets, Rhoades compiled a 197-76 record (.722 win percentage) and led RMC to four NCAA Tournament appearances, including trips to the Sweet 16 in 2002 and 2003. Rhoades' teams won six Old Dominion Athletic Conference (ODAC) championships and earned national No. 1 rankings in two seasons. He was named ODAC Coach of the Year in three-straight seasons from 2001-O3, coached three ODAC Players of the Year, five ODAC Freshmen of the Year, as well as 17 All-ODAC selections. He began his coaching career at age 23 as an assistant at Randolph-Macon in 1996 under long-time head coach Hal Nunnally.

Rhoades played collegiately under coaches Pat Flannery and Brad McAlester at Lebanon Valley College in his home state of Pennsylvania. Rhoades guided the Flying Dutchmen to the 1994 NCAA Division III National Championship with a 66-59 overtime win over NYU. He was named the tournament's Co-Outstanding Player. The guard was the USA Today Division III National Player of the Year in 1995, two-time NABC All-American, threetime NABC All-Region and three-time Middle Atlantic Conference Player of the Year. He was the school's alltime scoring leader (2,050) until 1999, but still holds Lebanon Valley records in free-throw percentage (.845), assists (668) and steals (212). His No. 5 jersey is one of five basketball jerseys retired by LVC.



RECORD Penn State: 28-19 (second season) Career: 401-208 (21st season)

SEASON Second

ALMA MATER

Lebanon Valley College '95 (B.A.) VCU '02 (M.S.)

HOMETOWN

Mahanoy City, Pa.

FAMILY

Wife: Jodie Children: Logan, Porter and Chase

COACHING EXPERIENCE 2023-PRESENT

Penn State **Head Coach**

28-19 2017-23

VCH Head Coach 129-61; .679

2014-17

Rice Head Coach 47-52; .475

2009-14

VCU

Associate Head Coach - 2011-14 Assistant Coach - 2009-11

1999-2009

Randolph-Macon College Head Coach 197-76: .722

1996-1999

Randolph-Macon College Assistant Coach

PLAYING EXPERIENCE

1991-95

Lebanon Valley College 1995 Division III National Player of the Year

1994 National Championship team Two-time NABC All-American

JAHVIN CARTER

Fr. • Guard • 6-3 • 185 lbs. Alcoa. Tenn. • Alcoa **Major: Pre-Business**


CAREER STATS

_				Field G	ioals	3-Poi	nt	F-Thr	ows		Rebo	unds	5						Sco	ring
SEASON	TEAM	GP-GS	MIN/AVG	FG-FGA	FG%	3FG-3FGA	3FG%	FT-FTA	FT%	OFF	DEF	тот	AVG	PF-FO	Α	то	BLK	STL	PTS	AVG
2024-25	PSU	13-0	104/8.0	14-35	.400	8-19	.421	1-6	.167	2	7	9	0.7	8-0	14	5	0	3	37	2.8
TOTA	٩L	13-0	104/8.0	14-35	.400	8-19	.421	1-6	.167	2	7	9	0.7	8-0	14	5	0	3	37	2.8

2024-25 GAME-BY-GAME STATS

-				Tota	al	3-Point	ers	Free th	rows	R	ebo	unds	5							
Opponent	Date	GS	MIN	FG-FGA	PCT	3FG-3FGA	PCT	FT-FTA	PCT	OFF I	DEF	тот	AVG	PF	Α	то	BLK	STL	PTS	AVG
Binghamton	11/04/2024		16:32	2-9	.222	0-5	.000	0-1	.000	0	2	2	2.0	1	3	0	0	0	4	4.0
UMBC	11/08/2024		14:00	4-5	.800	3-3	1.000	1-2	.500	1	1	2	2.0	2	3	1	0	1	12	8.0
Saint Francis	11/12/2024		10:02	2-4	.500	0-1	.000	0-0	.000	0	0	0	1.3	0	2	0	0	1	4	6.7
vs Virginia Tech	11/15/2024		06:28	0-1	.000	0-1	.000	0-0	.000	0	0	0	1.0	0	0	0	0	1	0	5.0
Purdue Fort Wayne	11/20/2024		03:12	0-1	.000	0-1	.000	0-0	.000	0	0	0	0.8	0	1	0	0	0	0	4.0
vs Fordham	11/25/2024		13:59	0-2	.000	0-1	.000	0-2	.000	0	1	1	0.8	2	2	1	0	0	0	3.3
vs Clemson	11/26/2024		03:35	0-1	.000	0-1	.000	0-0	.000	0	0	0	0.7	0	0	0	0	0	0	2.9
Buffalo	12/01/2024		05:40	1-2	.500	1-2	.500	0-0	.000	1	0	1	0.8	1	1	1	0	0	3	2.9
Purdue	12/05/2024		11:20	1-2	.500	0-0	.000	0-0	.000	0	0	0	0.7	0	0	0	0	0	2	2.8
Coppin St.	12/14/2024		10:46	3-5	.600	3-3	1.000	0-1	.000	0	1	1	0.7	1	2	1	0	0	9	3.4
at Drexel	12/21/2024		04:27	0-1	.000	0-0	.000	0-0	.000	0	0	0	0.6	0	0	0	0	0	0	3.1
Penn	12/29/2024		03:02	1-2	.500	1-1	1.000	0-0	.000	0	2	2	0.8	1	0	1	0	0	3	3.1
Northwestern	01/02/2025		00:41	0-0	.000	0-0	.000	0-0	.000	0	0	0	0.7	0	0	0	0	0	0	2.8
Totals		0	103:45	14-35	.400	8-19	.421	1-6	.167	2	7	9	0.7	8	14	5	0	3	37	2.8

- Had nine points behind 3-for-3 showing from beyond the arc in win over Coppin State (12/14).
- Was a perfect 3-for-3 from 3-point range and 4-for-5 from the field for 12 points, three assists, two rebounds and a steal in win over UMBC (11/8).
- Had four points, three assists and two rebounds in collegiate debut vs. Binghamton (11/4).
- Three-star guard who ranked as the No. 4 player in the state of Tennessee per 247 Sports. 3,000-point scorer that led Alcoa High School to two state championships, including its first state championship in 56 years in 2023. Was named tournament MVP of state championship in both 2024 and 2023 and scored the game-winning layup with two seconds to play in 2023 championship game. Named Tennessee MaxPreps Player of the Year and 5Star Preps Player of the Year in 2024 in addition to being named a McDonald's All-American Game nominee and Tennessee Gatorade Player of the Year nominee. Alcoa High School's all-time leading scorer and also holds school record for points scored in a single game with 62 points. Finished high school career with career marks of 3,116 points, 602 rebounds and 551 assists. Was a threetime all-state selection, three-time Daily Times Player of the Year honoree, four-time all-district selection and four-time team MVP. Played AAU on the Under Armour circuit for BMaze Elite.



SEAS	SON/CAREER HIGHS
oints	
Geason	12 vs. UMBC (11/8/24)
Big Ten	2 vs. Purdue (12/5/24)
Career	12 vs. UMBC (11/8/24)
Big Ten	ds 2, 3 times (last: 12/29/24) — 2, 3 times (last: 12/29/24)
Assists Geason Big Ten	3, 2 times (last: 11/8/24) -
Career	3. 2 times (last: 11/8/24)

Season	3, 2 times (last: 11/8/24
Big Ten	-
Career	3, 2 times (last: 11/8/24)

ı	Steals		
ı	Season	1, 3 times (last: 11,	/15/24]
ı	Big Ten		-
ı	Career	1, 3 times (last: 11,	/15/24)

RIOCKS	
Season	
Big Ten	
Career	_

FG Made	
Season	4 vs. UMBC (11/8/24)
Big Ten	1 vs. Purdue (12/5/24)
Career	4 vs. UMBC (11/8/24)

FG Atter	mpte	d			
Season	9 vs.	Bingha	amton	(11/	4/24
					-

0000011	O Vo. Dirigilarificori (11) I/E I)
Big Ten	2 vs. Purdue (12/5/24)
Career	9 vs. Binghamton (11/4/24)
	-
3FG Ma	de

3, 2 times (last: 12/14/24
-
3, 2 times (last: 12/14/24

3FG Attempted
Season 5 vs. Binghamton (11/4/24
Big Ten -
Career 5 vs. Binghamton (11/4/24)

Career	5 vs.	Bingh	amto	n (11/	4/24]
FT Mad	е				
Season		l vs.	UMB(C (11/	8/24]
Big Ten					_
Career		l vs.	UMB	C (11/	8/24]
FT Atte	mpte	ed			

Minutes		
Career	2, 2 times (la	st: 11/25/24
Big Ten		-
Season	2, 2 times (la	ist: 11/25/24

Season	16 vs. Binghamton (11/4/24
Big Ten	11 vs. Purdue (12/5/24)
Career	16 vs. Binghamton (11/4/24

1 ACE BALDWIN JR.

Gr. • Guard • 6-1 • 190 lbs.

Baltimore, Md. • St. Frances Academy/VCU Graduate Certificate: Business Architecture

2024-25 AWARDS

- Naismith Trophy Men's College Player of the Year Watch List
- Bob Cousy Point Guard of the Year Top 20 Preseason Watch List
- · Preseason All-Big Ten
- · Sunshine Slam All-Tournament Team

CAREER STATS

				Field Go	als	3-Poi	nt	F-Thro	ws	Rebounds						Scoring				
SEASON	TEAM	GP-GS	MIN/AVG	FG-FGA	FG%	3FG-3FGA	3FG%	FT-FTA	FT%	OFF	DEF	TOT	AVG	PF-FO	Α	то	BLK	STL	PTS	AVG
2020-21	VCU	26-26	777/29.9	61-164	.372	13-50	.260	40-52	.769	23	61	84	3.2	53-0	114	63	1	55	175	6.7
2021-22	VCU	24-24	803/33.4	95-228	.417	31-75	.413	52-70	.743	15	70	85	3.5	59-2	132	78	5	61	273	11.4
2022-23	VCU	30-30	1046/34.9	125-297	.421	38-111	.342	93-117	.795	18	69	87	2.9	66-1	173	80	4	67	381	12.7
2023-24	PSU	33-31	1185/35.9	146-375	.389	48-146	.329	128-155	.826	19	69	88	2.7	64-0	199	87	11	88	468	14.2
2024-25	PSU	14-14	460/32.9	54-138	.391	18-57	.316	84-89	.944	7	33	40	2.9	35-0	119	53	0	32	210	15.0
TOTAL FO	R PSU	47-45	1645/35.0	200-513	.390	66-203	.325	212-244	.869	26	102	128	2.7	99-0	318	140	11	120	678	14.4
TOTA	AL .	127-125	4271/33.6	481-1202	.400	148-439	.337	397-483	.822	82	302	384	3.0	277-3	737	361	21	303	1507	11.9

2024-25 GAME-BY-GAME STATS

				Tota	al	3-Pointe	ers	Free t	hrows	ı	Rebo	unds	5							
Opponent	Date	GS	MIN	FG-FGA	PCT	3FG-3FGA	PCT	FT-FTA	PCT	OFF	DEF	тот	AVG	PF	Α	то	BLK	STL	PTS	AVG
Binghamton	11/04/2024	*	23:28	5-8	.625	4-5	.800	1-1	1.000	0	0	0	0.0	2	4	2	0	3	15	15.0
UMBC	11/08/2024	*	28:05	2-9	.222	0-3	.000	3-4	.750	0	4	4	2.0	1	8	4	0	2	7	11.0
Saint Francis	11/12/2024	*	34:02	5-14	.357	2-7	.286	4-4	1.000	0	2	2	2.0	3	6	6	0	3	16	12.7
vs Virginia Tech	11/15/2024	*	33:32	5-11	.455	0-3	.000	9-10	.900	0	2	2	2.0	3	10	3	0	3	19	14.3
Purdue Fort Wayne	11/20/2024	*	37:22	7-9	.778	4-5	.800	7-8	.875	4	3	7	3.0	3	11	5	0	2	25	16.4
vs Fordham	11/25/2024	*	28:46	2-8	.250	0-2	.000	8-8	1.000	0	4	4	3.2	4	7	4	0	1	12	15.7
vs Clemson	11/26/2024	*	38:28	6-14	.429	2-6	.333	6-7	.857	0	3	3	3.1	4	11	5	0	2	20	16.3
Buffalo	12/01/2024	*	34:20	2-7	.286	1-3	.333	0-0	.000	0	3	3	3.1	2	10	2	0	3	5	14.9
Purdue	12/05/2024	*	28:40	2-5	.400	1-3	.333	12-12	1.000	1	1	2	3.0	4	6	5	0	0	17	15.1
at Rutgers	12/10/2024	*	38:06	3-14	.214	1-4	.250	1-1	1.000	0	1	1	2.8	4	7	3	0	4	8	14.4
Coppin St.	12/14/2024	*	30:16	4-7	.571	1-4	.250	2-2	1.000	0	5	5	3.0	1	16	4	0	2	11	14.1
at Drexel	12/21/2024	*	28:18	5-12	.417	1-4	.250	4-4	1.000	1	1	2	2.9	3	6	2	0	1	15	14.2
Penn	12/29/2024	*	36:58	5-13	.385	1-4	.250	12-12	1.000	0	4	4	3.0	0	10	2	0	1	23	14.8
Northwestern	01/02/2025	*	40:00	1-7	.143	0-4	.000	15-16	.938	1	0	1	2.9	1	7	6	0	5	17	15.0
Totals		14	460:20	54-138	.391	18-57	.316	84-89	.944	7	33	40	2.9	35	119	53	0	32	210	15.0

2024-25 NOTES

- Reigning Big Ten Defensive Player of the Year and 2024-25 Naismith Trophy National Player of the Year Watch List member, Bob Cousy Point Guard of the Year Top 20 Preseason Watch List honoree, and Preseason All-Big Ten selection.
- Is the only active Division I player and one of just nine DI players since the 1947-48 season (77 years) to own 1,500+ career points (1,507), 700+ career assists (737) and 300+ career steals (303).
- Made career-high 15 free throws en route to 17 points, seven assists and five steals in win over Northwestern (1/20. Passed marks of 1,500 career points and 300 career steals against the Wildcats.
- Tallied fifth double-double of the season and sixth double-digit assist game of the year with team-best 23 points and 10 assists in win over Penn (12/29). Was a perfect 12-for-12 from the free throw line.
- Set Penn State single-game assists record with 16 dimes against Coppin State (12/14), to go along with 11 points, five rebounds and two steals.
- Had game-high 17 points behind a perfect 12-for-12 showing from the free throw line, six assists and two rebounds in win over #8 Purdue.
- Named to Sunshine Slam All-Tournament Team after averaging 16.0 points, 9.0 assists and 3.5 rebounds per game in two-game tournament, including a 20-point, 11-assist double-double vs. Clemson in championship game (11/26).
- Scored 25 points, including a personal 10-0 run that helped Penn State rally back from a double-digit
 deficit to defeat Purdue Fort Wayne (11/20), while adding season-high 11 assists and seven rebounds for
 second-straight double-double.
- Tallied first double-double of the season with 19 points, 10 assists, three steals and two rebounds in win over Virginia Tech (11/15).



SEASON/CAREER HIGHS

п	_	:	-	+	s
_	u	ı	п	L	5

 Season
 25 vs. PFW (11/20/24)

 Big Ten
 25 vs. Michigan (1/7/24)

 Career
 37 at Saint Louis (2/3/23)

Rebounds

 Season
 7 vs. PFW (11/20/24)

 Big Ten
 6 at Minnesota (3/2/24)

 Career
 9 vs. GMU (1/25/23)

Assists

 Season
 11, 2 times (last: 11/26/24)

 Big Ten
 13 at Purdue (1/13/24)

 Career
 13 at Purdue (1/13/24)

Steals

 Season
 5 vs. NWestern (1/2/25)

 Big Ten
 8 vs. NWestern (1/10/24)

 Career
 8 vs. NWestern (1/10/24)

Blocks

 Season
 —

 Big Ten
 3 vs. Indiana (3/14/24)

 Career
 3 vs. Indiana (3/14/24)

FG Made

 Season
 7 vs. PFW (11/20/24)

 Big Ten
 8, 2 times (last: 2/3/24)

 Career
 12 at Saint Louis (2/3/23)

FG Attempted

 Season 14. 3 times (last: 12/10/24)

 Big Ten 15. 2 times (last: 3/14/24)

 Career 21 vs. Dayton (2/7/23)

3FG Made

 Season
 4, 2 times (11/20/24)

 Big Ten
 4 vs. Wisconsin (1/16/24)

 Career
 5 vs. La Salle (12/31/22)

3FG Attempted

 Season
 7 vs. SFU (11/12/24)

 Big Ten
 7 vs. Indiana (3/14/24)

 Career
 8, 3 times (last: 12/16/23)

FT Made

 Season
 15 vs. NWestern (1/2/25)

 Big Ten
 15 vs. NWestern (1/2/25)

 Career
 15 vs. NWestern (1/2/25)

FT Attempted

 Season
 16 vs. NWestern (1/2/25)

 Big Ten
 16 vs. NWestern (1/2/25)

 Career
 16 vs. NWestern (1/2/25)

Minutes

 Season
 40 vs. NWestern (1/2/25)

 Big Ten
 40, 9 times (last: 1/2/25)

 Career
 43 vs. GA Tech (12/16/23)

2 D'MARCO DUNN

Sr. • Guard • 6-5 • 205 lbs.

Tucson, Ariz. • Westover (N.C.)/North Carolina

Major: Psychology

CAREER STATS


				Field G	oals	3-Poi	nt	F-Thr	ows		Rebo	ounds	;						Scoring	
SEASON	TEAM	GP-GS	MIN/AVG	FG-FGA	FG%	3FG-3FGA	3FG%	FT-FTA	FT%	OFF	DEF	TOT	AVG	PF-FO	Α	то	BLK	STL	PTS	AVG
2021-22	UNC	23-0	94/4.1	9-31	.290	3-15	.200	1-3	.333	1	6	7	0.3	8-0	7	6	0	1	22	1.0
2022-23	UNC	27-0	276/10.2	28-66	.424	12-37	.324	6-10	.600	7	13	20	0.7	31-0	6	6	6	7	74	2.7
2023-24	PSU	33-12	601/18.2	75-190	.395	30-82	.366	45-61	.738	14	47	61	1.8	54-1	21	26	5	19	225	6.8
2024-25	PSU	14-0	230/16.4	29-73	.397	12-34	.353	13-14	.929	4	19	23	1.6	27-0	8	15	2	12	83	5.9
TOTAL FO	R PSU	47-12	830/17.7	104-263	.395	42-116	.362	58-75	.773	18	66	84	1.8	81-1	29	41	7	31	308	6.6
TOTA	\L	97-12	1201/12.4	141-360	.392	57-168	.339	65-88	.739	26	85	111	1.1	120-1	42	53	13	39	404	4.2

2024-25 GAME-BY-GAME STATS

				Tota	al	3-Point	ers	Free th	irows	ı	Rebo	unds	5							
Opponent	Date	GS	MIN	FG-FGA	PCT	3FG-3FGA	PCT	FT-FTA	PCT	OFF	DEF	тот	AVG	PF	A	то	BLK	STL	PTS	AVG
Binghamton	11/04/2024		16:11	4-9	.444	2-5	.400	2-2	1.000	0	2	2	2.0	3	0	0	0	3	12	12.0
UMBC	11/08/2024		18:32	5-7	.714	2-3	.667	4-4	1.000	0	3	3	2.5	3	1	0	0	1	16	14.0
Saint Francis	11/12/2024		14:26	4-6	.667	1-2	.500	1-1	1.000	1	2	3	2.7	3	0	1	0	0	10	12.7
vs Virginia Tech	11/15/2024		12:31	1-4	.250	0-2	.000	2-2	1.000	1	3	4	3.0	1	1	2	0	0	4	10.5
Purdue Fort Wayne	11/20/2024		18:32	1-5	.200	1-3	.333	0-0	.000	0	1	1	2.6	1	2	3	0	1	3	9.0
vs Fordham	11/25/2024		16:00	0-4	.000	0-1	.000	0-0	.000	0	0	0	2.2	3	0	1	0	0	0	7.5
vs Clemson	11/26/2024		08:31	0-1	.000	0-1	.000	0-0	.000	0	0	0	1.9	0	1	2	0	1	0	6.4
Buffalo	12/01/2024		18:37	3-5	.600	1-2	.500	0-0	.000	0	3	3	2.0	3	1	1	0	3	7	6.5
Purdue	12/05/2024		19:02	1-3	.333	1-2	.500	3-4	.750	1	1	2	2.0	2	1	2	0	3	6	6.4
at Rutgers	12/10/2024		17:56	3-8	.375	1-2	.500	0-0	.000	0	1	1	1.9	1	1	1	0	0	7	6.5
Coppin St.	12/14/2024		21:24	4-8	.500	2-6	.333	0-0	.000	0	0	0	1.7	3	0	1	1	0	10	6.8
at Drexel	12/21/2024		11:35	0-4	.000	0-2	.000	0-0	.000	0	0	0	1.6	1	0	0	0	0	0	6.3
Penn	12/29/2024		11:45	0-3	.000	0-1	.000	0-0	.000	0	0	0	1.5	2	0	0	0	0	0	5.8
Northwestern	01/02/2025		24:45	3-6	.500	1-2	.500	1-1	1.000	1	3	4	1.6	1	0	1	1	0	8	5.9
Totals		0	229:47	29-73	.397	12-34	.353	13-14	.929	4	19	23	1.6	27	8	15	2	12	83	5.9

2024-25 NOTES

- Tallied eight points, four rebounds and a block in a season-high 24 minutes in win over Northwestern (1/2).
- Had 10 points and a block in win over Coppin State (12/14).
- Tallied six points, three steals and two rebounds in win over #8 Purdue (12/5).
- Was 5-for-7 from the field for 16 points, three rebounds, an assist and a steal in win over UMBC
- Had 12 points, three steals and two rebounds in season-opening win vs. Binghamton (11/4).
- Coming off a junior season in which he saw action in 33 games while making 12 starts. Tallied 10 double-digit scoring games and averaged 6.8 points and 1.8 rebounds per game while shooting 39.5 percent from the field, 36.6 percent from 3-point range and 73.8 percent from the free throw line during 2023-24 season.



SFASON	/CAREER	HIGHS
JENJUN	/UNIILLII	IIIUIIO

2	i	nt	c

Season	16 vs. UMBC (11/8/24
Big Ten	16 vs. Ohio St. (12/9/23
Career	17 vs. GA Tech (12/16/23

Rebounds

Season	4, 2 times (last: 1/2/25)
Big Ten	7 at Rutgers (1/31/24)
Career	7 at Rutgers (1/31/24)

Assists

Season	2 vs. PFW (11/20/24)
Big Ten	4 at Indiana (2/3/24)
Career	4 at Indiana (2/3/24)

Steals

Season	3, 3 times (last: 12/5/24)
Big Ten	3, 3 times (last: 12/5/24)
Career	3.5 times (last: 12/5/24)

Blocks

Season	1, 2 times (last: 1/2/24)
Big Ten	2 at NWestern (2/11/24)
Career	2 at NWestern (2/11/24)

FG Made

Season	5 vs. UMBC (11/8/24)
Big Ten	7 vs. Ohio St. (12/9/23)
Career	7 vs. Ohio St. (12/9/23)

FG Attempted

Season 9 vs. Binghamton (11/4/24) Big Ten 11, 2 times (last: 2/17/24) Career 12 vs. GA Tech (12/6/23)

3FG Made

Season 2, 3 times (last: 12/14/24) Big Ten 2, 6 times (last: 2/24/24) Career 3, 2 times (last: 12/16/23)

3FG Attempted

Season 6 vs. Coppin St. (12/14/24)
 Big Ten
 5, 2 times (last: 2/17/24)

 Career
 7 vs. GA Tech (12/16/23)

FT Made

Season	4 vs. UMBC (11/8/24)
Big Ten	5 vs. Indiana (2/24/24)
Career	7 vs. Rider (12/29/23)

FT Attempted

Season 4, 2 times (last: 12/5/24) Big Ten 5, 2 times (last: 2/24/24) 8 vs. Rider (12/29/23) Career

Minutes

Season	24 vs. NWestern (1/2/25
Big Ten	30 vs. Iowa (2/8/24
Career	30 vs. Iowa (2/8/24
00.00.	00 101 10110 (E) 0/ E

NICK KERN JR.

Sr. • Guard • 6-6 • 205 lbs. St. Louis. Mo. • Vashon/VCU

Major: Rehabilitation Human Services

CAREER STATS

				Field G	oals	3-Poir	3-Point		F-Throws		Rebo	unds	,		Scoring					
SEASON	TEAM	GP-GS	MIN/AVG	FG-FGA	FG%	3FG-3FGA	3FG%	FT-FTA	FT%	OFF	DEF	TOT	AVG	PF-FO	Α	то	BLK	STL	PTS	AVG
2021-22	VCU	31-0	314/10.1	24-62	.387	0-7	.000	13-16	.813	13	29	42	1.4	30-0	9	17	3	12	61	2.0
2022-23	VCU	35-19	617/17.6	80-129	.620	2-8	.250	23-38	.605	26	68	94	2.7	64-0	29	32	9	24	185	5.3
2023-24	PSU	32-23	796/24.9	105-192	.547	6-19	.316	61-91	.670	34	91	125	3.9	87-3	48	66	15	31	277	8.7
2024-25	PSU	14-0	330/23.6	63-95	.663	1-4	.250	36-46	.783	14	53	67	4.8	26-0	32	18	7	19	163	11.6
TOTAL FO	R PSU	46-23	1127/24.5	168-287	.585	7-23	.304	97-137	.708	48	144	192	4.2	113-3	80	84	22	50	440	9.6
TOTA	AL	112-42	2057/18.4	272-478	.569	9-38	.237	133-191	.696	87	241	328	2.9	207-3	118	133	34	86	686	6.1

2024-25 GAME-BY-GAME STATS

			Tot	Total 3-Pointers			Free tl	nrows		Rebo	und	5								
Opponent	Date	GS	MIN	FG-FGA	PCT	3FG-3FGA	PCT	FT-FTA	PCT	OFF	DEF	тот	AVG	PF	Α	то	BLK	STL	PTS	AVG
Binghamton	11/04/2024		22:27	0-1	.000	0-0	.000	8-8	1.000	3	2	5	5.0	0	4	0	2	4	8	8.0
UMBC	11/08/2024		19:00	4-4	1.000	0-0	.000	2-2	1.000	0	0	0	2.5	0	0	1	1	1	10	9.0
Saint Francis	11/12/2024		21:18	2-4	.500	0-1	.000	0-0	.000	0	1	1	2.0	1	4	2	1	3	4	7.3
vs Virginia Tech	11/15/2024		26:53	6-7	.857	0-0	.000	4-6	.667	0	1	1	1.8	2	2	3	1	1	16	9.5
Purdue Fort Wayne	11/20/2024		24:04	5-6	.833	1-1	1.000	2-2	1.000	1	5	6	2.6	3	4	1	1	2	13	10.2
vs Fordham	11/25/2024		27:25	9-12	.750	0-1	.000	2-5	.400	4	9	13	4.3	2	1	0	0	2	20	11.8
vs Clemson	11/26/2024		29:28	4-8	.500	0-0	.000	3-3	1.000	2	4	6	4.6	3	2	1	0	1	11	11.7
Buffalo	12/01/2024		16:54	5-10	.500	0-1	.000	2-2	1.000	1	3	4	4.5	1	3	3	0	0	12	11.8
Purdue	12/05/2024		28:04	4-6	.667	0-0	.000	4-5	.800	1	7	8	4.9	1	3	1	0	3	12	11.8
at Rutgers	12/10/2024		22:17	5-8	.625	0-0	.000	0-0	.000	0	7	7	5.1	4	1	1	1	0	10	11.6
Coppin St.	12/14/2024		17:18	4-4	1.000	0-0	.000	4-6	.667	1	5	6	5.2	0	2	1	0	1	12	11.6
at Drexel	12/21/2024		24:21	6-10	.600	0-0	.000	1-1	1.000	1	2	3	5.0	4	2	2	0	0	13	11.8
Penn	12/29/2024		27:54	6-11	.545	0-0	.000	1-2	.500	0	3	3	4.8	1	2	0	0	0	13	11.8
Northwestern	01/02/2025		23:05	3-4	.750	0-0	.000	3-4	.750	0	4	4	4.8	4	2	2	0	1	9	11.6
Totals		0	330:28	63-95	.663	1-4	.250	36-46	.783	14	53	67	4.8	26	32	18	7	19	163	11.6

2024-25 NOTES

- Finished with 13 points and three rebounds in win over Penn (12/29).
- Tallied ninth-straight double-digit scoring game with 13 points, three rebounds and two assists in road win at Drexel (12/21).
- Had eighth-straight double-digit scoring game with 12 points, six rebounds and two assists against Coppin State (12/14).
- Tallied 12 points, a game-high eight rebounds and three steals in win over #8 Purdue (12/5).
- Notched first career double-double with game-high 20 points and career-best 13 rebounds in Sunshine Slam win over Fordham (11/25).
- Had 13 points, six rebounds, four assists, two steals and a block in win over Purdue Fort Wayne. Windmill dunk in second half landed on Sportscenter's Top 10 plays.
- Shot 6-for-7 from the field for 16 points, two assists, a rebound and a steal in win over Virginia
- Was a perfect 4-for-4 from the floor for 10 points in win over UMBC (11/8).
- Tallied eight points, five rebounds, four assists and four steals in season-opening win vs. Binghamton (11/4).
- Coming off a junior season in which he was named honorable mention All-Big Ten. Saw action in 32 games while making 23 starts. Averaged 8.7 points and 3.9 rebounds per game while shooting 54.7 percent from the field. Averaged 10.3 points and 4.0 rebounds per game in conference play. Eleven of his 12 double-digit scoring games came in Big Ten play.



SEASON/CAREER HIGHS

Season 20 vs. Fordham (11/25/24) Big Ten 22 vs. Illinois (2/21/24) 22 vs. Illinois (2/21/24)

Rebounds

Season 13 vs. Fordham (11/25/24) Big Ten 8, 3 times (last: 12/5/24) Career 13 vs. Fordham (11/25/24)

Assists

Season 4, 3 times (last: 11/20/24) Big Ten 4, 2 times (last: 2/8/24) Career 4, 6 times (last: 11/20/24)

Season 4 vs. Binghamton (11/4/24) Big Ten 4 vs. Minnesota (1/27/24) Career 4, 2 times (last: 11/4/24)

Blocks

Season 2 vs. Binghamton (11/4/24) Big Ten 2 at Maryland (12/6/23) Career 3 vs. Del. St. (11/6/23)

FG Made

Season 9 vs. Fordham (11/25/24) Big Ten 10 vs. Illinois (2/21/24) 10 vs. Illinois (2/21/24)

FG Attempted

Season 12 vs. Fordham (11/25/24) 17 vs. Illinois (2/21/24) Career 17 vs. Illinois (2/21/24)

3FG Made

1 vs. PFW (11/20/24) Season Big Ten 2, 2 times (last: 3/14/24) Career 2, 2 times (last: 3/14/24)

3FG Attempted

Season 1, 4 times (last: 12/1/24) Big Ten 2, 4 times (last: 3/14/24) Career 2, 4 times (last: 3/14/24)

FT Made

Season 8 vs. Binghamton (11/4/24) Big Ten 7, 2 times (last: 2/24/24) Career 8 vs. Binghamton (11/4/24)

FT Attempted

Season 8 vs. Binghamton (11/4/24) Big Ten 9, 2 times (last: 2/24/24) Career 9, 2 times (last: 2/24/24)

Minutes

Season 29 vs. Clemson (11/26/24) 33 vs. Indiana (2/24/24) Bia Ten Career 33 vs. Indiana (2/24/24)

4 FREDDIE DILIONE V

R-So. • Guard • 6-5 • 195 lbs.

Fayetteville, N.C. • Word of God Christian Academy/Tennessee

Major: Telecommunications

CAREER STATS

	•																			
		Field G	ioals	3-Poir	3-Point		F-Throws			unds	5		Scoring							
SEASON	TEAM	GP-GS	MIN/AVG	FG-FGA	FG%	3FG-3FGA	3FG%	FT-FTA	FT%	OFF	DEF	тот	AVG	PF-FO	Α	то	BLK	STL	PTS	AVG
2023-24	UT	18-0	93/5.2	12-23	.522	2-7	.286	4-5	.800	1	9	10	0.6	9-0	14	14	1	6	30	1.7
2024-25	PSU	14-14	313/22.4	56-122	.459	12-43	.279	15-23	.652	14	28	42	3.0	23-0	28	21	4	18	139	9.9
TOTAL FO	R PSU	14-14	313/22.4	56-122	.459	12-43	.279	15-23	.652	14	28	42	3.0	23-0	28	21	4	18	139	9.9
TOT	٩L	32-14	407/12.7	68-145	.469	14-50	.280	19-28	.679	15	37	52	1.6	32-0	42	35	5	24	169	5.3

2024-25 GAME-BY-GAME STATS

				Tota	ıl	3-Point	ers	Free th	nrows	Rebounds										
Opponent	Date	GS	MIN	FG-FGA	PCT	3FG-3FGA	PCT	FT-FTA	PCT	OFF	DEF	тот	AVG	PF	Α	то	BLK	STL	PTS	AVG
Binghamton	11/04/2024	*	22:31	3-7	.429	0-3	.000	4-6	.667	0	3	3	3.0	1	1	1	0	2	10	10.0
UMBC	11/08/2024	*	19:22	2-5	.400	0-1	.000	2-3	.667	1	4	5	4.0	1	1	1	0	0	6	8.0
Saint Francis	11/12/2024	*	12:26	2-7	.286	0-2	.000	0-1	.000	2	1	3	3.7	1	2	0	0	2	4	6.7
vs Virginia Tech	11/15/2024	*	26:33	3-7	.429	2-4	.500	3-4	.750	2	3	5	4.0	1	2	0	0	4	11	7.8
Purdue Fort Wayne	11/20/2024	*	19:51	3-8	.375	0-4	.000	5-5	1.000	0	0	0	3.2	3	0	1	0	0	11	8.4
vs Fordham	11/25/2024	*	22:27	3-6	.500	0-1	.000	0-2	.000	2	2	4	3.3	1	1	4	0	0	6	8.0
vs Clemson	11/26/2024	*	27:53	4-11	.364	1-4	.250	0-0	.000	2	4	6	3.7	3	0	4	2	1	9	8.1
Buffalo	12/01/2024	*	20:30	6-13	.462	4-9	.444	0-0	.000	0	0	0	3.3	2	4	0	0	0	16	9.1
Purdue	12/05/2024	*	25:41	6-11	.545	2-3	.667	0-0	.000	2	1	3	3.2	2	3	2	0	2	14	9.7
at Rutgers	12/10/2024	*	32:20	6-12	.500	1-3	.333	1-1	1.000	0	1	1	3.0	2	3	0	0	1	14	10.1
Coppin St.	12/14/2024	*	18:36	4-8	.500	1-4	.250	0-0	.000	0	3	3	3.0	0	7	0	1	2	9	10.0
at Drexel	12/21/2024	*	20:38	4-11	.364	0-1	.000	0-0	.000	2	0	2	2.9	2	2	2	0	0	8	9.8
Penn	12/29/2024	*	18:23	5-7	.714	1-2	.500	0-1	.000	1	4	5	3.1	1	0	3	0	2	11	9.9
Northwestern	01/02/2025	*	26:18	5-9	.556	0-2	.000	0-0	.000	0	2	2	3.0	3	2	3	1	2	10	9.9
Totals		14	313:30	56-122	.459	12-43	.279	15-23	.652	14	28	42	3.0	23	28	21	4	18	139	9.9

2024-25 NOTES

- Had 10 points, two rebounds, two assists and two steals in win over Northwestern (1/2).
- Finished with 11 points, five rebounds and two steals in win over Penn (12/29).
- Dished career-best seven assists to go along with nine points, three rebounds, two steals and a block vs. Coppin State (12/14).
- Tallied third-straight double-digit game with 14 points, three assists and a steal at Rutgers
- Had 14 points, three rebounds, three assists and two steals in win over #8 Purdue (12/5).
- Scored career-best 16 points behind four made 3-pointers and dished career-high four assists in win over Buffalo (12/1).
- Tallied nine points, a career-best six rebounds and career-high two blocks in Sunshine Slam game vs. Clemson.
- Had second-straight double-digit scoring effort with 11 points against Purdue Fort Wayne (11/20).
- Finished with career-high 11 points, five rebounds, two assists and a career-high four steals in win over Virginia Tech (11/15).
- Had six points and career-best five rebounds in win over UMBC (11/8).
- Scored 10 points and added three rebounds, two steals and an assist in Penn State debut vs. Binghamton (11/4).
- Enters first season at Penn State after a redshirt freshman and redshirt season at Tennessee. Saw action in 18 games in 2023-24 on a Tennessee team that advanced to the Elite Eight, including playing in three of the Vols' four NCAA Tournament games. Totaled 30 points, 14 assists, 10 rebounds and six steals during redshirt freshman campaign with the Vols.



SEASON/CAREER HIGHS

Points

Season 16 vs. Buffalo (12/1/24) Big Ten 14, 2 times (last: 12/10/24) Career 16 vs. Buffalo (12/1/24)

Rehounds

Season 6 vs. Clemson (11/26/24) 3 vs. Purdue (12/5/24) Big Ten Career 6 vs. Clemson (11/26/24)

Assists

Season 7 vs. Coppin St. (12/14/24) Big Ten 3, 2 times (last: 12/10/24) Career 7 vs. Coppin St. (12/14/24)

Steals

Season 4 vs. Va Tech (11/15/24) Big Ten 2, 2 times (last: 1/2/25) 4 vs. Va Tech (11/15/24) Career

Blocks

Season 2 vs. Clemson (11/26/24) Big Ten 1 vs. NWestern (1/2/25) Career 2 vs. Clemson (11/26/24)

FG Made

Season 6, 3 times (last: 12/10/24) Big Ten 6, 2 times (last: 12/10/24) Career 6, 3 times (last: 12/10/24)

FG Attempted

Season 13 vs. Buffalo (12/1/24) Big Ten 12 at Rutgers (12/10/24) 13 vs. Buffalo (12/1/24) Career

3FG Made

Season 4 vs. Buffalo (12/1/24) Big Ten 2 vs. Purdue (12/5/24) Career 4 vs. Buffalo (12/1/24)

3FG Attempted

Season 9 vs. Buffalo (12/1/24) Big Ten 3, 2 times (last: 12/10/24) Career 9 vs. Buffalo (12/1/24)

5 vs. PFW (11/20/24) Season Big Ten 1 at Rutgers (12/10/24) 5 vs. PFW (11/20/24) Career

FT Attempted

Season 6 vs. Binghamton (11/4/24) Big Ten 1 at Rutgers (12/10/24) Career 6 vs. Binghamton (11/4/24)

Minutes

Season 32 at Rutgers (12/10/24) Big Ten 32 at Rutgers (12/10/24) 32 at Rutgers (12/10/24) Career

PUFF JOHNSON

Sr.+ • Guard/Forward • 6-8 • 210 lbs.

Moon Township, Pa. • Hillcrest Prep (Ariz.)/North Carolina

Major: African American Studies

CAREER STATS

					oals	3-Point		F-Throws		Rebounds								Scoring		
SEASON	TEAM	GP-GS	MIN/AVG	FG-FGA	FG%	3FG-3FGA	3FG%	FT-FTA	FT%	OFF	DEF	TOT	AVG	PF-FO	Α	то	BLK	STL	PTS	AVG
2020-21	UNC	14-0	59/4.2	6-14	.429	1-9	.111	2-2	1.000	1	6	7	0.5	5-0	1	2	1	1	15	1.1
2021-22	UNC	24-0	251/10.4	28-61	.459	6-26	.231	13-18	.722	18	29	47	2.0	26-0	11	3	4	7	75	3.1
2022-23	UNC	27-2	432/16.0	36-93	.387	13-46	.283	25-38	.658	29	43	72	2.7	55-0	10	9	1	16	110	4.1
2023-24	PSU	29-12	571/19.7	68-161	.422	25-75	.333	51-65	.785	28	62	90	3.1	65-1	5	4	5	20	212	7.3
2024-25	PSU	14-14	328/23.4	53-98	.541	11-37	.297	32-40	.800	26	39	65	4.6	28-0	9	8	4	19	149	10.6
TOTAL FO	R PSU	43-26	899/20.9	121-259	.467	36-112	.321	83-105	.790	54	101	155	3.6	93-1	14	12	9	39	361	8.4
TOTA	\L	108-28	1641/15.2	191-427	.447	56-193	.290	123-163	.755	102	179	281	2.6	179-1	36	26	15	63	561	5.2

2024-25 GAME-BY-GAME STATS

				Tota	al	3-Point	ers	Free throws		ı	Rebo	unds	5							
Opponent	Date	GS	MIN	FG-FGA	PCT	3FG-3FGA	PCT	FT-FTA	PCT	OFF	DEF	тот	AVG	PF	A	то	BLK	STL	PTS	AVG
Binghamton	11/04/2024	*	23:09	2-5	.400	1-2	.500	0-0	.000	1	3	4	4.0	1	1	1	2	0	5	5.0
UMBC	11/08/2024	*	22:51	3-7	.429	1-3	.333	2-2	1.000	4	4	8	6.0	2	2	0	0	2	9	7.0
Saint Francis	11/12/2024	*	26:22	7-8	.875	3-4	.750	3-5	.600	1	2	3	5.0	2	0	2	0	4	20	11.3
vs Virginia Tech	11/15/2024	*	17:02	4-8	.500	1-2	.500	0-0	.000	1	1	2	4.3	4	0	0	1	2	9	10.8
Purdue Fort Wayne	11/20/2024	*	26:18	4-8	.500	0-2	.000	3-4	.750	1	3	4	4.2	1	3	0	1	0	11	10.8
vs Fordham	11/25/2024	*	21:10	5-8	.625	2-3	.667	3-4	.750	0	1	1	3.7	2	0	0	0	1	15	11.5
vs Clemson	11/26/2024	*	14:13	2-6	.333	0-2	.000	0-0	.000	1	1	2	3.4	4	0	0	0	0	4	10.4
Buffalo	12/01/2024	*	22:23	4-5	.800	0-1	.000	1-2	.500	2	6	8	4.0	1	0	1	0	1	9	10.3
Purdue	12/05/2024	*	26:18	4-9	.444	1-5	.200	4-4	1.000	1	4	5	4.1	3	0	1	0	4	13	10.6
at Rutgers	12/10/2024	*	25:45	3-7	.429	0-4	.000	3-4	.750	0	4	4	4.1	2	0	1	0	1	9	10.4
Coppin St.	12/14/2024	*	17:35	5-7	.714	0-1	.000	2-2	1.000	3	5	8	4.5	1	0	0	0	1	12	10.5
at Drexel	12/21/2024	*	34:52	4-9	.444	1-3	.333	2-2	1.000	6	4	10	4.9	0	0	1	0	1	11	10.6
Penn	12/29/2024	*	29:28	4-8	.500	1-4	.250	2-3	.667	3	0	3	4.8	1	3	0	0	1	11	10.6
Northwestern	01/02/2025	*	20:49	2-3	.667	0-1	.000	7-8	.875	2	1	3	4.6	4	0	1	0	1	11	10.6
Totals		14	328:15	53-98	.541	11-37	.297	32-40	.800	26	39	65	4.6	28	9	8	4	19	149	10.6

2024-25 NOTES

- Had fourth-straight double-figure scoring effort with 11 points and three rebounds in win over Northwestern (1/2).
- Notched third-straight double-digit scoring game with 11 points in win over Penn (12/29).
- Had first career double-double with 11 points and a career-high 10 rebounds in road win at
- Tallied 12 points on 5-of-7 shooting, eight rebounds and one steal in win over Coppin St. (12/14).
- Finished with 13 points, five rebounds and four steals in win over #8 Purdue (12/5).
- Tallied 15 points behind 5-of-8 shooting in Sunshine Slam opening win over Fordham (11/25).
- Had 11 points, four rebounds and three assists in win over Purdue Fort Wayne (11/20).
- Scored career-high 20 points behind a 7-for-8 showing from the field and 3-for-4 effort from beyond the arc while adding career high-tying four steals and three rebounds in win over St. Francis (11/12).
- Had nine points, career high-tying eight rebounds, two assists and two steals in win over UMBC (11/8).
- Tallied five points, four rebounds and two blocks in season-opening win vs. Binghamton (11/4/24).
- Returns for fifth season of eligibility in 2024-25. Coming off a senior season in which he averaged a career-best 7.3 points and 3.1 rebounds per game. Averaged 13.8 points and 4.5 rebounds per game while shooting 47.1 percent from the field over the last four games of the season. Tallied seven double-digit scoring games in 29 appearances and 12 starts.



SEASON/CAREER HIGHS

п	_	:	-	+	s
_	u	ı	п	L	5

20 vs. SEU (11/12/24) Season Big Ten 19 at Minnesota (3/2/24) 20 vs. SFU (11/12/24) Career

Rebounds

Season 10 at Drexel (12/21/24) Big Ten 8 vs. Indiana (3/14/24) 10 at Drexel (12/21/24) Career

Assists

Season 3, 2 times (last: 12/29/24) Big Ten 1, 4 times (last: 3/10/24) Career 3, 2 times (last: 12/29/24)

Steals

Season 4, 2 times (last: 12/5/24) 4 vs. Purdue (12/5/24) Big Ten Career 4, 3 times (last: 12/5/24)

Season 2 vs. Binghamton (11/4/24) Big Ten 1, 3 times (last: 3/13/24) Career 2 vs. Binghamton (11/4/24)

FG Made

Season 7 vs. SFU (11/12/24) 7 at Minnesota (3/2/24) Bia Ten Career 7, 2 times (last: 11/12/24)

FG Attempted

Season 9, 2 times (last: 12/21/24) Big Ten 11 vs. Indiana (3/14/24) Career 12, 2 times (last: 12/16/23)

3FG Made

3 vs. SFU (11/12/24) Season Big Ten 4 at Minnesota (3/2/24) 4 at Minnesota (3/2/24) Career

3FG Attempted

Season 5 vs. Purdue (12/5/24) 6 vs. Indiana (3/14/24) Big Ten 12 vs. GA Tech (12/16/23) Career

FT Made

7 vs. NWestern (1/2/25) Season Big Ten 7, 2 times (last: 1/2/25) Career 7, 2 times (last: 1/2/25)

FT Attempted

8 vs. NWestern (1/2/25) Season Big Ten 8 vs. NWestern (1/2/25) Career 8 vs. NWestern (1/2/25)

Minutes

Season 34 at Drexel (12/21/24) Big Ten 33 at Minnesota (3/2/24) Career 48 vs. Alabama (11/27/22)

DOMINICK STEWART

Fr. • Guard • 6-5 • 195 lbs.

Ocean Springs, Miss. • Southern California Academy

Maior: Pre-Business

CAREER STATS

				Field G	ioals	3-Poi	nt	F-Throws		Rebounds					Scoring					
SEASON	TEAM	GP-GS	MIN/AVG	FG-FGA	FG%	3FG-3FGA	3FG%	FT-FTA	FT%	OFF [DEF	тот	AVG	PF-FO	Α	то	BLK	STL	PTS	AVG
2024-25	PSU	11-0	87/7.9	14-29	.483	6-15	.400	2-6	.333	6	12	18	1.6	7-0	8	11	1	9	36	3.3
TOT	ΔL	11-0	87/7.9	14-29	.483	6-15	.400	2-6	.333	6	12	18	1.6	7-0	8	11	1	9	36	3.3

2024-25 GAME-BY-GAME STATS

				Total		3-Pointers I		Free th	rows		Rebo	unds	5							
Opponent	Date	GS	MIN	FG-FGA	PCT	3FG-3FGA	PCT	FT-FTA	PCT	OFF	DEF	тот	AVG	PF	A	то	BLK	STL	PTS	AVG
Binghamton	11/04/2024		09:23	4-5	.800	2-2	1.000	0-0	.000	2	1	3	3.0	3	0	0	0	0	10	10.0
UMBC	11/08/2024		11:38	3-6	.500	1-2	.500	0-2	.000	0	3	3	3.0	1	3	2	0	3	7	8.5
Saint Francis	11/12/2024		13:42	3-4	.750	1-1	1.000	1-2	.500	3	3	6	4.0	0	1	3	0	2	8	8.3
vs Virginia Tech	11/15/2024		02:34	0-1	.000	0-1	.000	0-0	.000	0	0	0	3.0	0	0	0	0	1	0	6.3
Purdue Fort Wayne	11/20/2024		01:51	0-1	.000	0-0	.000	0-0	.000	0	1	1	2.6	0	0	1	0	0	0	5.0
vs Fordham	11/25/2024		04:27	0-0	.000	0-0	.000	1-2	.500	0	1	1	2.3	0	0	0	0	0	1	4.3
vs Clemson	11/26/2024		01:33	0-0	.000	0-0	.000	0-0	.000	0	0	0	2.0	1	0	1	0	0	0	3.7
Buffalo	12/01/2024		09:53	0-0	.000	0-0	.000	0-0	.000	0	0	0	1.8	0	0	0	0	0	0	3.3
Purdue	12/05/2024		04:26	0-1	.000	0-0	.000	0-0	.000	0	1	1	1.7	1	0	1	0	0	0	2.9
Coppin St.	12/14/2024		19:39	4-9	.444	2-7	.286	0-0	.000	1	1	2	1.7	0	2	1	1	1	10	3.6
Penn	12/29/2024		07:41	0-2	.000	0-2	.000	0-0	.000	0	1	1	1.6	1	2	2	0	2	0	3.3
Totals		0	86:47	14-29	.483	6-15	.400	2-6	.333	6	12	18	1.6	7	8	11	1	9	36	3.3

2024-25 NOTES

- Had second double-digit scoring game of collegiate career with 10 points, two rebounds, a block and a steal vs. Coppin State (12/14).
- Was 3-for-4 from the floor for eight points, six rebounds and two steals vs. St. Francis (11/12).
- Had seven points, three rebounds, three assists and three steals in 11 minutes in win over UMBC (11/8).
- Scored 10 points on 4-of-5 shooting and added three rebounds in collegiate debut vs. Binghamton (11/4).
- Touted as a three-star quard out of highly-ranked Southern California Academy, Ranked as the No. 33 combo guard in the 2024 class and No. 23 player in the state of California per 247 Sports. Finished high school career with 3,336 points, 1,152 rebounds, 768 assists and 192 steals. Was named team co-MVP during senior season. Had the highest 3-point shooting percentage in Overtime Elite during 2024 season, in addition to ranking top 10 in scoring during the 2024 slate. Named MVP of ESPN Top 100 Showcase, Kevin Durant Elite Skills Showcase and Capitol Hoops MLK "The Dream" Classic. Earned All-Breakout team honors at Peach Jam in 2023. Averaged 13 points per game in prep league during junior season. Played for Team Durant EYBL on the Nike AAU circuit.



OF BOOK	/OFBEED	IIIAIIA
SEASON	/I:AKFFK	HIIIHS

Points	
Season	10, 2 times (12/14/24)
Big Ten	
Career	10, 2 times (12/14/24)

Rebounds Season 6 vs. SFU (11/12/24) 1 vs. Purdue (12/5/24) Big Ten 6 vs. SFU (11/12/24)

Assists	
Season	3 vs. UMBC (11/8/24)
Big Ten	
Career	3 vs. UMBC (11/8/24)

Steals		
Season	3 vs.	UMBC (11/8/24)
Big Ten		
Career	3 vs.	UMBC (11/8/24)

Blocks	
Season	1 vs. Coppin St. (12/14/24)
Big Ten	
Career	1 vs. Coppin St. (12/14/24)

FG Made Season 4, 2 times (last: 12/14/24) Big Ten Career 4, 2 times (last: 12/14/24)

FG Attempted Season 9 vs. Coppin St. (12/14/24)

Big Ten 1 vs. Purdue (12/5/24) Career 9 vs. Coppin St. (12/14/24)

Season 2, 2 times (last: 12/14/24) Big Ten

Career 2, 2 times (last: 12/14/24) 3FG Attempted

Season	7 vs.	Coppin	St.	(12/14/24)
Big Ten				-
	7 1/0	Connin	C+	(10/1/1/0/1

FT Made Season 1, 2 times (last: 11/25/24)

Big Ten	
Career	1, 2 times (last: 11/25/24)

FT Attempted

3FG Made

5	Geason	2, 3 times (last:	11/25/24)
E	Big Ten		
	Career	2, 3 times (last:	: 11/25/24)

Minutes

Season 19 vs. Coppin St. (12/14/24) Big Ten 4 vs. Purdue (12/5/24) Career 19 vs. Coppin St. (12/14/24)

MILES GOODMAN

Fr. • Forward • 6-11 • 225 lbs.

Seattle. Wash. • Southern California Academy Major: Recreation, Parks & Tourism Management

CAREER STATS

				Field G	ioals	3-Poir	nt	F-Thr	ows	R	ebo	unds	5						Scor	ing
SEASON	TEAM	GP-GS	MIN/AVG	FG-FGA	FG%	3FG-3FGA	3FG%	FT-FTA	FT%	OFF [)EF	тот	AVG	PF-FO	Α	то	BLK	STL	PTS A	١VG
2024-25	PSU	1-0	9/9.4	0-0	.000	0-0	.000	0-2	.000	0	1	1	1.0	0-0	0	1	0	0	0	0.0
TOT	AL	1-0	9/9.4	0-0	.000	0-0	.000	0-2	.000	0	1	1	1.0	0-0	0	1	0	0	0	0.0

2024-25 GAME-BY-GAME STATS

				Tota	al	3-Point	ers	Free th	rows	Rel	ooun	ds						
Opponent	Date	GS	MIN	FG-FGA	PCT	3FG-3FGA	PCT	FT-FTA	PCT	OFF DE	F TO	T AVG	PF A	TO	BLK	STL I	PTS A	VG
Northwestern	01/02/2025		09:23	0-0	.000	0-0	.000	0-2	.000	0	1	1 1.0	0 0	1	0	0	0 (0.0
Totals		0	09:23	0-0	.000	0-0	.000	0-2	.000	0	1	1 1.0	0 0	1	0	0	0 0	0.0

- Returned from injury to make collegiate debut in win over Northwestern (1/2), grabbing a rebound in nine minutes of action.
- Four-star forward that was a top-100 recruit nationally and second-highest ranked recruit in program history behind Tony Carr per 247 Sports. Ranked as the No. 76 recruit nationally per Rivals and the No. 84 recruit in the country per 247 Sports. Ranked as the No. 14 center in the class and No. 12 player in the state of California per 247 Sports. Played for highly-ranked Southern California Academy, 2023 Pangos All-American Camp participant. Averaged 12 points, 10 rebounds, 3 assists, 3 blocks and 2 steals per game throughout first three years of his high school and AAU careers. Named team MVP of his 16u and 17u Nike EYBL teams.



	/
SEASON/CAREER HIG	24
-	110
Points	
Season	
Big Ten	
Career	
Rebounds	
Season 1 vs. NWestern (1	/2/251
Big Ten 1 vs. NWestern (1	
Career 1 vs. NWestern (1	/2/25)
- 1 vs. 14465c6111(1	/ [[]
Assists	
Season	
Big Ten	
Career	
Steals	
Season	
Big Ten	
Career	
Blocks	
Season	
Big Ten	
Career	
FG Made	
Season	-
Big Ten	
Career	
FG Attempted	
Season	
Big Ten	
Career	
3FG Made	
Season	_
Big Ten	
Career	
3FG Attempted	
Season	
Big Ten	
Career	
FT Made	
Season	_
Big Ten	
Career	
FT Attempted	10.15.
Season 2 vs. NWestern (1	
Big Ten 2 vs. NWestern (1	
Career 2 vs. NWestern (1	<u>/2/25)</u>
Minutes	
Season 9 vs. NWestern (1	/2/251
Big Ten 9 vs. NWestern (1	/2/25)
Career 9 vs. NWestern (1	
Suicei S va. IVVeatelli (1	, L, LU]

10 JOE SEDORA

Fr. • Forward • 6-5 • 215 lbs. York, Pa. • Red Lion Area Senior High School **Major: Pre-Business**

CAREER STATS

				Field G	ioals	3-Poir	nt	F-Th	ows	I	Rebo	und	5						Scoring
SEASON	TEAM	GP-GS	MIN/AVG	FG-FGA	FG%	3FG-3FGA	3FG%	FT-FTA	FT%	OFF	DEF	тот	AVG	PF-FO	Α	то	BLK	STL	PTS AVG
2024-25	PSU	6-0	11/1.8	1-2	.500	0-1	.000	2-2	1.000	1	3	4	0.7	1-0	0	0	0	0	4 0.7
TOTAL		6-0	11/1.8	1-2	.500	0-1	.000	2-2	1.000	1	3	4	0.7	1-0	0	0	0	0	4 0.7

2024-25 GAME-BY-GAME STATS

	· •			Tot	al	3-Point	ers	Free t	hrows	ı	Rebo	unds	5							
Opponent	Date	GS	MIN	FG-FGA	PCT	3FG-3FGA	PCT	FT-FTA	PCT	OFF	DEF	тот	AVG	PF	Α.	тο	BLK	STL	PTS	AVG
Binghamton	11/04/2024		02:15	0-1	.000	0-1	.000	0-0	.000	0	0	0	0.0	1	0	0	0	0	0	0.0
UMBC	11/08/2024		02:50	1-1	1.000	0-0	.000	0-0	.000	1	1	2	1.0	0	0	0	0	0	2	1.0
vs Virginia Tech	11/15/2024		00:39	0-0	.000	0-0	.000	0-0	.000	0	0	0	0.7	0	0	0	0	0	0	0.7
Buffalo	12/01/2024		00:30	0-0	.000	0-0	.000	0-0	.000	0	1	1	0.8	0	0	0	0	0	0	0.5
Coppin St.	12/14/2024		02:54	0-0	.000	0-0	.000	0-0	.000	0	1	1	0.8	0	0	0	0	0	0	0.4
Penn	12/29/2024		01:54	0-0	.000	0-0	.000	2-2	1.000	0	0	0	0.7	0	0	0	0	0	2	0.7
Totals		0	11:02	1-2	.500	0-1	.000	2-2	1.000	1	3	4	0.7	1	0	0	0	0	4	0.7

- Scored two points from the free throw line in win over Penn (12/29).
- Pulled down a rebound vs. Buffalo (12/1).
- Scored first career points and added two rebounds in win over UMBC (11/8).
- Made collegiate debut in season-opening win over Binghamton (11/4).
- Comes to Penn State as a freshman walk-on following high school career as a two-time team captain at Red Lion Area Senior High School. Was a two-time All-Division honoree that tallied 1,013 points, 456 rebounds, 241 assists, 79 steals and 48 blocks in 69 career high school games. Lettered in basketball, volleyball and golf in high school and was a distinguished honor roll student.



	SON/CAREER HIGHS
Points	
Season	2, 2 times (last: 12/29/24)
Big Ten	<u></u>
Career	2, 2 times (last: 12/29/24)
Reboun	
Season 	2 vs. UMBC (11/8/24)
Big Ten	
Career	2 vs. UMBC (11/8/24)
Assists	
Season	
Big Ten	<u></u>
Career	
Steals	
<u>Season</u>	
Big Ten	
Career	
Blocks	
Season_	
Big Ten	
<u>Career</u>	
FG Mad	
	1 vs. UMBC (11/8/24)
Big Ten	
Career	1 vs. UMBC (11/8/24)
FG Atte	
Season	1 vs. UMBC (11/8/24)
Big Ten	
Career	1 vs. UMBC (11/8/24)
3FG Ma	
<u>Season</u>	
Big Ten	
Career	
	empted
	1 vs. Binghamton (11/4/24)
	 1 vs. Binghamton (11/4/24)
FT Made	
	2 vs. Penn (12/29/24)
Ria Ton	L vo. 1 61111 (1E/EJ/E4)
Big Ten	2 vs. Penn (12/29/24)
FT Atter	
	2 vs. Penn (12/29/24)
Big Ten	
	2 vs. Penn (12/29/24)
Minutes	
	2 vs. Coppin St. (12/14/24)
Big Ten	
Career	2 vs. Coppin St. (12/14/24)

11 ELI RICE

So. • Guard • 6-8 • 220 lbs.

Gallatin, Tenn. • IMG Academy/Nebraska Major: Labor and Human Resources

CAREER STATS

				Field G	ioals	3-Poi	nt	F-Thr	ows	I	Rebo	und	5						Sco	ring
SEASON	TEAM	GP-GS	MIN/AVG	FG-FGA	FG%	3FG-3FGA	3FG%	FT-FTA	FT%	OFF	DEF	тот	AVG	PF-FO	A	то	BLK	STL	PTS	AVG
2023-24	Nebr	17-0	171/10.0	19-46	.413	10-27	.370	23-32	.719	4	23	27	1.6	14-0	6	4	4	3	71	4.2
2024-25	PSU	1-0	7/7.0	0-2	.000	0-2	.000	0-0	.000	0	2	2	2.0	0-0	0	0	0	0	0	0.0
TOTAL FO	R PSU	1-0	7/7.0	0-2	.000	0-2	.000	0-0	.000	0	2	2	2.0	0-0	0	0	0	0	0	0.0
TOTA	۱L	18-0	178/9.9	19-48	.396	10-29	.345	23-32	.719	4	25	29	1.6	14-0	6	4	4	3	71	3.9

2024-25 GAME-BY-GAME STATS

				Tota	al	3-Pointe	ers	Free th	irows	R	ebou	ınds					
Opponent	Date	GS	MIN	FG-FGA	PCT	3FG-3FGA	PCT	FT-FTA	PCT	OFF [DEF T	OT AVG	PF A	TO E	3LK ST	TL PT	S AVG
Saint Francis	11/12/2024		07:02	0-2	.000	0-2	.000	0-0	.000	0	2	2 2.0	0 0	0	0	0	0.0
Totals		0	07:02	0-2	.000	0-2	.000	0-0	.000	0	2	2 2.0	0 0	0	0	0 (0.0

- · Out for remainder of 2024-25 season with injury.
- Made Penn State debut against St. Francis (11/12), pulling in two rebounds in seven minutes of action.
- Comes to Penn State after spending true freshman season at Nebraska. Appeared in 17 games during 2023-24 season with the Huskers before missing final 13 games of the season with an injury. Averaged 4.2 points and 1.6 rebounds per game while shooting 41.3 percent from the field, 37.0 percent from 3-point range and 71.9 percent from the free throw line.



	- June
CEA	CON/CADEED HIGHE
2EA	SON/CAREER HIGHS
Points	
Season	
Big Ten	11 at Iowa (1/12/24)
Career	16 vs. Fla. A&M (11/9/23)
Reboun	
Season	2 vs. SFU (11/12/24)
Big Ten	4, 2 times (last: 1/27/24)
<u>Career</u>	5 vs. Lindenwood (11/6/23)
Assists	
Season	_
Bia Ten	1, 3 times (last: 1/20/24)
Career	1, 6 times (last: 1/20/24)
Steals	
Season	1 vs. Wisconsin (1/6/24)
<u> Lareer</u>	2 vs. SC State (12/29/23)
Blocks	
Season	<u> </u>
Big Ten	2 vs. NWestern (1/20/24)
Career	2 vs. NWestern (1/20/24)
FG Mad	e
Bia Ten	_ 4 at Iowa (1/12/24)
Career	4, 2 times (last: 1/12/24)
FG Atte	mpted
Season	2 VS. SFU (11/12/24)
Big ien	2 vs. SFU (11/12/24) 7 at Iowa (1/12/24) 9 vs. Fla. A&M (11/9/23)
career	9 VS. Fla. AGIVI (11/3/23)
3FG Ma	
Season	
Big Ten	1, 3 times (last: 1/12/24) 3 vs. Fla. A&M (11/9/23)
Career	3 vs. Fla. A&M (11/9/23)
3FG Att	empted
Season	2 vs. SFU (11/12/24) 3 at Iowa (1/12/24) 6 vs. Fla. A&M (11/9/23)
Big Ten	3 at Iowa (1/12/24)
Career	6 vs. Fla. A&M (11/9/23)
FT Made	2
Season	
	4 vs. NWestern (1/20/24)
Career	5 vs. Fla. A&M (11/9/23)
FT Atter	nnted
Season	•
	4 vs. NWestern (1/20/24)
Career	8 vs. Fla. A&M (11/9/23)
Minutes	
Rig Ton	7 vs. SFU (11/12/24) 18 at Iowa (1/12/24)
Career	24 vs SC State (12/29/23)
<u> </u>	E 1 49 00 OTATE (TE/E0/E0)

14 Yanic Konan Niederhauser

Jr. • Forward • 7-0 • 250 lbs.

Fraschels. Switzerland • Ursping/Northern Illinois

Major: Labor and Human Resources

CAREER STATS


				Field G	oals	3-Poir	nt	F-Thre	ows		Rebo	unds							Sco	ring
SEASON	TEAM	GP-GS	MIN/AVG	FG-FGA	FG%	3FG-3FGA	3FG%	FT-FTA	FT%	OFF	DEF	TOT	AVG	PF-FO	Α	то	BLK	STL	PTS	AVG
2022-23	NIU	20-2	152/7.6	18-42	.429	3-16	.188	4-5	.800	7	23	30	1.5	43-1	3	16	10	3	43	2.2
2023-24	NIU	27-26	530/19.6	72-133	.541	7-24	.292	47-77	.610	43	77	120	4.4	69-2	9	39	57	5	198	7.3
2024-25	PSU	14-14	315/22.5	70-110	.636	1-5	.200	43-68	.632	33	62	95	6.8	28-1	8	18	27	8	184	13.1
TOTAL FO	R PSU	14-14	315/22.5	70-110	.636	1-5	.200	43-68	.632	33	62	95	6.8	28-1	8	18	27	8	184	13.1
TOTA	۱L	61-42	997/16.3	160-285	.561	11-45	.244	94-150	.627	83	162	245	4.0	140-4	20	73	94	16	425	7.0

2024-25 GAME-BY-GAME STATS

				Tota	al	3-Point	ers	Free th	irows	ı	Rebo	unds	5							
Opponent	Date	GS	MIN	FG-FGA	PCT	3FG-3FGA	PCT	FT-FTA	PCT	OFF	DEF	тот	AVG	PF	A	то	BLK	STL	PTS	AVG
Binghamton	11/04/2024	*	22:20	4-7	.571	0-1	.000	8-12	.667	2	5	7	7.0	0	0	0	2	1	16	16.0
UMBC	11/08/2024	*	24:00	8-12	.667	0-1	.000	2-4	.500	2	7	9	8.0	0	0	0	2	2	18	17.0
Saint Francis	11/12/2024	*	20:19	3-4	.750	0-0	.000	5-5	1.000	0	7	7	7.7	3	2	1	1	0	11	15.0
vs Virginia Tech	11/15/2024	*	11:32	0-1	.000	0-0	.000	0-2	.000	1	2	3	6.5	5	1	3	0	0	0	11.3
Purdue Fort Wayne	11/20/2024	*	24:53	6-9	.667	0-0	.000	4-8	.500	8	2	10	7.2	2	2	2	5	1	16	12.2
vs Fordham	11/25/2024	*	14:43	4-6	.667	0-0	.000	4-7	.571	3	4	7	7.2	2	0	0	1	0	12	12.2
vs Clemson	11/26/2024	*	31:56	6-7	.857	0-0	.000	2-5	.400	1	5	6	7.0	1	1	3	3	0	14	12.4
Buffalo	12/01/2024	*	25:42	12-16	.750	1-2	.500	2-3	.667	0	3	3	6.5	2	1	1	1	0	27	14.3
Purdue	12/05/2024	*	19:36	2-3	.667	0-0	.000	2-3	.667	1	1	2	6.0	3	0	3	1	1	6	13.3
at Rutgers	12/10/2024	*	16:30	2-4	.500	0-0	.000	0-0	.000	2	3	5	5.9	3	0	0	1	0	4	12.4
Coppin St.	12/14/2024	*	17:46	6-9	.667	0-1	.000	2-3	.667	1	5	6	5.9	2	0	3	2	0	14	12.5
at Drexel	12/21/2024	*	29:09	7-13	.538	0-0	.000	4-5	.800	3	3	6	5.9	1	0	0	3	2	18	13.0
Penn	12/29/2024	*	28:27	7-12	.583	0-0	.000	5-6	.833	6	9	15	6.6	3	0	0	2	1	19	13.5
Northwestern	01/02/2025	*	28:14	3-7	.429	0-0	.000	3-5	.600	3	6	9	6.8	1	1	2	3	0	9	13.1
Totals		14	315:08	70-110	.636	1-5	.200	43-68	.632	33	62	95	6.8	28	8	18	27	8	184	13.1

2024-25 NOTES

- Finished with nine points and nine rebounds in win over Northwestern (1/2).
- Had a monster double-double with 19 points and career-high 15 rebounds in win over Penn
- Scored game-high 18 points and added six rebounds, three blocks and two steals in road win at Drexel (12/21).
- Tallied 14 points and six rebounds against Coppin State (12/14).
- Scored career high-tying 27 points on 12-of-16 shooting in win over Buffalo (12/1).
- Had 14 points, six rebounds and three blocks in Sunshine Slam game vs. Clemson (11/26).
- Tallied 12 points and seven rebounds in just 14 minutes of Sunshine Slam win over Fordham (11/25).
- Had first double-double in a Penn State uniform with 16 points, 10 rebounds and career hightying five blocks in win over Purdue Fort Wayne (11/20).
- Finished with 11 points, seven rebounds, two assists and a block despite playing just four firsthalf minutes due to early foul trouble vs. St. Francis (11/12).
- Was 8-for-12 from the field for 18 points, nine rebounds, two blocks and two steals in victory over UMBC (11/8).
- Tallied 16 points, seven rebounds, two blocks and a steal in season-opening win over Binghamton (11/4).
- Comes to Penn State after spending first two seasons of collegiate career at Northern Illinois. Coming off a 2023-24 season with the Huskies in which he averaged 7.3 points and 4.4 rebounds per game on a 54.1 field goal percentage, while leading NIU with 2.1 blocks per game. Tallied nine double-digit scoring efforts while making 26 starts in 27 appearances during sophomore season with NIU.



SEASON/CAREER HIGHS

п	_	:			+	_
_	u	ı	ı	ı	ι	S

Season 27 vs. Buffalo (12/1/24) 9 vs. NWestern (1/2/25) Big Ten Career 27, 2 times (last: 12/1/24)

15 vs. Penn (12/29/24) Season Big Ten 9 vs. NWestern (1/2/25) 15 vs. Penn (12/29/24)

Season 2, 2 times (last: 11/20/24) Big Ten 1 vs. NWestern (1/2/25) 3 vat Buffalo (3/8/24)

Steals

Season 2, 2 times (last: 12/21/24) Big Ten 1 vs. Purdue (12/5/24) Career 2, 3 times (last: 12/21/24)

Blocks

5 vs. PFW (11/20/24) Big Ten 3 vs. NWestern (1/2/25) Career 5, 2 times (last: 11/20/24)

FG Made

Season 12 vs. Buffalo (12/1/24) Big Ten 3 vs. NWestern (1/2/25) Career 12 vs. Buffalo (12/1/24)

FG Attempted

16 vs. Buffalo (12/1/24) Season 7 vs. NWestern (1/2/25) 16 vs. Buffalo (12/1/24) Career

3FG Made

1 vs. Buffalo (12/1/24) Season Big Ten 1, 4 times (last: 12/1/24) Career

3FG Attempted

2 vs. Buffalo (12/1/24) Season Big Ten 2 vs. Buffalo (12/1/24) Career

FT Made

Season 8 vs. Binghamton (11/4/24) Big Ten 3 vs. NWestern (1/2/25) Career 8, 2 times (last: 11/4/24)

FT Attempted

Season 12 vs. Binghamton (11/4/24) Big Ten 5 vs. NWestern (1/2/25) 14 vs. CMU (3/5/24)

Minutes

Season 31 vs. Clemson (11/26/24) Big Ten 28 vs. NWestern (1/2/25) 36 at Buffalo (3/8/24)

15 kachi nzeh

So. • Forward • 6-8 • 225 lbs.

Upper Darby, Pa. • George School/Xavier

Major: Telecommunications

CAREER STATS

				Field G	ioals	3-Poir	nt	F-Thr	ows	l	Rebo	und	5						Sco	ring
SEASON	TEAM	GP-GS	MIN/AVG	FG-FGA	FG%	3FG-3FGA	3FG%	FT-FTA	FT%	OFF	DEF	тот	AVG	PF-FO	Α	то	BLK	STL	PTS	AVG
2023-24	XU	19-4	187/9.8	18-30	.600	0-0	.000	11-20	.550	18	29	47	2.5	13-0	8	11	7	6	47	2.5
2024-25	PSU	13-0	171/13.1	20-35	.571	0-0	.000	10-14	.714	13	25	38	2.9	23-0	1	3	7	2	50	3.8
TOTAL FO	R PSU	13-0	171/13.1	20-35	.571	0-0	.000	10-14	.714	13	25	38	2.9	23-0	1	3	7	2	50	3.8
TOTA	AL .	32-4	358/11.2	38-65	.585	0-0	.000	21-34	.618	31	54	85	2.7	36-0	9	14	14	8	97	3.0

2024-25 GAME-BY-GAME STATS

				Tot	al	3-Point	ers	Free tl	nrows		Rebo	unds	;							
Opponent	Date	GS	MIN	FG-FGA	PCT	3FG-3FGA	PCT	FT-FTA	PCT	OFF	DEF	тот	AVG	PF	A	то	BLK	STL	PTS	AVG
Binghamton	11/04/2024		11:10	2-3	.667	0-0	.000	2-2	1.000	2	1	3	3.0	4	0	1	0	0	6	6.0
UMBC	11/08/2024		12:34	1-2	.500	0-0	.000	2-3	.667	0	6	6	4.5	1	0	0	2	0	4	5.0
Saint Francis	11/12/2024		10:17	3-8	.375	0-0	.000	0-0	.000	4	1	5	4.7	2	0	0	0	0	6	5.3
vs Virginia Tech	11/15/2024		26:55	3-5	.600	0-0	.000	2-2	1.000	0	1	1	3.8	4	0	0	0	1	8	6.0
Purdue Fort Wayne	11/20/2024		12:16	3-3	1.000	0-0	.000	0-1	.000	0	2	2	3.4	2	0	0	0	0	6	6.0
vs Fordham	11/25/2024		19:22	1-2	.500	0-0	.000	1-1	1.000	1	2	3	3.3	1	1	1	0	0	3	5.5
vs Clemson	11/26/2024		07:12	1-2	.500	0-0	.000	0-0	.000	0	0	0	2.9	2	0	0	0	0	2	5.0
Buffalo	12/01/2024		13:48	1-2	.500	0-0	.000	1-2	.500	2	2	4	3.0	0	0	0	1	0	3	4.8
Purdue	12/05/2024		06:17	0-1	.000	0-0	.000	0-0	.000	0	0	0	2.7	2	0	0	0	0	0	4.2
at Rutgers	12/10/2024		12:47	2-3	.667	0-0	.000	0-1	.000	1	3	4	2.8	3	0	0	1	1	4	4.2
Coppin St.	12/14/2024		17:36	2-2	1.000	0-0	.000	2-2	1.000	1	2	3	2.8	1	0	1	2	0	6	4.4
at Drexel	12/21/2024		10:51	1-2	.500	0-0	.000	0-0	.000	2	3	5	3.0	0	0	0	1	0	2	4.2
Penn	12/29/2024		09:39	0-0	.000	0-0	.000	0-0	.000	0	2	2	2.9	1	0	0	0	0	0	3.8
Totals		0	170:44	20-35	.571	0-0	.000	10-14	.714	13	25	38	2.9	23	1	3	7	2	50	3.8

2024-25 NOTES

- Had eight points, one rebound and one steal in win over Virginia Tech (11/15).
- Had six points and five rebounds in 10 minutes vs. St. Francis (11/12).
- Grabbed career high-tying six rebounds and added four points and two blocks in 12 minutes of action in win over UMBC (11/8).
- Made Penn State debut in season-opening win over Binghamton (11/4), finishing with six points and three rebounds in 11 minutes of action.
- Comes to Penn State after spending true freshman season at Xavier. Appeared in 19 games while making four starts during 2023-24 season and averaged 2.5 points and 2.5 rebounds per game while shooting 60 percent from the field in an average of 9.8 minutes per contest.



SEASON/CAREER HIGHS

n.	_:	_	+	_
М	OI	п	L	8

Season 8 vs. Va Tech (11/15/24) Big Ten 4 at Rutgers (12/10/24) Career 13 at Georgetown (3/2/24)

6 vs. UMBC (11/8/24) Season Big Ten 4 at Rutgers (12/10/24) Career 6, 3 times (last: 11/8/24)

Season 1 vs. Fordham (11/25/24) Big Ten 2, 3 times (last: 3/6/24) Career

Steals

Season 1, 2 times (last: 12/10/24) Big Ten 1 at Rutgers (12/10/24) Career 2 at Georgetown (3/2/24)

Blocks

Season 2, 2 times (last: 12/14/24) Big Ten 1 at Rutgers (12/10/24) Career 2, 5 times (last: 12/14/24)

FG Made

Season 3, 3 times (last: 11/20/24) Big Ten 2 at Rutgers (12/10/24) Career 5 at Georgetown (3/2/24)

FG Attempted

Season 8 vs. SFU (11/12/24) 3 at Rutgers (12/10/24) Big Ten 8 vs. SFU (11/12/24) Career

3FG Made

Season Big Ten <u>Career</u>

3FG Attempted

Season Big Ten Career

FT Made

Season 2, 3 times (last: 12/14/24) Big Ten Career 3 at Georgetown (3/2/24)

FT Attempted

3 vs. UMBC (11/8/24) Season Big Ten 1 at Rutgers (12/10/24) Career 6 at Seton Hall (2/14/24)

Minutes

Season 26 vs. Va Tech (11/15/24) Big Ten 12 at Rutgers (12/10/24) Career 28 at Georgetown (3/2/24)

24 ZACH HICKS

Sr. • Forward • 6-8 • 205 lbs. Camden. N.J. • Camden Catholic/Temple **Major: Telecommunications**

CAREER STATS

				Field G	oals	3-Poi	nt	F-Thre	ows		Rebo	unds							Sco	ring
SEASON	TEAM	GP-GS	MIN/AVG	FG-FGA	FG%	3FG-3FGA	3FG%	FT-FTA	FT%	OFF	DEF	TOT	AVG	PF-FO	Α	то	BLK	STL	PTS	AVG
2021-22	Temple	28-0	599/21.4	77-207	.372	61-163	.374	16-26	.615	14	101	115	4.1	30-0	17	14	10	19	231	8.3
2022-23	Temple	32-32	1033/32.3	102-293	.348	80-225	.356	22-32	.688	22	142	164	5.1	54-0	51	45	20	22	306	9.6
2023-24	PSU	33-33	886/26.9	92-261	.352	67-196	.342	26-32	.813	25	105	130	3.9	63-0	33	28	9	21	277	8.4
2024-25	PSU	14-14	416/29.7	57-115	.496	38-85	.447	24-34	.706	12	51	63	4.5	30-0	30	7	8	18	176	12.6
TOTAL F	OR PSU	47-47	1302/27.7	149-376	.396	105-281	.374	50-66	.758	37	156	193	4.1	93-0	63	35	17	39	453	9.6
тот	AL	107-79	2934/27.4	328-876	.374	246-669	.368	88-124	.710	73	399	472	4.4	177-0	131	94	47	80	990	9.3

2024-25 GAME-BY-GAME STATS

				Tota	ıl	3-Point	ers	Free th	nrows	ı	Rebo	unds	5							
Opponent	Date	GS	MIN	FG-FGA	PCT	3FG-3FGA	PCT	FT-FTA	PCT	OFF	DEF	тот	AVG	PF	Α	тο	BLK	STL	PTS	AVG
Binghamton	11/04/2024	*	27:04	9-12	.750	4-6	.667	0-0	.000	3	4	7	7.0	1	4	0	1	3	22	22.0
UMBC	11/08/2024	*	23:16	4-9	.444	3-7	.429	1-3	.333	1	4	5	6.0	2	3	1	3	0	12	17.0
Saint Francis	11/12/2024	*	30:04	3-8	.375	2-7	.286	1-2	.500	0	5	5	5.7	2	2	0	1	2	9	14.3
vs Virginia Tech	11/15/2024	*	34:42	6-10	.600	5-9	.556	2-4	.500	0	5	5	5.5	2	0	1	1	3	19	15.5
Purdue Fort Wayne	11/20/2024	*	31:41	5-11	.455	5-9	.556	2-2	1.000	1	2	3	5.0	3	2	0	1	2	17	15.8
vs Fordham	11/25/2024	*	31:41	6-9	.667	3-5	.600	1-1	1.000	1	2	3	4.7	2	1	0	0	1	16	15.8
vs Clemson	11/26/2024	*	37:11	3-6	.500	1-4	.250	0-0	.000	0	5	5	4.7	1	3	0	0	0	7	14.6
Buffalo	12/01/2024	*	30:07	1-2	.500	1-1	1.000	2-4	.500	1	3	4	4.6	2	3	2	0	0	5	13.4
Purdue	12/05/2024	*	30:36	3-6	.500	2-5	.400	3-4	.750	0	3	3	4.4	2	1	1	1	1	11	13.1
at Rutgers	12/10/2024	*	34:19	6-12	.500	6-10	.600	2-2	1.000	0	6	6	4.6	3	3	0	0	2	20	13.8
Coppin St.	12/14/2024	*	21:03	2-8	.250	2-8	.250	0-0	.000	1	4	5	4.6	2	1	1	0	0	6	13.1
at Drexel	12/21/2024	*	35:49	2-6	.333	1-4	.250	3-3	1.000	1	5	6	4.8	4	6	1	0	4	8	12.7
Penn	12/29/2024	*	21:47	2-8	.250	0-4	.000	0-0	.000	2	1	3	4.6	1	0	0	0	0	4	12.0
Northwestern	01/02/2025	*	26:44	5-8	.625	3-6	.500	7-9	.778	1	2	3	4.5	3	1	0	0	0	20	12.6
Totals		14	416:04	57-115	.496	38-85	.447	24-34	.706	12	51	63	4.5	30	30	7	8	18	176	12.6

2024-25 NOTES

- Tallied a team-best 20 points behind a career-high seven made free throws in win over Northwestern (1/2).
- Drained six 3-pointers to finish with 20 points, six rebounds, three assists and two steals at Rutaers (12/10).
- Finished with 11 points, three rebounds and block and steal in win over #8 Purdue (12/5).
- Had 16 points on 6-of-9 shooting in Sunshine Slam opener vs. Fordham (11/25).
- Drilled five 3-pointers in second-straight game for 17 points, three rebounds and two assists vs. Purdue Fort Wayne (11/20).
- Had game high-tying 19 points behind five made triples and added five rebounds and three steals in win over Virginia Tech (11/15).
- Finished with 12 points, five rebounds and a career-best three blocks in win over UMBC (11/8).
- Scored 22 points on 9-of-12 shooting and added seven rebounds in season-opening win over Binghamton (11/4).
- Coming off a junior season in which he was named honorable mention All-Big Ten. Led Penn State with 67 made 3-pointers and ranked second on the team in rebounds (130) and free throw percentage (81.3%). Averaged 12.2 points per game while shooting 41.3 percent (33-80) from 3-point range over the final 12 games of the season. Tallied 14 double-digit scoring efforts while starting all 33 games and averaging 8.4 points and 3.9 rebounds per game throughout 2023-24 season.



SEASON/CAREER HIGHS

Season 22 vs. Binghamton (11/4/24) Big Ten 20, 3 times (last: 1/2/25) 35 vs. Del. St. (12/22/21) Career

Rebounds

Season 7 vs. Binghamton (11/4/24) 8 vs. Illinois (2/21/24) Big Ten 11 at SMU (2/8/23) Career

Assists

Season 6 at Drexel (12/21/24) Big Ten 3, 2 times (last: 12/10/24) Career 6 at Drexel (12/21/24)

4 at Drexel (12/21/24) Season Big Ten 2, 6 times (last: 12/10/24) Career 4, 3 times (last: 12/21/24)

Blocks

3 vs. UMBC (11/8/24) Season Big Ten 2 vs. Illinois (2/21/24) 3 vs. UMBC (11/8/24) Career

FG Made

Season 9 vs. Binghamton (11/4/24) Big Ten 7 vs. Michigan (3/13/24) 12 vs. Del. St. (12/22/21)

FG Attempted

Season 12, 2 times (last: 12/10/24) Big Ten 14, 2 times (last: 3/13/24) 18 vs. Del. St. (12/22/21) Career

3FG Made

Season 5, 2 times (last: 11/20/24) Big Ten 6, 2 times (last: 12/10/24) Career 10 vs. Del. St. (12/22/21)

3FG Attempted

Season 10 at Rutgers (12/10/24) Big Ten 11 vs. Michigan (3/13/24) Career 16 vs. Del. St. (12/22/21)

FT Made

7 vs. NWestern (1/2/25) Season Big Ten 7 vs. NWestern (1/2/25) 7 vs. NWestern (1/2/25) Career

FT Attempted

Season 9 vs. NWestern (1/2/25) Big Ten 9 vs. NWestern (1/2/25) 9 vs. NWestern (1/2/25) Career

Season 37 vs. Clemson (11/26/24) Big Ten 35 at NWestern (2/11/24) Career 43 at Cincinnati (2/22/23)

52 Hudson Ward

Fr. • Forward • 6-7 • 210 lbs.

Leduc, Alberta, Canada • Western Canada Prep Academy

Major: Kinesiology - Movement Science

CAREER STATS

				Field G	ioals	3-Poir	nt	F-Thr	ows	ı	Rebo	unds						Sco	ring
SEASON	TEAM	GP-GS	MIN/AVG	FG-FGA	FG%	3FG-3FGA	3FG%	FT-FTA	FT%	OFF	DEF	TOT AVO	PF-FO	ΑT	ОВ	3LK	STL	PTS	AVG
2024-25	PSU	6-0	18/3.0	0-2	.000	0-1	.000	0-0	.000	2	3	5 0.8	0-0	1	1	1	0	0	0.0
TOTA	AL	6-0	18/3.0	0-2	.000	0-1	.000	0-0	.000	2	3	5 0.8	0-0	1	1	1	0	0	0.0

2024-25 GAME-BY-GAME STATS

				Tota	al	3-Point	ers	Free th	rows		Rebo	und	5							
Opponent	Date	GS	MIN	FG-FGA	PCT	3FG-3FGA	PCT	FT-FTA	PCT	OFF	DEF	тот	AVG	PF	Αī	го в	LK S	STL F	PTS.	AVG
Binghamton	11/04/2024		03:30	0-2	.000	0-1	.000	0-0	.000	1	1	2	2.0	0	0	0	0	0	0	0.0
UMBC	11/08/2024		03:52	0-0	.000	0-0	.000	0-0	.000	0	0	0	1.0	0	0	1	0	0	0	0.0
vs Virginia Tech	11/15/2024		00:39	0-0	.000	0-0	.000	0-0	.000	0	0	0	0.7	0	0	0	0	0	0	0.0
Buffalo	12/01/2024		01:36	0-0	.000	0-0	.000	0-0	.000	0	0	0	0.5	0	0	0	0	0	0	0.0
Coppin St.	12/14/2024		05:07	0-0	.000	0-0	.000	0-0	.000	1	2	3	1.0	0	1	0	1	0	0	0.0
Penn	12/29/2024		03:02	0-0	.000	0-0	.000	0-0	.000	0	0	0	0.8	0	0	0	0	0	0	0.0
Totals		0	17:46	0-2	.000	0-1	.000	0-0	.000	2	3	5	0.8	0	1	1	1	0	0	0.0

- Pulled down career-high three rebounds and dished an assist in win over Coppin State (12/14).
- Made collegiate debut and tallied two rebounds in win over Binghamton (11/4).
- Three-star forward who ranked as a top-200 player in his class per 247Sports. Averaged 26.2 points, 9.6 rebounds, 5.2 assists, 2.0 steals and 1.1 blocks per game through two seasons at Western Canada Prep Academy as a two-time team MVP and two-time team captain under head coach Sunny Sooch. Led Western Canada Prep to a 56-24 record in his two combined seasons. Earned Biosteel All-Canadian All-Star honors in both junior and senior seasons. Recorded three 50-plus point triple-doubles in prep career. Played for Uplay Canada in 2023 EYBL Peach Jam. Played on U17 Team Canada in FIBA Basketball World Cup. Was an honor roll student.



SEASON/CAREER HIGHS Points Season -
Points
Big Ten -
Career -
Gareer
Rebounds
Season 3 vs. Coppin St. (12/14/24)
Big Ten -
Career 3 vs. Coppin St. (12/14/24)
Assists
Season 1 vs. Coppin St. (12/14/24)
Big Ten -
Career 1 vs. Coppin St. (12/14/24)
Steals
Season -
Big Ten
Career –
Blocks
Season 1 vs. Coppin St. (12/14/24)
Big Ten -
Career 1 vs. Coppin St. (12/14/24)
FG Made
Season -
Big Ten -
<u>Career</u> –
FG Attempted
Season 2 vs. Binghamton (11/4/24)
Big Ten
Career 2 vs. Binghamton (11/4/24)
3FG Made
Season -
Big Ten -
Career -
3FG Attempted
Season 1 vs. Binghamton (11/4/24)
Big Ten - (31/1/20)
Career 1 vs. Binghamton (11/4/24)
FT Made
Season –
Big Ten –
Career -
FT Attempted
Season -
Season - Big Ten -
Big Ten - Career - Minutes -
Big Ten - Career -
Big Ten - Career - Minutes -

st FG% 3PT% FT% id FG% 3PT% FT% W FG% 3PT% FT% 16-31 1-8 10-14 21-36 9-15 9-15 37-67 10-23 19-29

GAME 1: Penn State 108, Binghamton 66

Nov. 4, 2024 - Bryce Jordan Center - University Park, Pa.

Bingl	namton - 66		Re	cord: 0-	1																
				FG	3P	FT	Re	bou	nds	Fo	uls	f	AS	Τ0	СТ	Blo	cks	+/-	Shooti	ng By Pe	eriod
NO.	Name		Min	M-A	M-A	M-A	OR	DR	тот	PF	FD	IP	AS	10	31	BS	BA	+/-	1 st FG%	9-28	32.1%
0	Tymu Chenery	F	27:36	5-9	2-4	1-3	1	4	5	2	4	13	1	6	2	0	2	-30	3PT%	3-9	33.3%
21	Ben Callahan-Gold	F	27:32	2-9	2-8	0-0	0	1	1	3	1	6	0	1	0	0	0	-38	FT%	2-5	40%
22	Gavin Walsh	F	09:31	0-4	0-0	0-0	0	2	2	5	1	0	2	2	0	0	2	-5	2 nd FG%	15-28	53.6%
1	Jayden Lemond	G	23:41	1-4	0-0	0-0	1	2	3	0	2	2	4	4	0	0	2	-19	3PT%	4-10	40.0%
3	Evan Ashe	G	28:37	7-12	2-4	0-0	1	2	3	2	1	16	1	1	0	1	0	-24	FT%	9-10	90%
5	Nehemiah Benson		23:09	2-6	0-1	1-2	1	2	3	4	2	5	1	3	0	0	1	-19	GM FG%	24-56	42.9%
10	Chris Walker		23:59	4-6	0-0	4-4	2	2	4	4	3	12	2	1	0	0	0	-33	3PT%	7-19	36.8%
23	Wes Peterson		17:07	3-4	1-2	0-0	0	2	2	2	0	7	1	1	0	0	0	-24	FT%	11-15	73.3%
24	Jackson Benigni		10:49	0-0	0-0	4-4	1	1	2	3	2	4	2	0	0	0	0	-11	Dead	Ball Rebo	ounds: 0,
35	Max Sims		03:30	0-0	0-0	1-2	0	1	1	0	1	1	0	2	0	0	0	-4			
13	Dominic Capriotti		02:58	0-1	0-0	0-0	0	0	0	1	0	0	0	0	0	0	0	-2			
2	Robby Phillips		01:31	0-1	0-0	0-0	1	0	1	0	0	0	0	0	0	0	0	-1			
Tear	n	•					3	2	5			0		0							
Tota	ls			24-56	7-19	11-15	11	21	32	26	17	66	14	21	2	1	7	-42			

			FG	3P	FT	Re	bou	ınds	Fo	uls					Blo	cks	
NO.	Name	Min	M-A	M-A	M-A			тот	PF	-	TP	AS	то	ST	BS	BA	+/
14	Yanic Konan Niederhauser	22:20	4-7	0-1	8-12	2	5	7	0	6	16	0	0	1	2	0	27
24	Zach Hicks	27:04	9-12	4-6	0-0	3	4	7	1	0	22	4	0	3	1	0	30
1	Ace Baldwin Jr.	23:28	5-8	4-5	1-1	0	0	0	2	1	15	4	2	3	0	0	2
4	Freddie Dilione V	22:31	3-7	0-3	4-6	0	3	3	1	5	10	1	1	2	0	0	3
5	Puff Johnson (23:09	2-5	1-2	0-0	1	3	4	1	2	5	1	1	0	2	0	2
15	Kachi Nzeh	11:10	2-3	0-0	2-2	2	1	3	4	1	6	0	1	0	0	0	9
2	D'Marco Dunn	16:11	4-9	2-5	2-2	0	2	2	3	2	12	0	0	3	0	1	1
3	Nick Kern	22:27	0-1	0-0	8-8	3	2	5	0	7	8	4	0	4	2	0	2
0	Jahvin Carter	16:32	2-9	0-5	0-1	0	2	2	1	2	4	3	0	0	0	0	2
7	Dominick Stewart	09:23	4-5	2-2	0-0	2	1	3	3	0	10	0	0	0	0	0	9
52	Hudson Ward	03:30	0-2	0-1	0-0	1	1	2	0	0	0	0	0	0	0	0	4
10	Joe Sedora	02:15	0-1	0-1	0-0	0	0	0	1	0	0	0	0	0	0	0	1
Tear	n					2	1	3			0		0				
T-4-	12		05.00	10.01	05.00	10	OF	44	17	00	100	17	-	10	7	-	4

•	2-5	2-2	0	2	2	3	2	12	Ω	0	3	n	1	11
_			-			-			-	-	-	۰	-	
	0-0	8-8	3	2	5	0	7	8	4	0	4	2	0	23
9	0-5	0-1	0	2	2	1	2	4	3	0	0	0	0	20
5	2-2	0-0	2	1	3	3	0	10	0	0	0	0	0	9
2	0-1	0-0	1	1	2	0	0	0	0	0	0	0	0	4
	0-1	0-0	0	0	0	1	0	0	0	0	0	0	0	1
			2	1	3			0		0				
69	13-31	25-32	16	25	41	17	26	108	17	5	16	7	1	42
									Te	chni	cal	Foul	s::N	INC
١.														

14-30 5-12 21-25 21-39 8-19 4-7 35-69 13-31 25-32 46.79 41.79 849 53.89 42.19 57.19 50.79 41.99 78.19

Shootii
t FG%
3PT%
FT%
d FG%
3PT%
FT%
M FG%
3PT%
FT%
FF% 6-16 5-9 37.5% 55.6%

17-36 3-11 10-11 34-69 9-27 15-20 55.6% 47.2% 27.3% 90.9% 49.3% 33.3% 75.0%

	BING	PSU
Biggest lead	0 (1st 20:00)	44 (2 nd 2:55)
Best Scoring Run	7(2 nd 14:06)	11(1 st 8:48)
Lead Changes		0
Times Tied		2
Time with Lead	00:00	37:38

oints from	BING	PSU	Period I	y Pe	riod S	coring
urnovers	7	31		1st	2nd	TOT
aint	32	42	BING	23	43	-00
econd Chance	9	30	BING	23	43	66
ast Breaks	8	25	PSU	54	54	108
ench	29	40	P50	54	54	106

GAME 2: Penn State 103, UMBC 54

Nov. 8, 2024 - Bryce Jordan Center - University Park, Pa.

me sh Odunowo sie Jordan e Valentine rce Johnson rcus Banks rlon Short	Min F 15:5 F 28:5 G 25:4 G 30:1 G 30:1 20:1	64 1- 63 2- 19 3- 0 4- 1 4-	6 5 10	3P M-A 0-0 1-3 1-5 2-5	FT M-A 0-0 0-0 1-2 3-4	0 0 0		3 4 5	PF 5 3 0		TP 2 5	AS 2 1	TO	ST	BIO BS 0	BA 1	+/- -22	Shooti 1 st FG% 3PT%	10-35 5-16
sh Odunowo uie Jordan e Valentine rce Johnson rcus Banks rlon Short	F 15:5 F 28:5 G 25:4 G 30:1 G 30:1	64 1- 63 2- 19 3- 0 4- 1 4-	6 5 10	0-0 1-3 1-5 2-5	0-0 0-0 1-2	1 0 0	2	3	5		2	_	-		0	1	-22		5-16
uie Jordan e Valentine rce Johnson rcus Banks rlon Short	F 28:5 G 25:4 G 30:1 G 30:1	i3 2- i9 3- 0 4- 1 4-	5 10 10	1-3 1-5 2-5	0-0 1-2	0	4	4	3	1	_	2	2	00	-	1		3PT%	
e Valentine rce Johnson rcus Banks rlon Short	G 25:4 G 30:1 G 30:1	9 3-1 0 4-1 1 4-1	10	1-5 2-5	1-2	0			-	1	5	1	1	0	0				
rce Johnson rcus Banks rlon Short	G 30:1	0 4-	10	2-5		-	5	5	Λ						U	0	-29	FT%	3-6
rcus Banks rlon Short	G 30:1	1 4-			3.4					1	8	2	4	1	0	2	-21	2 nd FG%	9-30
rlon Short			14			0	0	0	3	4	13	2	1	3	0	2	-40	3PT%	3-8
	20:1			2-5	1-2	0	7	7	4	3	11	6	5	3	0	0	-38	FT%	5-8
		0 1-	4	0-0	2-4	2	1	3	1	2	4	0	0	0	0	0	-28	GM FG%	19-65
ylon Dickerson	10:5	2 1-	2	0-0	1-2	0	1	1	4	2	3	0	0	2	1	1	-13	3PT%	8-24
van Sapp	13:1	9 2-	7	2-5	0-0	3	1	4	1	0	6	0	0	0	0	1	-12	FT%	8-14
n Eze	04:2	21 0-	0	0-0	0-0	0	2	2	1	0	0	0	2	0	0	0	-9	Dead	Ball Rebou
Harris	06:3	37 0-	1	0-0	0-0	0	1	1	1	0	0	0	0	0	0	0	-12		
in Bosch	06:4	1 0-	4	0-1	0-0	1	0	1	2	0	0	0	0	1	0	1	-13		
nton Reese	03:5	2 1-	1	0-0	0-0	0	0	0	0	0	2	0	1	0	0	0	-5		
ha Chibambe	03:1	1 0-	1	0-0	0-0	0	0	0	0	0	0	0	1	0	0	0	-3		
				•	•	2	2	4			0		0						
		19-	65	8-24	8-14	9	26	35	25	13	54	13	17	10	1	8	-49		
	Harris in Bosch tton Reese	Harris 06:3 n Bosch 06:4 ton Reese 03:5	Harris 06:37 0- n Bosch 06:41 0- ton Reese 03:52 1- na Chibambe 03:11 0-	Harris 06:37 0-1 n Bosch 06:41 0-4 ton Reese 03:52 1-1 na Chibambe 03:11 0-1	Harris 06:37 0-1 0-0 n Bosch 06:41 0-4 0-1 ton Reese 03:52 1-1 0-0 a Chibambe 03:11 0-1 0-0	Harris 06:37 0-1 0-0 0-0 n Bosch 06:41 0-4 0-1 0-0 ton Reese 03:52 1-1 0-0 0-0 n a Chibambe 03:11 0-1 0-0 0-0	Harris 06:37 0-1 0-0 0-0 0 0 n Bosch 06:41 0-4 0-1 0-0 1 ton Reese 03:52 1-1 0-0 0-0 0 a a Chibambe 03:11 0-1 0-0 0-0 0	Harris 06:37 0-1 0-0 0-0 0 1 n Bosch 06:41 0-4 0-1 0-0 1 0 0 ton Reese 03:52 1-1 0-0 0-0 0 0 a a Chibambe 03:11 0-1 0-0 0-0 0 2 2	Harris 06:37 0-1 0-0 0-0 0 1 1 1 n Bosch 06:41 0-4 0-1 0-0 1 0 1 0 1 tton Reese 03:52 1-1 0-0 0-0 0 0 0 0 a Chibambe 03:11 0-1 0-0 0-0 0 0 0 0 0 1 1 1 1 1 1 1 1	Harris 06:37 0-1 0-0 0-0 0 1 1 1 1 n Bosch 06:41 0-4 0-1 0-0 0 0 0 0 0 0 0 0 1 1 1 1 1 n Bosch 03:52 1-1 0-0 0-0 0 0 0 0 0 0 1 1 1 1 1 1 1 1	Harris 08:37 0-1 0-0 0-0 1 1 1 0 0 10 0 0 0 0 1 1 1 0 0 10 10 0 0 0 0 0 0 0 0 0 0 0 0 0 0 0 0 0 0 0	Harris 06:37 0-1 0-0 0-0 0 1 1 1 0 0 0 0 0 0 0 0 0 0	Harris 06:37 0-1 0-0 0-0 0 1 1 1 0 0 0 0 1 n n n n n n n n n n	Harris 06:37 0-1 0-0 0-0 1 1 1 1 0 0 0 0 0 0 1 n 1 n 1 0 0 0 0	Harris 0637 0-1 0-0 0-0 0 1 1 1 0 0 0 0 0 0 1 no neoch 1 neoch	Harris 06:37 0-1 0-0 0-0 1 1 1 1 0 0 0 0 0 0 1 0 1 1 1 1	Harris 06:37 0-1 0-0 0-0 1 1 1 1 0 0 0 0 0 0 0 0 0 0	Harris 06:37 0-1 0-0 0-0 1 1 1 1 0 0 0 0 0 0 0 1-2 1 1 1 1 0 0 0 0 0 0 0 0 0 0 1-2 1 1 1 1 0 0 0 0 0 0 0 0 0 0 1-2 1 1 1 1 1 1 1 1 1 1 1 1 1 1 1 1 1 1	Harris 06:37 0-1 0-0 0-0 1 1 1 1 0 0 0 0 0 0 1 2 1 1 1 1 0 1 0

enn	St 103	R	ecord: 2	-0													
			FG	3P	FT	Re	bou	nds	Fo	uls	TP	۸.	то	ет	Blo	cks	+
NO.	Name	Min	M-A	M-A	M-A	OR	DR	TOT	PF	FD	11-	AS	10	31	BS	BA	1
14	Yanic Konan Niederhause	F 24:00	8-12	0-1	2-4	2	7	9	0	3	18	0	0	2	2	0	1
24	Zach Hicks	F 23:16	4-9	3-7	1-3	1	4	5	2	2	12	3	1	0	3	0	2
1	Ace Baldwin Jr.	G 28:05	2-9	0-3	3-4	0	4	4	1	7	7	8	4	2	0	1	4
4	Freddie Dilione V	G 19:22	2-5	0-1	2-3	1	4	5	1	3	6	1	1	0	0	0	1
5	Puff Johnson	G 22:51	3-7	1-3	2-2	4	4	8	2	3	9	2	0	2	0	0	2
2	D'Marco Dunn	18:32	5-7	2-3	4-4	0	3	3	3	2	16	1	0	1	0	0	3
3	Nick Kern	19:00	4-4	0-0	2-2	0	0	0	0	1	10	0	1	1	1	0	2
15	Kachi Nzeh	12:34	1-2	0-0	2-3	0	6	6	1	2	4	0	0	0	2	0	2
7	Dominick Stewart	11:38	3-6	1-2	0-2	0	3	3	1	1	7	3	2	3	0	0	2
0	Jahvin Carter	14:00	4-5	3-3	1-2	1	1	2	2	1	12	3	1	1	0	0	1
52	Hudson Ward	03:52	0-0	0-0	0-0	0	0	0	0	0	0	0	1	0	0	0	1
10	Joe Sedora	02:50	1-1	0-0	0-0	1	1	2	0	0	2	0	0	0	0	0	:
Геаг	n					0	3	3			0		0				
Γota	ls		37-67	10-23	19-29	10	40	50	13	25	103	21	11	12	8	1	4

						T	echni	ical Fo	ouls::N	ON
	UMBC	PSU	Points from	UMBC	PSII	Period b	. D.	:1 C	!	1
gest lead	0 (1st 20:00)	51 (2 nd 1:08)	Turnovers	8	22	Period b		2nd		
st Scoring Run	8(1 st 8:35)	13(2 nd 10:11)	Paint	20	52					
ad Changes		0	Second Chance	3	23	UMBC	28	26	54	
nes Tied		1	Fast Breaks	8	23	PSU	43	60	103	
ne with Lead	00:00	37:48	Bench	15	51	F30	43	00	103	

GAME 3: Penn State 92, St. Francis (Pa.) 62

Nov. 12, 2024 - Bryce Jordan Center - University Park, Pa.

Saint	Francis - 62	F	ecord: 1-	_														_		
			FG	3P	FT	Re	bou	nds	Fo	uls	тв	۸.	то	ет	Blo	cks	+/-	Shootii	ng By Pe	riod
NO.	Name	Min	M-A	M-A	M-A	OR	DR	TOT	PF	FD	11-	AS	10	31	BS	BA	+/-	1st FG%	13-30	43.3%
5	Daemar Kelly F	27:3	4-9	1-5	1-1	1	2	3	3	2	10	0	6	1	0	1	-30	3PT%	6-15	40.0%
31	Valentino Pinedo F	33:3	5-8	0-0	1-4	4	8	12	2	7	11	2	2	2	2	0	-21	FT%	6-9	66.7%
2	Ace Talbert G	27:0	3-11	2-10	0-4	0	1	1	3	2	8	2	1	2	0	0	-12	2 nd FG%	9-29	31.0%
11	Riley Parker G	19:4	1-3	1-2	0-0	0	2	2	4	0	3	2	2	0	2	1	-16	3PT%	3-16	18.8%
14	Bobby Rosenberger G	32:5	4-11	1-3	5-6	4	1	5	2	4	14	2	4	0	0	1	-30	FT%	3-8	37.5%
7	Jeremy Clayville	34:5	3-12	3-9	0-0	1	7	8	2	0	9	2	2	3	0	0	-21	GM FG%	22-59	37.3%
4	Juan Cranford, Jr.	11:4	2-3	1-1	0-0	0	0	0	2	0	5	0	2	2	0	0	-10	3PT%	9-31	29.0%
0	Chris Moncrief	03:5	0-1	0-0	0-0	0	0	0	0	0	0	0	0	0	0	0	0	FT%	9-17	52.9%
32	Aidan Harris	04:1	0-0	0-0	0-0	0	0	0	2	0	0	0	2	0	0	0	-8	Dead	Ball Rebo	unds: 6, 1
3	Miles Webb	02:1	1 0-0	0-0	2-2	0	0	0	0	1	2	0	0	0	0	0	-1			
15	Victor Payne	02:1	1 0-1	0-1	0-0	0	0	0	0	0	0	0	0	0	0	0	-1			
Tear	n				•	1	2	3			0		3		•					
Tota	ls		22-59	9-31	9-17	11	23	34	20	16	62	10	24	10	4	3	-30			

enn	St 92	Re	cord: 3-	0													
			FG	3P	FT	Re	bou	ınds	Fo	uls	то	AS	то	ст	Blo	cks	+/-
NO.	Name	Min	M-A	M-A	M-A	OR	DR	TOT	PF	FD	11-	AS	10	31	BS	BA	+/-
14	Yanic Konan Niederhauser F	20:19	3-4	0-0	5-5	0	7	7	3	3	11	2	1	0	1	0	31
24	Zach Hicks F	30:04	3-8	2-7	1-2	0	5	5	2	2	9	2	0	2	1	0	21
1	Ace Baldwin Jr. G	34:02	5-14	2-7	4-4	0	2	2	3	5	16	6	6	3	0	1	34
4	Freddie Dilione V G	12:26	2-7	0-2	0-1	2	1	3	1	1	4	2	0	2	0	1	15
5	Puff Johnson G	26:22	7-8	3-4	3-5	1	2	3	2	4	20	0	2	4	0	0	20
2	D'Marco Dunn	14:26	4-6	1-2	1-1	1	2	3	3	2	10	0	1	0	0	0	13
3	Nick Kern	21:18	2-4	0-1	0-0	0	1	1	1	1	4	4	2	3	1	0	5
15	Kachi Nzeh	10:17	3-8	0-0	0-0	4	1	5	2	0	6	0	0	0	0	1	1
7	Dominick Stewart	13:42	3-4	1-1	1-2	3	3	6	0	1	8	1	3	2	0	1	9
0	Jahvin Carter	10:02	2-4	0-1	0-0	0	0	0	0	0	4	2	0	1	0	0	-2
11	Eli Rice	07:02	0-2	0-2	0-0	0	2	2	0	0	0	0	0	0	0	0	3
Tear	n					1	2	3			0		0				
Tota	ls		34-69	9-27	15-20	12	28	40	17	19	92	19	15	17	3	4	30

								Technic	al Fou	ls:Balo	dwin Jr.	2 nd 10:02
	SFU	PSU	F	oints	from	SFU	PSU	Period	l hy P	eriod S	Scoring	
	1 (1st 2:17)		- /	urnov	ers	11	25		1st	2nd	TOT	
Best Scoring Run	5(1st 8:55)	15(2 nd 8:0	1) F	aint		26	46					
Lead Changes		2	8	econo	d Chan	ce 7	7	SFU	38	24	62	
Times Tied		0	F	ast B	reaks	11	21	PSU	45	47	92	
Time with Lead	00:20	39:27	E	Bench		16	32	F30	40	4/	32	

GAME 4: Penn State 86, Virginia Tech 64

Nov. 15, 2024 - Hall of Fame Series Baltimore - CFG Bank Arena - Baltimore, Md.

									-									01 (
			FG	3P	FT	Re	bot	ınds	Fo	uls	тр	ΔS	то	٩т	Blo	cks	+/-		ng By Pe	
Name		Min	M-A	M-A	M-A	OR	DR	TOT	PF	FD		~		٠.	BS	BA	.,-	1st FG%	8-21	38.1
Tobi Lawal	F	21:25	2-6	0-1	4-6	5	4	9	3	5	8	0	4	1	0	1	-15	3PT%	3-11	27.3
Mylyjael Poteat	F	23:27	4-8	0-0	7-9	0	2	2	1	6	15	2	4	0	0	0	-15			76.9
Jaden Schutt	G	31:56	3-7	2-6	0-0	0	4	4	4	3	8	2	2	1	0	0	-16	_		50.0
Jaydon Young	G	25:05	1-6	0-4	0-0	0	2	2	3	0	2	1	3	0	0	2	-24			28.6
Brandon Rechsteiner	G	26:56	2-6	1-4	1-2	0	1	1	2	1	6	5	2	0	0	0	-16			69.2
Patrick Wessler		08:43	1-1	0-0	3-4	0	3	3	1	2	5	0	1	0	2	0	1			44.4
Ben Hammond		16:30	2-4	0-0	0-1	0	0	0	4	1	4	1	4	1	0	0	-8			27.8
Ben Burnham		11:45	2-3	2-2	2-2	1	2	3	5	1	8	2	1	0	0	0	-4			
Tyler Johnson		25:28	1-2	0-1	2-2	2	4	6	3	2	4	0	3	0	0	0	-9	Dead B	all Rebou	ınas:
Rodney Brown Jr.		03:35	1-1	0-0	0-0	0	1	1	1	0	2	0	0	0	0	0	-4			
Ryan Jones Jr.		02:44	1-1	0-0	0-0	0	0	0	1	0	2	0	0	0	0	0	0			
Connor Serven		02:26	0-0	0-0	0-0	0	0	0	0	0	0	0	0	0	0	0	0			
1						1	2	3			0		0							
ls			20-45	5-18	19-26	9	25	34	28	21	64	13	24	3	2	3	-22			
										Te	chni	call	Foul	s: C	oact	1 1 S1	4:27			
	Tobi Lawal Mykyjael Poteat Jaden Schutt Jaydon Young Brandon Rechsteiner Patrick Wessler Ben Hammond Ben Burnham Tyler Johnson Rodney Brown Jr. Ryan Jones Jr. Connor Serven	Tobi Lawal F Mylyael Potest F Mylyael Potest F G Jaydon Young F F F F F F F F F F F F F F F F F F F	Tobi Lawal F 21:25	Tobi Lawal F 21.25 26 26 26 26 27 27 27 28 28 28 28 28	Tobi Lawal F 21.25 2-6 0-1	Fig. Fig.	Particular Par	Tobi Lawa F 21:25 2:6 0:1 4:6 5 4 4 4 4 5 5 4 4 4	Tob Lawa F 21:25 2-6 0-1 4-6 5 4 9 0 0 0 0 7-9 0 2 2 2 2 2 4 0 0 7-9 0 0 2 2 2 2 2 2 2 2	Tobi Lawa F 2125 2.6 0.1 4.6 5 4 9 3 3 3 4 4 5 4 9 3 3 4 4 5 4 9 3 3 4 4 5 4 9 3 4 4 4 5 4 9 3 4 4 4 4 4 4 4 4 4	Tell Tell	Tob Lawa F 21:25 2:6 0:1 4:6 6 7 9 3 5 8 Mylyaler Potest F 23:27 4:8 0:0 7:9 0:0 2 2 1 6 1 3 3 8 4 9 3 5 8 Mylyaler Potest F 23:27 4:8 0:0 7:9 0:0 0:4 4:3 8 8 8 8 9 9 9 9 9 9	Technology Tec	Tech Lawa F 21.25 2.6 0.1 4.6 5 4 9 3 5 8 0 4	Tech Lawa F 2125 2.6 0.1 4.6 5 4 9 3 5 8 0 4 1	Technical Folia Figure F	Tobi Lawa F 21:25 2:6 0.1 4:6 6 4 9 3 5 8 0 4 1 0 1	Tobi Lawa F 21:25 2:6 0.1 4:6 6 4 9 3 5 8 0 4 1 0 1 15	Tobi Lawal F 21:25 2-6 0-1 4-6 5-8 19:26 3 2 3 5 8 0 4 1 0 0 1 -15 Mylyalel Poteat F 23:27 4-8 0-0 7-9 0 2 2 1 6 15 2 4 0 0 0 1 -15 Mylyalel Poteat F 23:27 4-8 0-0 7-9 0 2 2 1 6 15 2 4 0 0 0 1 -15 Mylyalel Poteat G 31:56 3-7 2-6 0-0 0 4 4 3 8 2 2 1 0 0 0 -15 Jaydon Young G 25:05 1-6 0-4 0-0 0 2 2 3 0 2 1 3 0 0 2 -24 Tandon Rochsteiner G 25:05 2-6 1-4 1-2 0 1 1 1 2 1 6 5 2 0 0 0 0 -2 -24 Tandon Rochsteiner G 25:05 2-6 1-4 1-2 0 1 1 2 1 6 5 2 0 0 0 0 2 -24 Tandon Rochsteiner G 25:05 2-6 1-4 1-0 0 3 4 0 3 3 1 2 5 0 1 0 2 0 1 1 Tandon Rochsteiner G 25:05 1-5 0 0 0 0 0 0 0 0 1 1 0 2 0 0 0 0 0 0 0 0	Technique F 2125 2-6 0.1 4-6 5 4 9 3 5 8 0 4 1 0 1 1-15

											Te	chni	cal I	Foul	s: C	oach	ı 1 st	4:27			
Penn	St 86		R	ecord: 4	1-0																
				FG	3P	FT	Re	bou	ınds	Fo	uls	Ŧ	40	то	от.	Blo	cks	+/-	Shootir	ng By Pe	eriod
NO.	Name		Min	M-A	M-A	M-A	OR	DR	TOT	PF	FD	IP	AS	10	31	BS	BA	+/-	1st FG%	12-26	46.2%
14	Yanic Konan Nie	ederhauser F	11:32	0-1	0-0	0-2	1	2	3	5	2	0	1	3	0	0	0	4	3PT% FT%	4-12 9-15	33.3% 60%
24	Zach Hicks	F	34:42	6-10	5-9	2-4	0	5	5	2	4	19	0	1	3	1	0	21	2nd FG%	16-29	55.2%
1	Ace Baldwin Jr.	G	33:32	5-11	0-3	9-10	0	2	2	3	6	19	10	3	3	0	1	29	3PT%	4-10	40.0%
4	Freddie Dilione	V G	26:33	3-7	2-4	3-4	2	3	5	1	5	11	2	0	4	0	1	25	FT%	13-15	86.7%
5	Puff Johnson	G	17:02	4-8	1-2	0-0	1	1	2	4	0	9	0	0	2	1	0	18	GM FG%	28-55	50.9%
15	Kachi Nzeh		26:55	3-5	0-0	2-2	0	1	1	4	5	8	0	0	1	0	0	18	3PT%	8-22	36.4%
2	D'Marco Dunn		12:31	1-4	0-2	2-2	1	3	4	1	1	4	1	2	0	0	0	-3	FT%	22-30	73.3%
3	Nick Kern		26:53	6-7	0-0	4-6	0	1	1	2	5	16	2	3	1	1	0	11	Dead B	all Rebo	unds: 2, 1
0	Jahvin Carter		06:28	0-1	0-1	0-0	0	0	0	0	0	0	0	0	1	0	0	-7			
7	Dominick Stewa	art	02:34	0-1	0-1	0-0	0	0	0	0	0	0	0	0	1	0	0	-3			
10	Joe Sedora		00:39	0-0	0-0	0-0	0	0	0	0	0	0	0	0	0	0	0	-2			
52	Hudson Ward		00:39	0-0	0-0	0-0	0	0	0	0	0	0	0	0	0	0	0	-1			
Tea	m			•		•	2	1	3			0		0		•					
Tota	als			28-55	8-22	22-30	7	19	26	22	28	86	16	12	16	3	2	22			
										Tec	hni	cal I	oul	s: Ba	aldw	in Jr	. 1 st	0:08			
		VT		PSU	I 6		_			_		-	_						_		

					Cililicai	i ouis. D	CICAAAII	101. 1	0.00
	VT	PSU	Points from	VT	PSU	Period	by D	wind C	· aarine
Biggest lead	0 (1 st 20:00)	24 (2 nd 1:04)	Turnovers	7	28	renou	1st	2nd	TOT
Best Scoring Run	9 (1 st 7:08)	10 (1 st 14:34)	Paint	24	38	h			
Lead Changes		0	Second Chance	10	5	VT	29	35	64
Times Tied		0	Fast Breaks	4	13	PSU	37	49	86
Time with Lead	00:00	39:28	Bench	25	28	PSU	31	49	00

GAME 5: Penn State 102, Purdue Fort Wayne 89

Nov. 20, 2024 - Bryce Jordan Center - University Park, Pa.

Purd	ue Fort Wayne - 89																			
			FG	3P	FT	Re	bou	ınds	Fo	uls	ΤP	2	то	СТ	Blo	cks	+/-	S	Shootii	ng By Pe
NO.	Name	Min	M-A	M-A	M-A	OR	DR	TOT	PF	FD	11-	АЗ	10	31	BS	BA	+/-	1 st F	G%	17-38
11	Maximus Nelson	16:03	2-4	2-4	0-0	0	1	1	2	0	6	0	1	0	0	0	-13	3	PT%	6-13
32	Eric Mulder	26:39	6-8	0-0	0-0	8	3	11	4	1	12	1	0	2	1	1	-16	F	T%	7-10
0	Rasheed Bello 0	22:14	3-9	1-2	0-1	0	2	2	3	2	7	2	1	0	0	1	-22	2 nd F	G%	14-32
1	Jalen Jackson (38:07	10-21	1-4	10-12	1	1	2	1	6	31	2	1	1	0	3	-6	3	PT%	6-15
3	Quinton Morton-Robertson	31:58	2-6	2-5	2-2	0	1	1	3	3	8	8	4	1	0	0	-13		Т%	8-9
7	Chandler Cuthrell	14:34	0-7	0-2	0-0	2	1	3	2	0	0	0	0	0	0	2	-4	GM F	G% PT%	31-70 12-28
10	Corey Hadnot II	27:03	6-10	5-8	3-4	0	0	0	1	4	20	3	1	5	0	1	-4		T%	15-19
2	Trey Lewis	08:17	1-3	1-2	0-0	0	2	2	2	0	3	0	0	0	0	0	2	_		Ball Rebo
4	Chris Morgan	04:58	0-1	0-1	0-0	0	1	1	1	1	0	0	0	0	0	0	3		Dead	ball neou
13	Deangelo Elisee	10:07	1-1	0-0	0-0	3	2	5	4	1	2	0	1	0	3	0	8			
Tear	n					2	1	3			0		1							
Tota	ils		31-70	12-28	15-19	16	15	31	23	18	89	16	10	9	4	8	-13			

Penn	St 102		lecord: 5	i-0														
NO.	Name	Mir	FG M-A	3P M-A	FT M-A			nds тот	-	uls FD	TP	AS	то	ST	Blo	CKS BA	+/-	1
14	Yanic Konan Niederhauser	24:5	6-9	0-0	4-8	8	2	10	2	4	16	2	2	1	5	1	7	
24	Zach Hicks	F 31:4	1 5-11	5-9	2-2	1	2	3	3	1	17	2	0	2	1	1	4	2
1	Ace Baldwin Jr.	37:2	2 7-9	4-5	7-8	4	3	7	3	7	25	11	5	2	0	0	14	ľ
4	Freddie Dilione V	3 19:5	1 3-8	0-4	5-5	0	0	0	3	3	11	0	1	0	0	0	12	Н
5	Puff Johnson	3 26:1	3 4-8	0-2	3-4	1	3	4	1	4	11	3	0	0	1	0	14	
15	Kachi Nzeh	12:1	3-3	0-0	0-1	0	2	2	2	1	6	0	0	0	0	0	1	H
2	D'Marco Dunn	18:3	2 1-5	1-3	0-0	0	1	1	1	1	3	2	3	1	0	1	10	Н
3	Nick Kern	24:0	4 5-6	1-1	2-2	1	5	6	3	2	13	4	1	2	1	1	8	-
0	Jahvin Carter	03:1	2 0-1	0-1	0-0	0	0	0	0	0	0	1	0	0	0	0	-2	
7	Dominick Stewart	01:5	1 0-1	0-0	0-0	0	1	1	0	0	0	0	1	0	0	0	-3	l
Tear	n					2	3	5			0		0					
Tota	ls		34-61	11-25	23-30	17	22	39	18	23	102	25	13	8	8	4	13	

11-29 2-11 17-23 23-32 9-14 6-7 34-61 11-25 23-30 71.9% 64.3% 85.7% 55.7% 44.0% 76.7% Technical Fouls::NONE

> Scoring TOT 89 102

	PFW	PSU	Points from	DEW	PSU			
Siggest lead	44 (48) 4-07)	17 (2 nd 6:57)		FFVV		Period	by Pe	eriod
riggest lead	11 (15.1:27)	17 (2 6.57)	Turnovers	17	22		1st	2nd
Best Scoring Run	6(1 st 15:25)	15(2 nd 18:08)	Paint	34	46			
ead Changes		10	Second Chance	19	21	PFW	47	42
imes Tied		9	Fast Breaks	13	14	PSU	41	61
ime with Lead	09:58	25:49	Bench	25	22	F30	Ŧ	5

GAME 6: Penn State 85, Fordham 66

Nov. 25, 2024 - Sunshine Slam - Ocean Center - Daytona Beach, Fla.

				FG	3P	FT	Re	bou	nds	Fo	uls	1	••		~=	Blo	cks	,	Shooti	ng By Pe	riod
NO.	Name		Min	M-A	M-A	M-A	OR	DR	тот	PF	FD	ΤP	AS	то	ST	BS	ВА	+/-	1st FG%	15-28	53.6%
14	Yanic Konan Niederhause	er F	14:43	4-6	0-0	4-7	3	4	7	2	6	12	0	0	0	1	0	9	3PT% FT%	1-7 11-14	14.3% 78.6%
24	Zach Hicks	F	31:41	6-9	3-5	1-1	1	2	3	2	1	16	1	0	1	0	0	9	and FG%	15-29	51.7%
1	Ace Baldwin Jr.	G	28:46	2-8	0-2	8-8	0	4	4	4	5	12	7	4	1	0	0	25	3PT%	4-7	57.1%
4	Freddie Dilione V	G	22:27	3-6	0-1	0-2	2	2	4	1	1	6	1	4	0	0	0	5	FT%	9-18	50%
5	Puff Johnson	G	21:10	5-8	2-3	3-4	0	1	1	2	2	15	0	0	1	0	0	7	GM FG%	30-57	52.6%
15	Kachi Nzeh		19:22	1-2	0-0	1-1	1	2	3	1	1	3	1	1	0	0	0	15	3PT%	5-14	35.7%
3	Nick Kern		27:25	9-12	0-1	2-5	4	9	13	2	5	20	1	0	2	0	0	9	FT%	20-32	62.5%
2	D'Marco Dunn		16:00	0-4	0-1	0-0	0	0	0	3	1	0	0	1	0	0	1	14		Ball Rebo	
7	Dominick Stewart		04:27	0-0	0-0	1-2	0	1	1	0	1	1	0	0	0	0	0	2	Dead	Ball Hebo	unas: 4,
0	Jahvin Carter		13:59	0-2	0-1	0-2	0	1	1	2	1	0	2	1	0	0	0	0			
Tear	n						1	0	1			0		1							
Tota	ls			30-57	5-14	20-32	12	26	38	19	24	85	13	12	5	1	1	19			

14-30 2-10 2-7 26-54 4-18 10-20

Fordh	nam - 66		Re	cord: 3-	4														
				FG	3P	FT	Re	bou	nds	Fo	uls	Ŧ	46	то	СТ	Blo	cks	+/-	Ιſ
NO.	Name		Min	M-A	M-A	M-A	OR	DR	TOT	PF	FD	IP	AS	10	31	BS	BA	+/-	H
2	Romad Dean	F	28:39	5-10	2-5	1-2	1	8	9	2	1	13	1	2	0	0	0	-19	П
30	Abdou Tsimbila	F	09:49	0-0	0-0	0-0	0	0	0	5	0	0	0	3	0	0	0	-6	П
0	Japhet Medor	G	24:40	3-6	1-2	1-2	0	1	1	3	3	8	3	2	1	0	0	-15	Ш
1	Will Richardson	G	23:22	0-2	0-2	0-0	0	2	2	3	0	0	3	2	0	0	0	-25	Н
15	Jackie Johnson III	G	24:03	5-11	0-4	5-6	0	0	0	0	6	15	2	2	3	0	1	-17	Н
24	Matt Zona		05:08	1-1	0-0	0-0	0	0	0	2	0	2	1	0	0	0	0	-4	ш
5	Josh Rivera		26:55	7-12	0-2	1-5	1	3	4	1	4	15	0	2	1	0	0	-14	П
3	Jahmere Tripp		24:38	5-9	1-1	2-2	1	1	2	3	3	13	3	1	4	0	0	2	П
4	Jaden Smith		14:40	0-1	0-1	0-2	1	3	4	4	1	0	0	0	0	1	0	-4	١.
13	Zach Riley		11:37	0-1	0-0	0-1	3	2	5	0	1	0	2	0	0	0	0	6	ı
8	Ryan Pettis		06:29	0-1	0-1	0-0	0	0	0	1	0	0	1	0	0	0	0	1	
Tear	n				•		0	3	3			0		0					l
Tota	ls			26-54	4-18	10-20	7	23	30	24	19	66	16	14	9	1	1	-19	l
							•			•			Te	echn	ical	Fou	ls::N	ONE	

							16011	ilicai i	Ouis	•••
	PSU	FORD	n :	2011	FORD					
Biggest lead	23 (2 nd 5:21)	0 /4St 20:00\			-	Period b	y Per	riod S		ı
	- (- ,	,	Turnovers	15	14		1st	2nd	TOT	
Best Scoring Run	9(1st 12:57)	7(2 nd 7:56)	Paint	44	38	2011			0.5	í
Lead Changes	()	Second Chance	21	8	PSU	42	43	85	
Times Tied	()	Fast Breaks	2	15	FORD	34	32	66	i
Time with Lead	39:48	00:00	Bench	24	30	FURD	34	32	00	

GAME 7: Clemson 75, Penn State 67

Nov. 26, 2024 - Sunshine Slam - Ocean Center - Daytona Beach, Fla.

	ison - 75		1	FG	3P	FT	Do	hou	nds	Eo	ule	_				Blo	cks		Shootin	na By D	ariod
												TP	AS	то	ST			+/-			
NO.	Name		Min	M-A	M-A	M-A	OR	DR	TOT	PF	FD					BS	BA		1st FG%	15-26	57.7%
0	Viktor Lakhin	F	22:38	2-7	0-1	2-2	2	4	6	3	3	6	0	5	2	1	1	2	3PT%	4-9	44.4%
4	lan Schieffelin	F	37:12	7-15	0-1	4-4	5	8	13	2	5	18	8	2	4	2	3	13	FT%	4-5	80%
7	Chauncey Wiggins	F	23:52	6-10	2-4	0-1	0	0	0	1	2	14	2	2	1	0	0	10	2 nd FG%	10-31	32.39
1	Chase Hunter	G	37:41	4-12	3-6	6-7	1	4	5	2	5	17	4	2	0	0	0	8	3PT%	5-10	50.09
11	Jaeden Zackery	G	33:46	2-4	2-2	2-2	0	0	0	3	2	8	1	1	0	0	1	11	FT%	12-15	80%
2	Dillon Hunter		22:39	0-3	0-2	2-4	1	4	5	3	2	2	0	1	0	0	0	2	GMFG%	25-57	43.99
10	Del Jones		16:38	4-6	2-3	0-0	0	1	1	0	0	10	2	0	0	0	0	-2	3PT%	9-19	47.49
14	Christian Reeves		05:35	0-0	0-0	0-0	0	1	1	1	0	0	0	0	0	0	0	-4	FT%	16-20	80.09
Tea	m			2	1	3			0		0					Dead B	all Rebo	unds: 1,			
Tota	als			25-57	9-19	16-20	11	23	34	15	19	75	17	13	7	3	5	8			

Penn St 67 Record: 6-1														cal	ONE					
enn	St 67	R	ecord:	6-1																
			FG	3P	FT	Re	bou	nds	Fo	uls	7.	3	то	от.	Blo	cks	+/-	Shootin	ng By Po	eriod
NO.	Name	Min	M-A	M-A	M-A	OR	DR	TOT	PF	FD	IP	AS	10	31	BS	BA	+/-	1st FG%	15-29	51.7%
14	Yanic Konan Niederhauser F	31:56	6-7	0-0	2-5	1	5	6	1	4	14	1	3	0	3	0	-7	3PT% FT%	1-10 5-7	10.0% 71.4%
24	Zach Hicks F	37:11	3-6	1-4	0-0	0	5	5	1	0	7	3	0	0	0	0	-4	2 nd FG%	11-27	40.7%
1	Ace Baldwin Jr. G	38:28	6-14	2-6	6-7	0	3	3	4	5	20	11	5	2	0	0	-8	3PT%	3-8	37.5%
4	Freddie Dilione V G	27:53	4-11	1-4	0-0	2	4	6	3	1	9	0	4	1	2	1	-1	FT%	6-8	75%
5	Puff Johnson G	14:13	2-6	0-2	0-0	1	1	2	4	2	4	0	0	0	0	1	-3	GMFG%	26-56	46.4%
15	Kachi Nzeh	07:12	1-2	0-0	0-0	0	0	0	2	0	2	0	0	0	0	0	-3	3PT%	4-18	22.2%
2	D'Marco Dunn	08:31	0-1	0-1	0-0	0	0	0	0	0	0	1	2	1	0	0	-2	FT%	11-15	73.3%
3	Nick Kern	29:28	4-8	0-0	3-3	2	4	6	3	3	11	2	1	1	0	1	-7	Dead B	all Rebo	unds: 1,
0	Jahvin Carter	03:35	0-1	0-1	0-0	0	0	0	0	0	0	0	0	0	0	0	-4			
7	Dominick Stewart	01:33	0-0	0-0	0-0	0	0	0	1	0	0	0	1	0	0	0	-1			
Tear	m					4	2	6			0		1		•					
Tota	als		26-56	4-18	11-15	10	24	34	19	15	67	18	17	5	5	3	-8			
												Te	chni	cal	Foul	s: N	ONE			

	CLEM	PSU
Biggest lead	8 (2 nd 0:00)	7 (1 st 4:17)
Best Scoring Run	9 (1 st 2:56)	9 (2 nd 10:30)
Lead Changes		7
Times Tied		7
Time with Lead	27:28	08:27

					, u.o.	
Points from	CLEM	PSU	Period b	y Pe	riod S	cori
Turnovers	16	9		1st	2nd	TC
Paint	30	38	a			
Second Chance	6	5	CLEM	38	37	7:
Fast Breaks	15	2	PSU	36	31	6
Bench	12	13	P50	36	31	b

GAME 8: Penn State 87, Buffalo 64

Dec. 1, 2024 - Bryce Jordan Center - University Park, Pa.

				FG	3P	FT	Re	hou	nds	Fο	ule					Rin	cks		Shoot	ing By Pe	riod
NO.	Name		Min	M-A	M-A	M-A				PF	-	TP	AS	то	ST	BS	BA	+/-	1st FG%	11-24	45.89
33	Tim Oboh	С	14:53	0-2	0-1	0-0	0	3	3	1	0	0	1	2	0	0	0	-9	3PT%	2-13	15.49
1	Noah Batchelor	G	33:15	2-5	1-3	2-3	0	3	3	1	1	7	2	3	1	0	0	-25	FT%	4-5	809
2	Ryan Sabol	G	36:15	5-14	5-12	4-4	0	3	3	0	1	19	3	2	1	0	1	-26	2 nd FG%	11-29	37.99
4	Anguan Boldin Jr.	G	17:43	2-5	0-2	0-0	2	1	3	0	1	4	2	0	0	0	0	-10	3PT%	5-14	35.79
5	Tyson Dunn	G	29:53	3-8	0-2	0-0	0	1	1	3	3	6	2	3	2	0	0	-18	FT%	9-11	81.89
8	Ben Michaels		23:38	3-8	1-5	2-2	1	2	3	3	1	9	1	0	1	0	0	-17	GM FG%	22-53	41.5
11	Bryson Wilson		17:07	0-1	0-0	2-2	0	2	2	4	2	2	1	1	0	1	1	-13	3PT%	7-27	25.9
14	Frederiks Meinarts		08:07	1-2	0-1	0-0	1	3	4	1	0	2	0	1	0	2	0	-5	FT%	13-16	81.39
22	Kavon Bradford		03:12	0-0	0-0	2-2	0	0	0	0	2	2	0	1	0	0	0	1	Dead	Ball Rebo	unds: 3
7	Brayden Jackson		11:23	5-7	0-1	1-2	1	1	2	2	1	11	0	0	0	0	0	0			
15	Sam Akot		01:42	0-0	0-0	0-0	0	0	0	1	0	0	0	0	1	0	0	3			
0	Omar Migues-Hibeljić		01:36	1-1	0-0	0-1	0	0	0	0	1	2	0	0	0	0	0	3			
9	Lloyd McVeigh		01:16	0-0	0-0	0-0	0	0	0	0	0	0	0	0	0	0	0	1			
ean	1		•	•	•		1	2	3			0		2							
Tota	s			22-53	7-27	13-16	6	21	27	16	13	64	12	15	6	3	2	-23			

										Τe	chn	ical I	Foul	s:Ja	ckso	n 2 nd	¹ 2:58			
enn	St 87	Re	cord: 7-	1																
			FG	3P	FT	Re	bou	nds	Fo	uls	Ŧ	AS	τ0	СТ	Blo	cks	+/-	Shooti	ing By Pe	e
NO.	Name	Min	M-A	M-A	M-A	OR	DR	TOT	PF	FD	IP	AS	10	31	BS	BA	+/-	1st FG%	16-35	
14	Yanic Konan Niederhauser F	25:42	12-16	1-2	2-3	0	3	3	2	3	27	1	1	0	1	0	21	3PT% FT%	3-12 3-4	
24	Zach Hicks F	30:07	1-2	1-1	2-4	1	3	4	2	1	5	3	2	0	0	0	27	2 nd FG%	19-27	
1	Ace Baldwin Jr. G	34:20	2-7	1-3	0-0	0	3	3	2	3	5	10	2	3	0	1	24	3PT%	6-9	
4	Freddie Dilione V G	20:30	6-13	4-9	0-0	0	0	0	2	0	16	4	0	0	0	0	13	FT%	5-9	
5	Puff Johnson G	22:23	4-5	0-1	1-2	2	6	8	1	2	9	0	1	1	0	0	11	GM FG%	35-62	
15	Kachi Nzeh	13:48	1-2	0-0	1-2	2	2	4	0	2	3	0	0	0	1	0	2	3PT%	9-21	
2	D'Marco Dunn	18:37	3-5	1-2	0-0	0	3	3	3	2	7	1	1	3	0	1	12	FT%	8-13	
3	Nick Kern	16:54	5-10	0-1	2-2	1	3	4	1	2	12	3	3	0	0	1	13		Ball Rebo	
7	Dominick Stewart	09:53	0-0	0-0	0-0	0	0	0	0	0	0	0	0	0	0	0	-4	Deau	Dall Nebu	•
0	Jahvin Carter	05:40	1-2	1-2	0-0	1	0	1	1	0	3	1	1	0	0	0	-1			
52	Hudson Ward	01:36	0-0	0-0	0-0	0	0	0	0	0	0	0	0	0	0	0	-3			
10	Joe Sedora	00:30	0-0	0-0	0-0	0	1	1	0	0	0	0	0	0	0	0	0			
Tear	n					2	1	3			0		0							
Tota	ils		35-62	9-21	8-13	9	25	34	14	15	87	23	11	7	2	3	23			

			Te	chnica	l Fouls:	Konar	Niede	rhauser	1 st 0:11
UB	PSU	Points from	UB	PSU	Period	by P	eriod S	Scorina	Ī
0 (1 st 20:00)	26 (2 nd 2:05)	Turnovers	12	23		,,			
8(2 nd 7:55)	12(2nd 3:26)	Paint	30	52					
	0	Second Chance	8	6	UB	28	36	64	
	1	Fast Breaks	8	12	DCII	20	40	07	
00:00	39:02	Bench	28	25	PSU	38	49	87	
	0 (1 st 20:00) 8(2 nd 7:55)	0 (1 st 20:00) 26 (2 nd 2:05) 8(2 nd 7:55) 12(2 nd 3:26) 0	0 (1st 20:00) 26 (2 nd 2:05) Turnovers 8(2 nd 7:55) 12(2 nd 3:26) Paint 0 Second Chance 1 Fast Breaks	UB PSU Points from UB 0 (1 st 20:00) 26 (2 ^{sd} 2:05) Turnovers 12 8(2 rd 7:55) 12(2 rd 3:26) Paint 30 0 Second Chance 8 1 Fast Breaks 8	UB PSU	UB	UB	UB	0 (1st 20.00) 26 (2st 2.05) Points from UB PSU Period by Period Scoring Rg. 2st 75.55) 12(2st 3.26) Paint 30 52 Second Chance 8 6 1 UB 28 36 64 PSU Period Scoring Paint 30 52 Second Chance 8 6 1 PSU

GAME 9: Penn State 81, #8/7 Purdue 70 Dec. 5, 2024 - Bryce Jordan Center - University Park, Pa.

-urai	ue - 70		He	cord: 7-								_			_						
				FG	3P	FT	Re	bou	nds	Fo	uls	TP	AS	то	ст	Blo	cks	+/-	Shooti	ng By Pe	eriod
NO.	Name		Min	M-A	M-A	M-A	OR	DR	TOT	PF	FD	11-	AS	10	31	BS	BA	+/-	1st FG%	8-20	40.0%
4	Trey Kaufman-Renn	F	28:42	5-8	1-1	4-7	1	1	2	3	4	15	2	7	1	0	0	-17	3PT%	2-9	22.2%
23	Camden Heide	F	20:16	0-2	0-1	0-0	0	3	3	0	0	0	0	1	3	0	0	-1	FT%	6-9	66.7%
2	Fletcher Loyer	G	27:42	3-10	1-4	8-8	0	4	4	0	4	15	2	5	1	0	2	-21	2 nd FG%	16-27	59.3%
3	Braden Smith	G	26:57	3-5	0-1	0-0	1	2	3	3	6	6	5	3	1	0	0	-16	3PT%	6-12	50.0%
5	Myles Colvin	G	21:31	2-3	2-3	0-0	0	1	1	3	0	6	1	2	1	0	0	4	FT%	8-10	80%
24	Gicarri Harris		18:08	2-5	1-3	0-0	1	1	2	1	0	5	2	1	0	0	0	-18	GM FG%	24-47	51.1%
1	Caleb Furst		07:35	1-1	0-0	0-0	0	0	0	3	1	2	0	1	0	0	0	-15	3PT%	8-21	38.1%
0	C.J. Cox		19:22	5-8	2-5	0-2	0	0	0	4	2	12	2	1	1	0	0	4	FT%	14-19	73.7%
34	Raleigh Burgess		12:32	2-4	0-2	0-0	1	1	2	1	1	4	0	0	1	0	0	-2	Dead	Ball Rebo	unds: 2,
44	Will Berg		10:05	0-0	0-0	0-0	0	4	4	3	0	0	0	0	0	0	0	14			
11	Brian Waddell		07:10	1-1	1-1	2-2	0	1	1	0	1	5	3	1	0	0	0	13			
Tear	n				•		3	2	5			0		2							
Tota	ls			24-47	8-21	14-19	7	20	27	22	19	70	17	24	9	0	2	-11			
											Т	echi	nical	Fou	ls:C	oach	2 nd	15:48			

Penn	St 81	Re	cord: 8-	1 (1-0)														
NO	Name	Min	FG M-A	3P M-A	FT M-A			inds TOT		uls	TP	AS	то	ST	Blo	cks BA	+/-	١Ī
NO.		IVIII	M-A	M-A	M-A	UH	DH	101	PF	Fυ	_	_			85	BA		H
14	Yanic Konan Niederhauser F	19:36	2-3	0-0	2-3	1	1	2	3	3	6	0	3	1	1	0	4	П
24	Zach Hicks F	30:36	3-6	2-5	3-4	0	3	3	2	3	11	1	1	1	1	0	3	H
1	Ace Baldwin Jr. G	28:40	2-5	1-3	12-12	1	1	2	4	7	17	6	5	0	0	0	26	ľ
4	Freddie Dilione V G	25:41	6-11	2-3	0-0	2	1	3	2	0	14	3	2	2	0	0	3	Н
5	Puff Johnson G	26:18	4-9	1-5	4-4	1	4	5	3	2	13	0	1	4	0	0	18	Ц
15	Kachi Nzeh	06:17	0-1	0-0	0-0	0	0	0	2	0	0	0	0	0	0	0	-13	H
2	D'Marco Dunn	19:02	1-3	1-2	3-4	1	1	2	2	2	6	1	2	3	0	0	18	П
3	Nick Kern	28:04	4-6	0-0	4-5	1	7	8	1	4	12	3	1	3	0	0	13	⊥
7	Dominick Stewart	04:26	0-1	0-0	0-0	0	1	1	1	0	0	0	1	0	0	0	-2	
0	Jahvin Carter	11:20	1-2	0-0	0-0	0	0	0	0	0	2	0	0	0	0	0	-15	
Tear	n					1	0	1			0		0					
Tota	ıls		23-47	7-18	28-32	8	19	27	20	21	81	14	16	14	2	0	11	

;	5	0	0	0	26	3PT%	4-12	33.39
1	2	2	0	0	3	FT%	17-19	89.59
)	1	4	0	0	18	GM FG%	23-47	48.99
1	0	0	0	0	-13	3PT%	7-18	38.99
	2	3	0	0	18	FT%	28-32	87.59
1	1	3	0	0	13		Ball Rebo	
)	1	0	0	0	-2	Dead	ball neod	unas. u
)	0	0	0	0	-15			

13-20 3-6 11-13

4-16 6-7 17-31 7-18 6-9 38-67 11-34

								-
	PUR	PSU	Points from	DUD	PSU			
Biggest lead	5 (481 47 40)	27 (2 nd 11:06)		_		Period	by P	er
	- , - ,	27 (2" 11:06)	Turnovers	10	32		1st	П
Best Scoring Run	9(2 nd 4:25)	11(1st 9:48)	Paint	26	26	5.15		T
Lead Changes		1	Second Chance	13	10	PUR	24	
Times Tied		2	Fast Breaks	11	14	PSU	40	T
Time with Lead	04:17	32:31	Bench	28	20	P50	40	

GAME 10: Rutgers 80, Penn State 76Dec. 10, 2024 - Jersey Mike's Arena - Piscataway, N.J.

				FG	3P	FT	Re	bou	nds	Fo	uls	_				Blo	cks		Shootii	ng By Pe	riod
NO.	Name		Min	M-A	M-A	M-A	OR	DR	тот	PF	FD	TP	AS	то	ST	BS	ВА	+/-	1 st FG%	14-38	36.8%
14	Yanic Konan Niederhau	iser F	16:30	2-4	0-0	0-0	2	3	5	3	2	4	0	0	0	1	2	3	3PT% FT%	4-9 1-2	44.4% 50%
24	Zach Hicks	F	34:19	6-12	6-10	2-2	0	6	6	3	1	20	3	0	2	0	0	1	2nd FG%	16-30	53.3%
1	Ace Baldwin Jr.	G	38:06	3-14	1-4	1-1	0	1	1	4	5	8	7	3	4	0	2	-3	3PT%	5-14	35.7%
4	Freddie Dilione V	G	32:20	6-12	1-3	1-1	0	1	1	2	1	14	3	0	1	0	2	-4	FT%	6-7	85.7%
5	Puff Johnson	G	25:45	3-7	0-4	3-4	0	4	4	2	2	9	0	1	1	0	0	4	GM FG%	30-68	44.1%
2	D'Marco Dunn		17:56	3-8	1-2	0-0	0	1	1	1	1	7	1	1	0	0	0	-6			
3	Nick Kern		22:17	5-8	0-0	0-0	0	7	7	4	1	10	1	1	0	1	1	0	3PT% FT%	9-23 7-9	39.1% 77.8%
15	Kachi Nzeh		12:47	2-3	0-0	0-1	1	3	4	3	1	4	0	0	1	1	0	-15			
Tean	n						3	0	3	H		0		0					Dead	Ball Rebo	.unas: u,
Tota	ls			30-68	9-23	7-9	6	26	32	22	14	76	15	6	9	3	7	-4			

Rutge	ers - 80		Re	cord: 6-	4 (1-1)																
				FG	3P	FT	Re	bοι	ınds	Fo	uls	TD	AS	τ0	СТ	Blo	cks	+/-	Shoo	ting By Pe	eriod
NO.	Name		Min	M-A	M-A	M-A	OR	DR	TOT	PF	FD	IP	AS	10	31	BS	BA	+/-	1 st FG%	16-33	48.5%
21	Emmanuel Ogbole	С	15:22	1-1	0-0	0-0	0	3	3	2	0	2	0	2	0	3	0	-3	3PT%	8-18	44.4%
1	Jamichael Davis	G	19:01	2-4	0-0	0-0	0	0	0	4	0	4	0	2	0	0	1	-3	FT%	8-10	80%
2	Dylan Harper	G	34:02	8-14	3-6	5-9	2	10	12	0	7	24	5	2	1	2	0	2	2 nd FG%	13-27	48.1%
4	Ace Bailey	G	31:33	6-14	0-4	3-5	4	11	15	2	4	15	0	3	1	2	0	6	3PT%	0-4	0.0%
25	Jeremiah Williams	G	28:41	3-9	1-2	1-3	1	2	3	2	3	8	4	2	0	0	1	3	FT%	6-15	40%
0	Jordan Derkack		24:14	2-4	0-1	5-8	0	2	2	4	6	9	3	3	0	0	0	1	GM FG%	29-60	48.3%
23	PJ Hayes		14:42	2-6	2-5	0-0	2	1	3	0	0	6	1	0	0	0	1	8	3PT%	8-22	36.4%
24	Lathan Sommerville		22:27	3-4	0-0	0-0	2	2	4	0	2	6	4	0	0	0	0	7	FT%	14-25	56.0%
5	Tyson Acuff		09:58	2-4	2-4	0-0	0	0	0	0	0	6	0	0	0	0	0	-1	Dea	d Ball Rebo	ounds: 4, 0
Tear	n						1	3	4			0		0							
Tota	do			20.60	0 22	14.05	10	24	46	14	22	90	17	1.4	2	7	9	4			

	PSU	RUT	Points from	DCII	RUT				
Biggest lead	ead 5 (1st 17:55) 17 (2 nd 19				nui	Period	by P	eriod S	coring
	. ,	,	Turnovers	12	7		1st	2nd	TOT
Best Scoring Run	8(2 nd 13:16)	11(1 st 14:00)	Paint	34	42				
Lead Changes		1	Second Chance	8	22	PSU	33	43	76
Times Tied		2	Fast Breaks	10	10	RUT	48	32	80
Time with Lead	02:51	34:11	Bench	21	27	nui	+0	32	30

GAME 11: Penn State 99, Coppin State 51 Dec. 14, 2024 - Bryce Jordan Center - University Park, Pa.

			FG	3P	FT	Re	bou	nds	Fo	uls				~=	Blo	cks	,	Shootii	ng By Pe	riod
NO.	Name	Min	M-A	M-A	M-A	OR	DR	TOT	PF	FD	IP	AS	то	51	BS	BA	+/-	1st FG%	9-32	28.1%
4	Khali Horton	12:19	1-3	0-2	0-0	0	0	0	1	0	2	1	1	0	0	0	-21	3PT%	1-7	14.3%
12	Peter Oduro	23:02	7-9	1-1	0-0	0	2	2	4	0	15	0	0	1	0	1	-24	FT%	2-3	66.7%
2	Toby Nnadozie 0	26:24	4-11	1-3	1-2	0	2	2	3	2	10	1	3	2	0	1	-38	2 nd FG%	13-30	43.3%
3	Cam'Ron Brown 0	25:41	1-6	0-0	0-0	1	3	4	4	2	2	4	4	0	1	0	-24	3PT%	2-7	28.6%
10	Camaren Sparrow 0	22:26	3-9	0-2	1-2	2	2	4	1	1	7	3	5	2	0	3	-30	FT%	2-3	66.7%
6	Julius Ellerbe III	31:39	0-5	0-2	2-2	0	8	8	0	2	2	5	4	0	0	0	-34	GM FG%	22-62	35.5%
13	Jonathan Dunn	21:47	5-11	0-0	0-0	0	3	3	2	2	10	1	0	1	0	3	-25	3PT%	3-14	21.4%
20	Darius Leonard	14:17	1-2	1-1	0-0	2	0	2	2	0	3	0	0	1	0	0	-13	FT%	4-6	66.7%
0	Zahree Harrison	22:25	0-6	0-3	0-0	0	0	0	1	2	0	0	1	0	0	0	-31	Dead	Ball Rebo	unds: 1,
Tear	n			•		1	2	3			0		0							
Tota	ls		22-62	3-14	4-6	6	22	28	18	11	51	15	18	7	1	8	-48			

Penn	St 99	Re	cord: 9	-2										· ·		s::N	J.1L
			FG	3P	FT	Re	bou	ınds	Fo	uls	TP	40	то	СТ	Blo	cks	
NO.	Name	Min	M-A	M-A	M-A	OR	DR	TOT	PF	FD	IP	AS	10	31	BS	BA	+/-
14	Yanic Konan Niederhauser	17:46	6-9	0-1	2-3	1	5	6	2	5	14	0	3	0	2	0	20
24	Zach Hicks	21:03	2-8	2-8	0-0	1	4	5	2	1	6	1	1	0	0	0	26
1	Ace Baldwin Jr. 0	30:16	4-7	1-4	2-2	0	5	5	1	2	11	16	4	2	0	0	37
4	Freddie Dilione V	18:36	4-8	1-4	0-0	0	3	3	0	0	9	7	0	2	1	0	19
5	Puff Johnson (17:35	5-7	0-1	2-2	3	5	8	1	2	12	0	0	1	0	0	17
15	Kachi Nzeh	17:36	2-2	0-0	2-2	1	2	3	1	2	6	0	1	0	2	0	23
2	D'Marco Dunn	21:24	4-8	2-6	0-0	0	0	0	3	1	10	0	1	0	1	0	29
3	Nick Kern	17:18	4-4	0-0	4-6	1	5	6	0	4	12	2	1	1	0	0	24
7	Dominick Stewart	19:39	4-9	2-7	0-0	1	1	2	0	0	10	2	1	1	1	0	22
0	Jahvin Carter	10:46	3-5	3-3	0-1	0	1	-1	1	1	9	2	1	0	0	1	11
52	Hudson Ward	05:07	0-0	0-0	0-0	1	2	3	0	0	0	1	0	0	1	0	7
10	Joe Sedora	02:54	0-0	0-0	0-0	0	1	1	0	0	0	0	0	0	0	0	5
Tear	n					1	1	2			0		0				
Tota	ls		38-67	11-34	12-16	10	35	45	11	18	99	31	13	7	8	1	48

							16	CIIIIICa	i rouis.	٠
	CSU	PSU	D. 1. 1. 1.	0011	2011					
Biggest lead	0 (48) 00 00)	to cond o say	Points from	CSU	PSU	Period	by P	eriod S	Scoring	ı
biggest leau	0 (15.20:00)	48 (2.51)	Turnovers	11	27		1st	2nd	TOT	ı
Best Scoring Run	5(1st 4:00)	20(1st 11:26)	Paint	28	52					ı
Lead Changes		0	Second Chance	6	9	CSU	21	30	51	ı
Times Tied		0	Fast Breaks	10	21	PSU	52	47	99	ı
Time with Lead	00:00	39:31	Bench	15	47	P50	52	4/	99	ı

GAME 12: Penn State 75, Drexel 64

Dec. 21, 2024 - Wells Fargo Center - Philadelphia, Pa.

				FG	3P	FT	Re	bou	ınds	Fo	uls		••		~=	Blo	cks	,	Shoot	ing By Pe	eriod
NO.	Name		Min	M-A	M-A	M-A	OR	DR	тот	PF	FD	TP	AS	10	ST	BS	ВА	+/-	1st FG%	15-37	40.59
14	Yanic Konan Niederhause	er_	29:09	7-13	0-0	4-5	3	3	6	1	3	18	0	0	2	3	2	3	3PT%	0-6	0.09
24	Zach Hicks	F	35:49	2-6	1-4	3-3	1	5	6	4	2	8	6	1	4	0	1	10	FT%	7-7	100
1	Ace Baldwin Jr.		28:18	5-12	1-4	4-4	1	1	2	3	6	15	6	2	1	0	0	11	2 nd FG% 3PT%	14-31 3-8	45.2 37.5
4	Freddie Dilione V	G	20:38	4-11	0-1	0-0	2	0	2	2	0	8	2	2	0	0	1	4	3P1% FT%	3-8 7-8	87.5
5	Puff Johnson	G	34:52	4-9	1-3	2-2	6	4	10	0	1	11	0	1	1	0	0	1	GM FG%	29-68	42.6
2	D'Marco Dunn		11:35	0-4	0-2	0-0	0	0	0	1	0	0	0	0	0	0	0	3	3PT%	3-14	21.4
3	Nick Kern		24:21	6-10	0-0	1-1	1	2	3	4	2	13	2	2	0	0	0	15	FT%	14-15	93.3
15	Kachi Nzeh		10:51	1-2	0-0	0-0	2	3	5	0	0	2	0	0	0	1	1	9		Ball Rebo	
0	Jahvin Carter		04:27	0-1	0-0	0-0	0	0	0	0	0	0	0	0	0	0	1	-1	Dead	Dall Nebb	unus: c
Tear	n						3	3	6			0		0							
Tota	ls			29-68	3-14	14-15	19	21	40	15	14	75	16	8	8	4	6	11			

rexe	I - 64		Re	cord: 8-5	_	_				_		_									
				FG	3P	FT	Re	bou	ınds	Fo	uls	ТР	46	то	ςт	Blo	cks	+/-	Shooti	ng By Pe	eriod
NO.	Name		Min	M-A	M-A	M-A	OR	DR	TOT	PF	FD		~5		٥.	BS	BA	T/-	1st FG%	13-29	44.8%
1	Victor Panov	Т	19:38	1-4	0-3	2-2	1	1	2	2	1	4	1	1	1	0	0	4	3PT%	2-13	15.4%
15	Cole Hargrove	F	26:49	3-3	0-0	0-0	0	3	3	2	0	6	2	1	0	2	0	-12	FT%	1-2	50%
5	Kobe MaGee	G	21:52	3-8	2-6	0-1	0	1	1	1	3	8	3	1	2	0	1	-14	2 nd FG%	13-27	48.1%
11	Jason Drake	G	21:47	4-8	0-1	0-0	1	3	4	1	2	8	2	2	1	0	0	2	3PT%	3-10	30.0%
23	Yame Butler	G	36:47	8-15	0-5	0-0	3	4	7	1	2	16	3	1	2	0	0	-1	FT%	6-7	85.7%
0	Horace Simmons		04:03	0-2	0-0	0-0	0	0	0	1	0	0	0	0	0	0	1	-8	GM FG%	26-56	46.4%
4	Shane Blakeney		20:47	0-3	0-2	0-0	0	3	3	0	1	0	3	0	0	0	1	-14	3PT%	5-23	21.7%
2	Josh Reed		03:59	0-0	0-0	0-0	0	0	0	1	0	0	0	0	0	0	0	-9	FT%	7-9	77.8%
33	Ralph Akuta		11:47	2-2	0-0	0-0	0	1	1	1	1	4	0	0	0	3	0	0	Dead	Ball Rebo	ounds: 1.
3	Kevon Vanderhorst		16:54	4-6	2-3	4-4	2	0	2	1	4	14	2	3	0	0	1	0			
22	Villiam Garcia Adsten		14:14	1-5	1-3	1-2	2	3	5	3	1	4	0	2	0	1	0	-4			
6	Clem Edomwonyin		01:24	0-0	0-0	0-0	0	0	0	0	0	0	0	0	0	0	0	1			
Tean	n						1	2	3			0		2							
Tota	ls			26-56	5-23	7-9	10	21	31	14	15	64	16	13	6	6	4	-11			
				•						•			T	echr	nical	Fou	ls::N	IONE			
	PSI		Dre	vol																	

	PSU	Drexel							
Biggest lead	13 (2 nd 15:08)	7 (48] 4 4 07)	Points from		Drexel	Period b	y Pe	riod S	coring
	- ()	, ,	Tuttiovers	12	8		1st	2nd	TOT
Best Scoring Run	9(1st 1:24)	5(2 nd 17:46)	Paint	46	26	2011	07		75
Lead Changes	3		Second Chance	16	12	PSU	37	38	75
Times Tied	1		Fast Breaks	17	9	Dunnel	29	35	64
Time with Lead	29:47	08:06	Bench	15	22	Drexel	29	33	64

PAGE 28 | GAME 15 | PENN STATE VS. INDIANA AT THE PALESTRA

GAME 13: Penn State 86, Penn 66Dec. 29, 2024 - Bryce Jordan Center - University Park, Pa.

Penn	- 66		Re	cord: 4	9																	
				FG	3P	FT	Re	bou	nds	Fo	uls	Ŧ	2	то	СТ	Blo	cks	+/-		Shootir	ng By Pe	riod
NO.	Name		Min	M-A	M-A	M-A	OR	DR	тот	PF	FD	IP	AS	10	31	BS	BA	+/-	1 st	FG%	10-30	33.3%
15	Bradyn Foster	F	15:48	4-5	0-1	0-0	1	2	3	2	1	8	1	2	2	1	0	-5		3PT%	5-18	27.8%
13	Nick Spinoso	С	29:39	5-12	1-1	2-2	2	6	8	3	3	13	4	9	2	1	2	-9		FT%	6-6	100%
0	AJ Levine	G	30:47	1-6	1-6	2-2	0	3	3	4	2	5	3	2	2	1	0	-19	2 nd	FG%	12-27	44.4%
7	Michael Zanoni	G	34:00	8-13	7-12	4-4	1	5	6	3	3	27	0	0	1	0	0	-14		3PT%	6-15	40.0%
11	Sam Brown	G	21:37	1-2	0-1	0-0	1	1	2	5	0	2	3	0	0	0	0	-5		FT%	5-6	83.3%
40	George Smith		18:44	1-6	0-4	1-1	0	1	1	1	1	3	3	0	0	0	0	-14	GM	FG%	22-57	38.6%
25	Augustus Gerhart		08:27	0-1	0-0	0-0	1	1	2	3	0	0	0	0	0	1	0	-16		3PT%	11-33	33.3%
2	Dylan Williams		15:23	0-3	0-1	0-0	0	0	0	1	1	0	3	1	0	0	0	-8		FT%	11-12	91.7%
35	Niklas Polonowski		23:41	2-9	2-7	2-3	0	2	2	1	1	8	0	1	0	0	0	-15		Dead	Ball Rebo	unds: 1, 0
33	Michelangelo Oberti		01:54	0-0	0-0	0-0	0	1	1	1	0	0	0	0	0	0	0	5				
Tear	m						1	0	1			0		2								
Tota	ils			22-57	11-33	11-12	7	22	29	24	12	66	17	17	7	4	2	-20				

Tack	nnica	IE۵	ule:	7anoni	1St7-29

Shooting By Period

st FG% 12:32 37.5%
3PT% 0-9 0.0%
ff FG% 18:34 52.9%
3PT% 4-9 44.4%
FT% 12:14 85.7%
3PT% 4-18 22.2%
FT% 22:26 84.6%
Dead Ball Rebounds: 4,1

Totals

			FG	3P	FT	Re	hou	ınds	Fο	ule					Rin	cks	
NO.	Name	Min	M-A	M-A	M-A	-			PF		TP	AS	то	ST	BS	BA	+
14	Yanic Konan Niederhauser	28:27	7-12	0-0	5-6	6	9	15	3	4	19	0	0	1	2	1	1
24	Zach Hicks F	21:47	2-8	0-4	0-0	2	1	3	1	2	4	0	0	0	0	1	2
1	Ace Baldwin Jr. G	36:58	5-13	1-4	12-12	0	4	4	0	5	23	10	2	1	0	1	2
4	Freddie Dilione V G	18:23	5-7	1-2	0-1	1	4	5	1	1	11	0	3	2	0	0	1
5	Puff Johnson G	29:28	4-8	1-4	2-3	3	0	3	1	6	11	3	0	1	0	0	1
15	Kachi Nzeh	09:39	0-0	0-0	0-0	0	2	2	1	1	0	0	0	0	0	0	
2	D'Marco Dunn	11:45	0-3	0-1	0-0	0	0	0	2	0	0	0	0	0	0	0	
3	Nick Kern	27:54	6-11	0-0	1-2	0	3	3	1	3	13	2	0	0	0	1	3
7	Dominick Stewart	07:41	0-2	0-2	0-0	0	1	1	1	0	0	2	2	2	0	0	
0	Jahvin Carter	03:02	1-2	1-1	0-0	0	2	2	1	0	3	0	1	0	0	0	
52	Hudson Ward	03:02	0-0	0-0	0-0	0	0	0	0	0	0	0	0	0	0	0	-
10	Joe Sedora	01:54	0-0	0-0	2-2	0	0	0	0	1	2	0	0	0	0	0	
Tean	n					2	1	3			0		0				
Tota	ls		30-66	4-18	22-26	14	27	41	12	23	86	17	8	7	2	4	2

						reci	inicai	rouis:
PENN	PSU	Points from	PENN	PSU	Dariad h	v Do	rind S	corina
3 (1st 7:33)	26 (2 nd 2:24)		6	19	i Griou D	-	_	TOT
6(1st 14:32)	11(2 nd 6:29)	Paint	20	52				
	8	Second Chance	0	14	PENN	31	35	66
	7	Fast Breaks	9	19	DCII	0.4		86
02:55	34:48	Bench	11	18	P50	34	52	80
	3 (1 st 7:33) 6(1 st 14:32)	3 (1 st 7:33) 26 (2 nd 2:24) 6(1 st 14:32) 11(2 nd 6:29) 8 7	3 (1st 7:33) 26 (2 nd 2:24) Turnovers 6(1 st 14:32) 11(2 nd 6:29) Paint 8 Paint Second Chance 7 Fast Breaks	3 (1st 7:33) 26 (2nd 2:24) Turnovers 6 (6(st 14:32) 11(2nd 6:29) Paint 20 Second Chance 0 Fast Breaks 9	3 (1st 7:33) 26 (2nd 2:24) Turnovers 6 19 6(1st 14:32) 11(2nd 6:29) Paint 20 52 Second Chance 0 14 7 Fast Breaks 9 19	3 (18 7.33) 26 (2 nd 2.24)	PSIV PSIV 3 (1 st 7:33) 26 (2 rd 2:24) Turmovers 6 19 1st 6 19 6 19 6 19 19 19	3 (1 st 7-33) 26 (2 rd 2-24) Throwers 6 19 Peint 19 Pei

GAME 14: Penn State 84, Northwestern 80 Jan. 2, 2025 - Bryce Jordan Center - University Park, Pa.

				FG	3P	FT	Re	bou	nds	Fo	uls		••	то	~=	Blo	cks		
NO.	Name		Min	M-A	M-A	M-A	OR	DR	тот	PF	FD	IP	AS	10	SI	BS	ВА	+/-	1 st
2	Nick Martinelli	F	38:41	5-13	0-3	8-10	2	3	5	2	6	18	2	3	1	0	3	-5	
34	Matthew Nicholson	С	25:33	2-4	0-0	2-3	3	4	7	3	2	6	1	1	1	2	0	1	
1	Jalen Leach	G	24:18	2-5	0-2	4-4	2	0	2	4	1	8	3	5	3	0	1	-6	2 nd
3	Ty Berry	G	14:13	1-6	1-6	0-0	0	1	1	4	0	3	1	0	0	0	0	-8	
13	Brooks Barnhizer	G	36:05	8-16	1-2	3-3	5	6	11	4	4	20	8	4	3	1	1	-6	
20	Justin Mullins		18:06	3-5	0-1	1-1	0	0	0	4	1	7	1	0	0	0	0	12	GM
24	K.J. Windham		20:32	3-5	2-4	0-0	1	0	1	2	2	8	2	1	0	1	0	-5	
33	Luke Hunger		13:23	1-2	0-0	0-0	0	1	1	3	0	2	1	1	0	0	0	-8	
44	Angelo Ciaravino		09:08	3-5	2-4	0-0	0	1	1	4	0	8	0	0	1	0	0	5	
Tean	n						3	1	4			0		1					
Tota	ls			28-61	6-22	18-21	16	17	33	30	16	80	19	16	9	4	5	-4	

/-		Shooti	ng By Pe	riod
	1 st	FG%	12-28	42.9%
5		3PT%	4-15	26.7%
1		FT%	6-7	85.7%
6	2 nd	FG%	16-33	48.5%
В		3PT%	2-7	28.6%
6		FT%	12-14	85.7%
2	GM	FG%	28-61	45.9%
5		3PT%	6-22	27.3%
8		FT%	18-21	85.7%
5		Dead	Ball Rebo	unds: 1, 0

													•					٠
Penn	St 84		Re	cord: 12	-2 (2-1)												
				FG	3P	FT	Re	bou	ınds	Fo	uls	TP	40	то	ст	Blo	cks	+/-
NO.	Name		Min	M-A	M-A	M-A	OR	DR	TOT	PF	FD	11-	AS	10	31	BS	BA	+/-
14	Yanic Konan Niederhause	٦	28:14	3-7	0-0	3-5	3	6	9	1	3	9	1	2	0	3	0	5
24	Zach Hicks	F	26:44	5-8	3-6	7-9	1	2	3	3	5	20	1	0	0	0	1	3
1	Ace Baldwin Jr.	G	40:00	1-7	0-4	15-16	1	0	1	1	8	17	7	6	5	0	1	4
4	Freddie Dilione V	G	26:18	5-9	0-2	0-0	0	2	2	3	2	10	2	3	2	1	0	-1
5	Puff Johnson	G	20:49	2-3	0-1	7-8	2	1	3	4	6	11	0	1	1	0	0	-5
2	D'Marco Dunn		24:45	3-6	1-2	1-1	1	3	4	1	1	8	0	1	0	1	1	12
3	Nick Kern		23:05	3-4	0-0	3-4	0	4	4	4	4	9	2	2	1	0	1	-2
8	Miles Goodman		09:23	0-0	0-0	0-2	0	1	1	0	1	0	0	1	0	0	0	6
0	Jahvin Carter		00:41	0-0	0-0	0-0	0	0	0	0	0	0	0	0	0	0	0	-2

22-44 4-15 36-45 9 19 28 17 30 84 13 17 9 5 4 4

_	Shoot	ing By Pe	eriod
1	1 st FG%	11-21	52.4%
1	3PT%	2-6	33.3%
1	FT%	13-17	76.5%
ı	2 nd FG%	11-23	47.8%
1	3PT%	2-9	22.2%
П	FT%	23-28	82.1%
	GM FG%	22-44	50.0%
	3PT%	4-15	26.7%
ı	FT%	36-45	80.0%
1	Dead	Ball Rebo	ounds: 5, 0
ш			

						Tech	nnical	Fouls	:Dilione \
	NU	PSU	Points from	NU	PSU	_			
Biggest lead	5 (1 st 8:20)	8 (1 st 16:54)	Turnovers	19	18	Period	, ,		
Best Scoring Run	0/1St 10:04)	0(18[4:20)	Paint	38	36		1st	2nd	TOT
Lead Changes	, ,	14	Second Chance		15	NU	34	46	80
Times Tied		14	Fast Breaks	10	16				
		11		_	10	PSU	37	47	84
Time with Lead	09:57	25:12	Bench	25	17				



2024-25 Penn St. Men's Basketball Season Schedule/Results & Leaders All games

Page 1/1 as of Jan 03, 2025

Game Records

Record	Overall	Home	Away	Neutral
ALL GAMES	12-2	9-0	1-1	2-1
CONFERENCE	2-1	2-0	0-1	0-0
NON-CONFERENCE	10-1	7-0	1-0	2-1

Team Results

Team Nesa						
Date	Opponent		Score	Att.	High Points	High Rebounds
11/04/2024	Binghamton	W	108-66	7687	(22) HICKS, Zach	(7) HICKS, Zach
						(7) KONAN NIEDERHAUSER, Yanic
11/08/2024	UMBC	W	103-54	7353	(18) KONAN NIEDERHAUSER, Yanic	(9) KONAN NIEDERHAUSER, Yanic
11/12/2024	Saint Francis	W	92-62	6626	(20) JOHNSON, Puff	(7) KONAN NIEDERHAUSER, Yanic
11/15/2024	vs Virginia Tech	W	86-64	4868	(19) BALDWIN JR., Ace	(5) HICKS, Zach
					(19) HICKS, Zach	(5) DILIONE V, Freddie
11/20/2024	Purdue Fort Wayne	W	102-89	6547	(25) BALDWIN JR., Ace	(10) KONAN NIEDERHAUSER, Yanic
11/25/2024	vs Fordham	W	85-66	0	(20) KERN, Nick	(13) KERN, Nick
11/26/2024	vs Clemson	L	67-75	0	(20) BALDWIN JR., Ace	(6) KERN, Nick
						(6) KONAN NIEDERHAUSER, Yanic
						(6) DILIONE V, Freddie
12/01/2024	Buffalo	W	87-64	7214	(27) KONAN NIEDERHAUSER, Yanic	(8) JOHNSON, Puff
12/05/2024	Purdue	W	81-70	8802	(17) BALDWIN JR., Ace	(8) KERN, Nick
12/10/2024	at Rutgers	L	76-80	8000	(20) HICKS, Zach	(7) KERN, Nick
12/14/2024	Coppin St.	W	99-51	6557	(14) KONAN NIEDERHAUSER, Yanic	(8) JOHNSON, Puff
12/21/2024	at Drexel	W	75-64	2312	(18) KONAN NIEDERHAUSER, Yanic	(10) JOHNSON, Puff
12/29/2024	Penn	W	86-66	7862	(23) BALDWIN JR., Ace	(15) KONAN NIEDERHAUSER, Yanic
01/02/2025	Northwestern	W	84-80	5579	(20) HICKS, Zach	(9) KONAN NIEDERHAUSER, Yanic

Attendance Summary

	Games	Attend	Avg/Game
Home	9	64227	7136
Away	2	10312	5156
Neutral	3	4868	1623
Total	14	79407	5672



2024-25 Penn St. Men's Basketball **Team Game-by-Game** All games

Page 1/1 as of Jan 03, 2025

	Total 3-Pointers Free throws Rebounds				;															
Opponent	Date	Score		FG-FGA	PCT	3FG-3FGA	PCT	FT-FTA	PCT	OFF	DEF	тот	AVG	PF	Α	то	BLK	STL	PTS	AVG
Binghamton	11/04/2024	108-66	W	35-69	.507	13-31	.419	25-32	.781	16	25	41	41.0	17	17	5	7	16	108	108.0
UMBC	11/08/2024	103-54	W	37-67	.552	10-23	.435	19-29	.655	10	40	50	45.5	13	21	11	8	12	103	105.5
Saint Francis	11/12/2024	92-62	W	34-69	.493	9-27	.333	15-20	.750	12	28	40	43.7	17	19	15	3	17	92	101.0
vs Virginia Tech	11/15/2024	86-64	W	28-55	.509	8-22	.364	22-30	.733	7	19	26	39.3	22	16	12	3	16	86	97.3
Purdue Fort Wayne	11/20/2024	102-89	W	34-61	.557	11-25	.440	23-30	.767	17	22	39	39.2	18	25	13	8	8	102	98.2
vs Fordham	11/25/2024	85-66	W	30-57	.526	5-14	.357	20-32	.625	12	26	38	39.0	19	13	12	1	5	85	96.0
vs Clemson	11/26/2024	67-75	L	26-56	.464	4-18	.222	11-15	.733	10	24	34	38.3	19	18	17	5	5	67	91.9
Buffalo	12/01/2024	87-64	W	35-62	.565	9-21	.429	8-13	.615	9	25	34	37.8	14	23	11	2	7	87	91.3
Purdue	12/05/2024	81-70	W	23-47	.489	7-18	.389	28-32	.875	8	19	27	36.6	20	14	16	2	14	81	90.1
at Rutgers	12/10/2024	76-80	L	30-68	.441	9-23	.391	7-9	.778	6	26	32	36.1	22	15	6	3	9	76	88.7
Coppin St.	12/14/2024	99-51	W	38-67	.567	11-34	.324	12-16	.750	10	35	45	36.9	11	31	13	8	7	99	89.6
at Drexel	12/21/2024	75-64	W	29-68	.426	3-14	.214	14-15	.933	19	21	40	37.2	15	16	8	4	8	75	88.4
Penn	12/29/2024	86-66	W	30-66	.455	4-18	.222	22-26	.846	14	27	41	37.5	12	17	8	2	7	86	88.2
Northwestern	01/02/2025	84-80	W	22-44	.500	4-15	.267	36-45	.800	9	19	28	36.8	17	13	17	5	9	84	87.9
Total		1231		431-856	.504	107-303	.353	262-344	.762	159	356	515	36.8	236	258	164	61	140	1231	87.9
Opponents		951		340-802	.424	102-319	.320	169-239	.707	138	313	451	32.2	298	212	240	41	96	951	67.9

Penn St. Averages

Games Played	Points/ game	FG Pct	3FG Pct	FT Pct	Rebounds/ game	Assists/ game	Turnovers/ game	Assist/Turnover ratio	Steals/ game	Blocks/ game
14	87.9	50.4	35.3	76.2	36.8	18.4	11.7	1.6	10.0	4.4



2024-25 Penn St. Men's Basketball **Team High/Low Analysis** All games

Page 1/4 as of Jan 03, 2025

Penn St. - Game Highs

Penn St Game Highs			
POINTS	108		Binghamton (11/04/2024)
	103		UMBC (11/08/2024)
	102		Purdue Fort Wayne (11/20/2024)
	99		Coppin St. (12/14/2024)
	92		Saint Francis (11/12/2024)
FIELD GOALS MADE	38		Coppin St. (12/14/2024)
	37		UMBC (11/08/2024)
FIELD GOAL ATTEMPTS	69		Saint Francis (11/12/2024)
	69		Binghamton (11/04/2024)
FIELD GOAL PERCENTAGE	.567	(38-67)	Coppin St. (12/14/2024)
	.565	(35-62)	Buffalo (12/01/2024)
3 PT FG MADE	13		Binghamton (11/04/2024)
	11		Coppin St. (12/14/2024)
	11		Purdue Fort Wayne (11/20/2024)
3 PT FG ATTEMPTS	34		Coppin St. (12/14/2024)
	31		Binghamton (11/04/2024)
3 PT FG PERCENTAGE	.440	(11-25)	Purdue Fort Wayne (11/20/2024)
	.435	(10-23)	UMBC (11/08/2024)
FREE THROWS MADE	36		Northwestern (01/02/2025)
	28		Purdue (12/05/2024)
FREE THROW ATTEMPTS	45		Northwestern (01/02/2025)
	32		Purdue (12/05/2024)
	32		vs Fordham (N) (11/25/2024)
	32		Binghamton (11/04/2024)
FREE THROW PERCENTAGE	.933	(14-15)	at Drexel (12/21/2024)
	.875	(28-32)	Purdue (12/05/2024)
REBOUNDS	50		UMBC (11/08/2024)
	45		Coppin St. (12/14/2024)
ASSISTS	31		Coppin St. (12/14/2024)
	25		Purdue Fort Wayne (11/20/2024)
STEALS	17		Saint Francis (11/12/2024)
	16		vs Virginia Tech (N) (11/15/2024)
	16		Binghamton (11/04/2024)
BLOCKED SHOTS	8		Coppin St. (12/14/2024)
	8		Purdue Fort Wayne (11/20/2024)
	8		UMBC (11/08/2024)
TURNOVERS	17		Northwestern (01/02/2025)
	17		vs Clemson (N) (11/26/2024)
FOULS	22		at Rutgers (12/10/2024)
	22		vs Virginia Tech (N) (11/15/2024)



2024-25 Penn St. Men's Basketball Team High/Low Analysis All games

Page 2/4 as of Jan 03, 2025

Opponent - Game Highs

Opponent - Game Highs			
POINTS	89		Purdue Fort Wayne (11/20/2024)
	80		Northwestern (01/02/2025)
	80		at Rutgers (12/10/2024)
	75		vs Clemson (N) (11/26/2024)
	70		Purdue (12/05/2024)
FIELD GOALS MADE	31		Purdue Fort Wayne (11/20/2024)
	29		at Rutgers (12/10/2024)
FIELD GOAL ATTEMPTS	70		Purdue Fort Wayne (11/20/2024)
	65		UMBC (11/08/2024)
FIELD GOAL PERCENTAGE	.511	(24-47)	Purdue (12/05/2024)
	.483	(29-60)	at Rutgers (12/10/2024)
3 PT FG MADE	12		Purdue Fort Wayne (11/20/2024)
	11		Penn (12/29/2024)
3 PT FG ATTEMPTS	33		Penn (12/29/2024)
	31		Saint Francis (11/12/2024)
3 PT FG PERCENTAGE	.474	(9-19)	vs Clemson (N) (11/26/2024)
	.429	(12-28)	Purdue Fort Wayne (11/20/2024)
FREE THROWS MADE	19		vs Virginia Tech (N) (11/15/2024)
	18		Northwestern (01/02/2025)
FREE THROW ATTEMPTS	26		vs Virginia Tech (N) (11/15/2024)
	25		at Rutgers (12/10/2024)
FREE THROW PERCENTAGE	.917	(11-12)	Penn (12/29/2024)
	.857	(18-21)	Northwestern (01/02/2025)
REBOUNDS	46		at Rutgers (12/10/2024)
	35		UMBC (11/08/2024)
ASSISTS	19		Northwestern (01/02/2025)
	17		Penn (12/29/2024)
	17		at Rutgers (12/10/2024)
	17		Purdue (12/05/2024)
	17		vs Clemson (N) (11/26/2024)
STEALS	10		Saint Francis (11/12/2024)
	10		UMBC (11/08/2024)
BLOCKED SHOTS	7		at Rutgers (12/10/2024)
	6		at Drexel (12/21/2024)
TURNOVERS	24		Purdue (12/05/2024)
	24		vs Virginia Tech (N) (11/15/2024)
	24		Saint Francis (11/12/2024)
FOULS	30		Northwestern (01/02/2025)
	28		vs Virginia Tech (N) (11/15/2024)



2024-25 Penn St. Men's Basketball **Player Highs Analysis** All games

Page 1/3 as of Jan 03, 2025

Individual Cama Highs

Penn St Individual Game Highs			
POINTS	27		Yanic Konan Niederhauser vs Buffalo (12/01/2024)
	25		Ace Baldwin Jr. vs Purdue Fort Wayne (11/20/2024)
	23		Ace Baldwin Jr. vs Penn (12/29/2024)
	22		Zach Hicks vs Binghamton (11/04/2024)
	20		Zach Hicks vs Northwestern (01/02/2025)
	20		Zach Hicks at Rutgers (12/10/2024)
	20		Ace Baldwin Jr. vs Clemson (N) (11/26/2024)
	20		Nick Kern vs Fordham (N) (11/25/2024)
	20		Puff Johnson vs Saint Francis (11/12/2024)
FIELD GOALS MADE	12		Yanic Konan Niederhauser vs Buffalo (12/01/2024)
	9		Nick Kern vs Fordham (N) (11/25/2024)
	9		Zach Hicks vs Binghamton (11/04/2024)
FIELD GOAL ATTEMPTS	16		Yanic Konan Niederhauser vs Buffalo (12/01/2024)
	14		Ace Baldwin Jr. at Rutgers (12/10/2024)
	14		Ace Baldwin Jr. vs Clemson (N) (11/26/2024)
	14		Ace Baldwin Jr. vs Saint Francis (11/12/2024)
FIELD GOAL PERCENTAGE (min 5 made)	.875	(7-8)	Puff Johnson vs Saint Francis (11/12/2024)
The state of the s	.857	(6-7)	Yanic Konan Niederhauser vs Clemson (N) (11/26/2024)
	.857	(6-7)	Nick Kern vs Virginia Tech (N) (11/15/2024)
3 PT FG MADE	6	(0 /)	Zach Hicks at Rutgers (12/10/2024)
31116 MADE	5		Zach Hicks vs Purdue Fort Wayne (11/20/2024)
	5		Zach Hicks vs Virginia Tech (N) (11/15/2024)
3 PT FG ATTEMPTS	10		Zach Hicks at Rutgers (12/10/2024)
31110 ATTEM 13	9		Freddie Dilione V vs Buffalo (12/01/2024)
	9		Zach Hicks vs Purdue Fort Wayne (11/20/2024)
	9		Zach Hicks vs Virginia Tech (N) (11/15/2024)
3 PT FG PERCENTAGE (min 2 made)	1.000	(3-3)	Jahvin Carter vs Coppin St. (12/14/2024)
311161 ERCENTAGE (IIIII 2 IIIdde)	1.000	(3-3)	Jahvin Carter vs UMBC (11/08/2024)
	1.000	(2-2)	Dominick Stewart vs Binghamton (11/04/2024)
FREE THROWS MADE	15	(2 2)	Ace Baldwin Jr. vs Northwestern (01/02/2025)
TREE THROWS MADE	12		Ace Baldwin Jr. vs Penn (12/29/2024)
	12		Ace Baldwin Jr. vs Purdue (12/05/2024)
FREE THROW ATTEMPTS	16		Ace Baldwin Jr. vs Northwestern (01/02/2025)
THE THIRD ATTENTION	12		Ace Baldwin Jr. vs Penn (12/29/2024)
	12		Ace Baldwin Jr. vs Purdue (12/05/2024)
	12		Yanic Konan Niederhauser vs Binghamton (11/04/2024)
FREE THROW PERCENTAGE (min 3 made)	1.000	(12-12)	Ace Baldwin Jr. vs Penn (12/29/2024)
THE THOU TENEDATE (IIIII 5 III day)	1.000	(12-12)	Ace Baldwin Jr. vs Purdue (12/05/2024)
	1.000	(8-8)	Ace Baldwin Jr. vs Fordham (N) (11/25/2024)
	1.000	(8-8)	Nick Kern vs Binghamton (11/04/2024)
	1.000		Freddie Dilione V vs Purdue Fort Wayne (11/20/2024)
	1.000	(5-5)	Yanic Konan Niederhauser vs Saint Francis (11/12/2024)
	1.000	(4-4)	Ace Baldwin r. at Drexel (12/21/2024)
	1.000	(4-4)	Puff Johnson vs Purdue (12/05/2024)
	1.000	(4-4)	Ace Baldwin Jr. vs Saint Francis (11/12/2024)
	1.000	(4-4)	D'Marco Dunn vs UMBC (11/08/2024)
	1.000	(3-3)	Zach Hicks at Drexel (12/21/2024)
	1.000	(3-3)	Nick Kern vs Clemson (N) (11/26/2024)
REBOUNDS	15	,	Yanic Konan Niederhauser vs Penn (12/29/2024)
	13		Nick Kern vs Fordham (N) (11/25/2024)
ASSISTS	16		Ace Baldwin Jr. vs Coppin St. (12/14/2024)
	11		Ace Baldwin Jr. vs Clemson (N) (11/26/2024)
	11		Ace Baldwin Jr. vs Purdue Fort Wayne (11/20/2024)
	1 11		. 100 20.01111 jii 101 didde i ole 11dylle (11/20/2024)



2024-25 Penn St. Men's Basketball Player Highs Analysis All games

Page 3/3 as of Jan 03, 2025

Opponent - Individual Game Highs

Opponent - Individual Game Highs			
POINTS	31		Jalen Jackson vs Purdue Fort Wayne (11/20/2024)
	27		Michael Zanoni vs Penn (12/29/2024)
	24		Dylan Harper at Rutgers (12/10/2024)
	20		Brooks Barnhizer vs Northwestern (01/02/2025)
	20		Corey Hadnot II vs Purdue Fort Wayne (11/20/2024)
FIELD GOALS MADE	10		Jalen Jackson vs Purdue Fort Wayne (11/20/2024)
	8		Brooks Barnhizer vs Northwestern (01/02/2025)
	8		Michael Zanoni vs Penn (12/29/2024)
	8		Yame Butler at Drexel (12/21/2024)
	8		Dylan Harper at Rutgers (12/10/2024)
FIELD GOAL ATTEMPTS	21		Jalen Jackson vs Purdue Fort Wayne (11/20/2024)
	16		Brooks Barnhizer vs Northwestern (01/02/2025)
FIELD GOAL PERCENTAGE (min 5 made)	.778	(7-9)	Peter Oduro vs Coppin St. (12/14/2024)
· · · · · · · · · · · · · · · · · · ·	.750	(6-8)	Eric Mulder vs Purdue Fort Wayne (11/20/2024)
3 PT FG MADE	7	(/	Michael Zanoni vs Penn (12/29/2024)
0	5		Ryan Sabol vs Buffalo (12/01/2024)
	5		Corey Hadnot II vs Purdue Fort Wayne (11/20/2024)
3 PT FG ATTEMPTS	12		Michael Zanoni vs Penn (12/29/2024)
	12		Ryan Sabol vs Buffalo (12/01/2024)
3 PT FG PERCENTAGE (min 2 made)	1.000	(2-2)	Jaeden Zackery vs Clemson (N) (11/26/2024)
STITE TENEDITINGS (IIIII S IIII GO)	1.000	(2-2)	Ben Burnham vs Virginia Tech (N) (11/15/2024)
FREE THROWS MADE	10	(2 2)	Jalen Jackson vs Purdue Fort Wayne (11/20/2024)
TREE TIMOWS PIADE	8		Nick Martinelli vs Northwestern (01/02/2025)
	8		Fletcher Loyer vs Purdue (12/05/2024)
FREE THROW ATTEMPTS	12		Jalen Jackson vs Purdue Fort Wayne (11/20/2024)
TREE THROW ATTEMPTS	10		Nick Martinelli vs Northwestern (01/02/2025)
FREE THROW PERCENTAGE (min 3 made)	1.000	(8-8)	Fletcher Loyer vs Purdue (12/05/2024)
TREE THROW PERCENTAGE (IIIII 3 IIIaue)	1.000	(4-4)	Jalen Leach vs Northwestern (01/02/2025)
	1.000	(4-4)	Michael Zanoni vs Penn (12/29/2024)
	1.000	(4-4)	Kevon Vanderhorst at Drexel (12/21/2024)
	1.000	(4-4)	Ryan Sabol vs Buffalo (12/01/2024)
	1.000	(4-4)	lan Schieffelin vs Clemson (N) (11/26/2024)
	1.000	(4-4)	Jackson Benigni vs Binghamton (11/04/2024)
	1.000	(4-4)	Chris Walker vs Binghamton (11/04/2024)
	1.000	(3-3)	Brooks Barnhizer vs Northwestern (01/02/2025)
REBOUNDS	1.000	(3-3)	Ace Bailey at Rutgers (12/10/2024)
REBOUNDS	13		lan Schieffelin vs Clemson (N) (11/26/2024)
ASSISTS	8		Brooks Barnhizer vs Northwestern (01/02/2025)
M331313	8		lan Schieffelin vs Clemson (N) (11/26/2024)
	°		Quinton Morton-Robertson vs Purdue Fort Wayne
	8		(11/20/2024)
STEALS	5		Corey Hadnot II vs Purdue Fort Wayne (11/20/2024)
	4		Ian Schieffelin vs Clemson (N) (11/26/2024)
	4		Jahmere Tripp vs Fordham (N) (11/25/2024)
BLOCKED SHOTS	3		Ralph Akuta at Drexel (12/21/2024)
	3		Emmanuel Ogbole at Rutgers (12/10/2024)
	3		Deangelo Elisee vs Purdue Fort Wayne (11/20/2024)
TURNOVERS	9		Nick Spinoso vs Penn (12/29/2024)
	7		Trey Kaufman-Renn vs Purdue (12/05/2024)
FOULS	5		Sam Brown vs Penn (12/29/2024)
	5		Abdou Tsimbila vs Fordham (N) (11/25/2024)
	5		Ben Burnham vs Virginia Tech (N) (11/15/2024)
	5		Josh Odunowo vs UMBC (11/08/2024)
	5		Gavin Walsh vs Binghamton (11/04/2024)
	ا ر		Gavin vvaish vs binghamton (11/04/2024)



2024-25 Penn St. Men's Basketball Points-rebounds-assists All games

Page 1/1 as of Jan 03, 2025

Onnonet	Data	£		0	1	2	3	4	5	7	8	10	11	14
Opponent	Date	Score		CARTER,JAH	BALDWIN JR	DUNN,D'MAR	KERN, NICK	DILIONE V,	JOHNSON,PU	STEWART, DO	GOODMAN,MI	SEDORA, JOE	RICE,EL	KONAN NIED
Binghamton	11/04/2024	108-66	W	4-2-3	15-0-4	12-2-0	8-5-4	10-3-1	5-4-1	10-3-0	DNP	0-0-0	DNP	16-7-0
UMBC	11/08/2024	103-54	W	12-2-3	7-4-8	16-3-1	10-0-0	6-5-1	9-8-2	7-3-3	DNP	2-2-0	DNP	18-9-0
Saint Francis	11/12/2024	92-62	W	4-0-2	16-2-6	10-3-0	4-1-4	4-3-2	20-3-0	8-6-1	DNP	DNP	0-2-0	11-7-2
vs Virginia Tech	11/15/2024	86-64	W	0-0-0	19-2-10	4-4-1	16-1-2	11-5-2	9-2-0	0-0-0	DNP	0-0-0	DNP	0-3-1
Purdue Fort Wayne	11/20/2024	102-89	W	0-0-1	25-7-11	3-1-2	13-6-4	11-0-0	11-4-3	0-1-0	DNP	DNP	DNP	16-10-2
vs Fordham	11/25/2024	85-66	W	0-1-2	12-4-7	0-0-0	20-13-1	6-4-1	15-1-0	1-1-0	DNP	DNP	DNP	12-7-0
vs Clemson	11/26/2024	67-75	L	0-0-0	20-3-11	0-0-1	11-6-2	9-6-0	4-2-0	0-0-0	DNP	DNP	DNP	14-6-1
Buffalo	12/01/2024	87-64	W	3-1-1	5-3-10	7-3-1	12-4-3	16-0-4	9-8-0	0-0-0	DNP	0-1-0	DNP	27-3-1
Purdue	12/05/2024	81-70	W	2-0-0	17-2-6	6-2-1	12-8-3	14-3-3	13-5-0	0-1-0	DNP	DNP	DNP	6-2-0
at Rutgers	12/10/2024	76-80	L	DNP	8-1-7	7-1-1	10-7-1	14-1-3	9-4-0	DNP	DNP	DNP	DNP	4-5-0
Coppin St.	12/14/2024	99-51	W	9-1-2	11-5-16	10-0-0	12-6-2	9-3-7	12-8-0	10-2-2	DNP	0-1-0	DNP	14-6-0
at Drexel	12/21/2024	75-64	W	0-0-0	15-2-6	0-0-0	13-3-2	8-2-2	11-10-0	DNP	DNP	DNP	DNP	18-6-0
Penn	12/29/2024	86-66	W	3-2-0	23-4-10	0-0-0	13-3-2	11-5-0	11-3-3	0-1-2	DNP	2-0-0	DNP	19-15-0
Northwestern	01/02/2025	84-80	W	0-0-0	17-1-7	8-4-0	9-4-2	10-2-2	11-3-0	DNP	0-1-0	DNP	DNP	9-9-1
				15	2/	52								

Opponent	Date	Score		15	24	52
Opponent	Date	Score		NZEH,KACHI	HICKS,ZACH	WARD, HUDSO
Binghamton	11/04/2024	108-66	W	6-3-0	22-7-4	0-2-0
UMBC	11/08/2024	103-54	W	4-6-0	12-5-3	0-0-0
Saint Francis	11/12/2024	92-62	W	6-5-0	9-5-2	DNP
vs Virginia Tech	11/15/2024	86-64	W	8-1-0	19-5-0	0-0-0
Purdue Fort Wayne	11/20/2024	102-89	W	6-2-0	17-3-2	DNP
vs Fordham	11/25/2024	85-66	W	3-3-1	16-3-1	DNP
vs Clemson	11/26/2024	67-75	L	2-0-0	7-5-3	DNP
Buffalo	12/01/2024	87-64	W	3-4-0	5-4-3	0-0-0
Purdue	12/05/2024	81-70	W	0-0-0	11-3-1	DNP
at Rutgers	12/10/2024	76-80	L	4-4-0	20-6-3	DNP
Coppin St.	12/14/2024	99-51	W	6-3-0	6-5-1	0-3-1
at Drexel	12/21/2024	75-64	W	2-5-0	8-6-6	DNP
Penn	12/29/2024	86-66	W	0-2-0	4-3-0	0-0-0
Northwestern	01/02/2025	84-80	W	DNP	20-3-1	DNP



2024-25 Penn St. Men's Basketball Combined Team Statistics In Conference games

Page 1/1 as of Jan 03, 2025

Game Records											
Record	Overall	Home	Away	Neutral							
ALL GAMES	2-1	2-0	0-1	0-0							
CONFERENCE	2-1	2-0	0-1	0-0							
NON-CONFERENCE	0-0	0-0	0-0	0-0							

Score by Periods				
Team	1st	2nd	ОТ	тот
Penn St.	110	131	0	241
Opponents	106	124	0	230

Геа	m Box Score																					
NI.	Player				Tota	al	3-Poi	nt	F-Th	row		Reb	ound	s								
NO.	Player	GP-GS	MIN	AVG	FG-FGA	FG%	3FG-3FGA	3FG%	FT-FTA	FT%	OFF	DEF	TOT	AVG	PF	DQ	Α	то	BLK	STL	PTS	AVG
24	HICKS, Zach	3-3	91:39	30.6	14-26	.538	11-21	.524	12-15	.800	1	11	12	4.0	8	0	5	1	1	3	51	17.0
1	BALDWIN JR., Ace	3-3	106:46	35.6	6-26	.231	2-11	.182	28-29	.966	2	2	4	1.3	9	0	20	14	0	9	42	14.0
4	DILIONE V, Freddie	3-3	84:19	28.1	17-32	.531	3-8	.375	1-1	1.000	2	4	6	2.0	7	0	8	5	1	5	38	12.7
5	JOHNSON, Puff	3-3	72:52	24.3	9-19	.474	1-10	.100	14-16	.875	3	9	12	4.0	9	0	0	3	0	6	33	11.0
3	KERN, Nick	3-0	73:26	24.5	12-18	.667	0-0	.000	7-9	.778	1	18	19	6.3	9	0	6	4	1	4	31	10.3
2	DUNN, D'Marco	3-0	61:43	20.6	7-17	.412	3-6	.500	4-5	.800	2	5	7	2.3	4	0	2	4	1	3	21	7.0
14	KONAN NIEDERHAUSER, Yanic	3-3	64:20	21.4	7-14	.500	0-0	.000	5-8	.625	6	10	16	5.3	7	0	1	5	5	1	19	6.3
15	NZEH, Kachi	2-0	19:04	9.5	2-4	.500	0-0	.000	0-1	.000	1	3	4	2.0	5	0	0	0	1	1	4	2.0
0	CARTER, Jahvin	2-0	12:01	6.0	1-2	.500	0-0	.000	0-0	.000	0	0	0	0.0	0	0	0	0	0	0	2	1.0
7	STEWART, Dominick	1-0	04:26	4.4	0-1	.000	0-0	.000	0-0	.000	0	1	1	1.0	1	0	0	1	0	0	0	0.0
8	GOODMAN, Miles	1-0	09:23	9.4	0-0	.000	0-0	.000	0-2	.000	0	1	1	1.0	0	0	0	1	0	0	0	0.0
Tea	m										5		5					1				
Tot	al	3	600		75-159	.472	20-56	.357	71-86	.826	23	64	87	29.0	59	0	42	39	10	32	241	80.3
Op	oonents	3	600		81-168	.482	22-65	.338	46-65	.708	35	71	106	35.3	65	0	53	54	11	20	230	76.7

Team Statistics

	PSU	OPF
Scoring	241	230
Points per game	80.3	76.7
Scoring margin	+3.7	
Field goals-att	75-159	81-168
Field goal pct	.472	.482
3 point fg-att	20-56	22-65
3-point FG pct	.357	.338
3-pt FG made per game	6.7	7.3
Free throws-att	71-86	46-65
Free throw pct	.826	.708
F-Throws made per game	23.7	15.3
Rebounds	87	106
Rebounds per game	29.0	35.3
Rebounding margin	-6.3	
Assists	42	53
Assists per game	14.0	17.7
Turnovers	39	54
Turnovers per game	13.0	18.0
Turnover margin	+5.0	
Assist/turnover ratio	1.1	1.0
Steals	32	20
Steals per game	10.7	6.7
Blocks	10	11
Blocks per game	3.3	3.7
Winning streak	1	
Home win streak	2	
Attendance	14381	8000
Home games-Avg/Game	2-7191	1-8000
Neutral site-Avg/Game	-	0-0

Team Results

Date	Opponent		Score	Att.
12/05/2024	Purdue	W	81-70	8802
12/10/2024	at Rutgers	L	76-80	8000
01/02/2025	Northwestern	W	84-80	5579



2024-25 Penn St. Men's Basketball **Combined Team Statistics All games**

Page 1/1 as of Jan 03, 2025

Game Records Record
ALL GAMES
CONFERENCE
NON-CONFERENCE Neutral 12-2 2-1 10-1 9-0 2-0 7-0 2-1 0-0 2-1

_	Score by Periods				
4	Team	1st	2nd	ОТ	тот
ı	Penn St.	569	662	0	1231
l	Opponents	452	499	0	951

Team Box Score

NI -	No. Player				Tota	ı	3-Poi	nt	F-Thr	ow		Rebo	unds	;								
NO.	Player	GP-GS	MIN	AVG	FG-FGA	FG%	3FG-3FGA	3FG%	FT-FTA	FT%	OFF	DEF	TOT	AVG	PF	DQ	Α	то	BLK	STL	PTS	AVG
1	BALDWIN JR., Ace	14-14	460:20	32.9	54-138	.391	18-57	.316	84-89	.944	7	33	40	2.9	35	0	119	53	0	32	210	15.0
14	KONAN NIEDERHAUSER, Yanic	14-14	315:08	22.5	70-110	.636	1-5	.200	43-68	.632	33	62	95	6.8	28	1	8	18	27	8	184	13.1
24	HICKS, Zach	14-14	416:04	29.7	57-115	.496	38-85	.447	24-34	.706	12	51	63	4.5	30	0	30	7	8	18	176	12.6
3	KERN, Nick	14-0	330:28	23.6	63-95	.663	1-4	.250	36-46	.783	14	53	67	4.8	26	0	32	18	7	19	163	11.6
5	JOHNSON, Puff	14-14	328:15	23.4	53-98	.541	11-37	.297	32-40	.800	26	39	65	4.6	28	0	9	8	4	19	149	10.6
4	DILIONE V, Freddie	14-14	313:30	22.4	56-122	.459	12-43	.279	15-23	.652	14	28	42	3.0	23	0	28	21	4	18	139	9.9
2	DUNN, D'Marco	14-0	229:47	16.4	29-73	.397	12-34	.353	13-14	.929	4	19	23	1.6	27	0	8	15	2	12	83	5.9
15	NZEH, Kachi	13-0	170:44	13.1	20-35	.571	0-0	.000	10-14	.714	13	25	38	2.9	23	0	1	3	7	2	50	3.8
7	STEWART, Dominick	11-0	86:47	7.9	14-29	.483	6-15	.400	2-6	.333	6	12	18	1.6	7	0	8	11	1	9	36	3.3
0	CARTER, Jahvin	13-0	103:45	8.0	14-35	.400	8-19	.421	1-6	.167	2	7	9	0.7	8	0	14	5	0	3	37	2.8
10	SEDORA, Joe	6-0	11:02	1.8	1-2	.500	0-1	.000	2-2	1.000	1	3	4	0.7	1	0	0	0	0	0	4	0.7
11	RICE, Eli	1-0	07:02	7.0	0-2	.000	0-2	.000	0-0	.000	0	2	2	2.0	0	0	0	0	0	0	0	0.0
8	GOODMAN, Miles	1-0	09:23	9.4	0-0	.000	0-0	.000	0-2	.000	0	1	1	1.0	0	0	0	1	0	0	0	0.0
52	WARD, Hudson	6-0	17:46	3.0	0-2	.000	0-1	.000	0-0	.000	2	3	5	0.8	0	0	1	1	1	0	0	0.0
Tea	am										25	18	43					3				
To	tal	14	2800		431-856	.504	107-303	.353	262-344	.762	159	356	515	36.8	236	1	258	164	61	140	1231	87.9
Op	ponents	14	2800		340-802	.424	102-319	.320	169-239	.707	138	313	451	32.2	298	5	212	240	41	96	951	67.9

Team Statistics

	PSU	OPF
Scoring	1231	951
Points per game	87.9	67.9
Scoring margin	+20.0	-
Field goals-att	431-856	340-802
Field goal pct	.504	.424
3 point fg-att	107-303	102-319
3-point FG pct	.353	.320
3-pt FG made per game	7.6	7.3
Free throws-att	262-344	169-239
Free throw pct	.762	.707
F-Throws made per game	18.7	12.1
Rebounds	515	451
Rebounds per game	36.8	32.2
Rebounding margin	+4.6	-
Assists	258	212
Assists per game	18.4	15.1
Turnovers	164	240
Turnovers per game	11.7	17.1
Turnover margin	+5.4	-
Assist/turnover ratio	1.6	0.9
Steals	140	96
Steals per game	10.0	6.9
Blocks	61	41
Blocks per game	4.4	2.9
Winning streak	4	
Home win streak	9	-
Attendance	64227	10312
Home games-Avg/Game	9-7136	2-5156
Neutral site-Avg/Game	-	3-1623

Team Results

Date	Opponent	Opponent			
11/04/2024	Binghamton	W	108-66	7687	
11/08/2024	ИМВС	W	103-54	7353	
11/12/2024	Saint Francis	w	92-62	6626	
11/15/2024	vs Virginia Tech	w	86-64	4868	
11/20/2024	Purdue Fort Wayne	W	102-89	6547	
11/25/2024	vs Fordham	w	85-66	0	
11/26/2024	vs Clemson	L	67-75	0	
12/01/2024	Buffalo	W	87-64	7214	
12/05/2024	Purdue	w	81-70	8802	
12/10/2024	at Rutgers	L	76-80	8000	
12/14/2024	Coppin St.	w	99-51	6557	
12/21/2024	at Drexel	W	75-64	2312	
12/29/2024	Penn	w	86-66	7862	
01/02/2025	Northwestern	W	84-80	5579	

2024-25 PENN STATE NITTANY LIONS



JAHVIN CARTER FR. | G | 6-3 | 185 ALCOA, TENN.



ACE BALDWIN JR. GR. | G | 6-1 | 190 BALTIMORE, MD. VCU



D'MARCO DUNN SR. | G | 6-5 | 205 TUCSON, ARIZ. NORTH CAROLINA



NICK KERN JR. SR. | G | 6-6 | 205 ST. LOUIS, MO. VCU



FREDDIE DILIONE V R-SO. | G | 6-5 | 195 FAYETTEVILLE, N.C. TENNESSEE



PUFF JOHNSON SR.+ | G/F | 6-8 | 210 MOON TOWNSHIP, PA. NORTH CAROLINA



DOMINICK STEWART FR. | G | 6-5 | 195 OCEAN SPRINGS, MISS.



MILES GOODMAN FR. | F | 6-11 | 225 SEATTLE, WASH.



JOE SEDORA FR. | F | 6-5 | 215 YORK, PA.



ELI RICE SO. | G | 6-8 | 220 GALLATIN, TENN. NEBRASKA



YANIC KONAN NIEDERHAUSER IR. LE L7-0 L250 FRASCHELS, SWITZERLAND NORTHERN ILLINOIS



KACHI NZEH SO. | F | 6-8 | 225 UPPER DARBY, PA. XAVTER



ZACH HICKS SR. | F | 6-8 | 205 CAMDEN. N.J. TEMPLE



HUDSON WARD FR. | F | 6-7 | 210 LEDUC, ALBERTA, CANADA

MEN'S BASKETBALL STAFF



MIKE RHOADES HEAD COACH



JAMAL BRUNT



BRENT SCOTT ASST. COACH



JIMMY MARTELLI



ASST. TO HEAD COACH



TIANA MYERS RICH CHIEF OF STAFF



PATRICK DORNEY DIR. OF OPERATIONS



CLAY CONNER DIR. OF PLAYER DEV.



BRANDON ROZZELL DIR. OF RECRUITING



JAKE SZCZECINA VIDEO COORD.