A IOVA BASKETBALL

#### **@IOWAWBB GAME NOTES**

#### 28 NCAA Tournaments • 8 Sweet Sixteens • 4 Elite Eights • 1993 NCAA Final Four • 14 Big Ten Titles

#### 2022-23 SCHEDULE/RESULTS (ຮູວ. ບູບ)

	(3-2; 0-0)	
10/28	Nebraska Kearney (Exh.)	W, 108-29
11/7	Southern	Ŵ, 87-34
11/10	Evansville	W, 115-62
11/13	at Drake	W, 92-86 (OT)
11/17	at Kansas State	L, 83-84
11/20	Belmont	W, 73-62
11/25	\$ vs. Oregon State	W, 73-59
11/27	\$ vs. #3/3 UCONN	L, 79-86
12/1	* #12/11 NC State	7:30 PM
12/4	at Wisconsin	1:01 PM
12/7	+Iowa State	6:00 PM
12/10	Minnesota	8:00 PM
12/15	Northern Iowa	2:01 PM
12/21	Dartmouth	2:01 PM
12/29	Purdue	8:00 PM
1/1	at Illinois	2:00 PM
1/7	at Michigan Northwestern	3:30 PM <b>6:31 PM</b>
1/11 1/14	Penn State	11:30 AM
1/14		6:01 PM
1/23	at Michigan State at Ohio State	6:00 PM
1/28	Nebraska	12:00 PM
2/2	Maryland	7:30 PM
2/5	at Penn State	11:00 AM
2/9	at Indiana	5:30 PM
2/12	Rutgers	2:00 PM
2/15	Wisconsin	6:31 PM
2/18	at Nebraska	1:00 PM
2/21	at Maryland	7:00 PM
2/26	Indiana	3:00 PM

#### March 1-5 Big Ten Tournament (Minneapolis, Minnesota)

\$ - Phil Knight Legacy College Basketball Tournament

\* - Big Ten/ACC Challenge

+ - Iowa Corn Cy-Hawk Series Game

All times are in Central Time (CT) and are subject to change.



#### **PRONUNCIATION GUIDE**

Lisa Bluder Svdnev Affolter Monika Czinano AJ Ediger Kylie Feuerbach Jada Gyamfi Hannah Stuelke Shateah Wetering **BLUE-dir** UH-full-ter Monica Sih-NON-oh Ed-i-grr F-veer-bawk Jim-fee Stul-kev Shuh-TEA-uh Wet-ER-ing

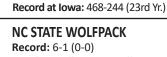
#### Communications Contact: Bailey Turner E-Mail: bailey-turner@uiowa.edu

Twitter: @Bailey\_Turner\_ Cell: (515) 230-7451

#### #12/11 NC STATE at #10/10 IOWA







Coaches Poll: 10 AP Poll: 10 Head Coach: Lisa Bluder

**IOWA HAWKEYES** 

Record: 5-2 (0-0)

Coaches Poll: 11 AP Poll: 12 Head Coach: Wes Moore Record at School: 228-70 (10th Yr.)

#### December 1, 2022 | 7:30 p.m. (CT) Carver-Hawkeye Arena | Iowa City, Iowa

TV: ESPN2 Talent: Pam Ward, Stephanie White Live Stats/Audio: hawkeyesports.com Radio: Hawkeye Radio Network, Varsity Network App Twitter: @IowaWBB

#### **PROGRAM QUICK HITS**

- Highest Preseason AP Ranking (No. 4) since 1994.
- The No. 4 ranking was the second highest ranking in program history.
- The Hawkeyes have been ranked in the AP Preseason Top 10 in consecutive seasons for the fifth time in school history and the first time during head coach Lisa Bluder's tenure.
- Hawkeyes tabbed as Big Ten preseason favorites by coaches and media.
- The Hawkeyes return all five starters from year ago, that won a share of the Big Ten regular season, Big Ten Tournament, and earned a No. 2 seed in the NCAA Tournament.
- Caitlin Clark was tabbed the Big Ten Preseason Player of the Year. Her and Monika Czinano were both recognized unanimously by the coaches on the preseason all-conference team.
- Since 2008, Lisa Bluder's teams own a 216-41 record inside of Carver-Hawkeye Arena. In that stretch, the Hawkeyes have posted three undefeated seasons at home. Over the last eight years, Iowa has dropped the second-fewest regular season home games in the Big Ten.
- Iowa welcomes four new players to the 2022-23 roster: Molly Davis, Jada Gyamfi, Taylor McCabe, and Hannah Stuelke. Gyamfi, McCabe, and Stuelke are all true freshmen, hailing from Johnston, Cedar Rapids and Fremont, Nebraska, respectively. Davis is a fourth-year transfer from Central Michigan.
- Clark's preseason accolades: Big Ten Preseason Player of the Year, AP All-American (unanimous), Nancy Lieberman Preseason Watch List, All-Big Ten, and Wooden Award Watch List,
- Czinano preseason accolades: Preseason All-Big Ten by the coaches and media, Lisa Leslie Center of the Year Preseason Watch List and Wooden Award Watch List.
- Iowa set a program record against Evansville scoring 115 points earlier this season.

REB

6.9

FT%

79N

- Clark was named a first team AP All-American and senior Monika Czinano was named an AP All-America honorable mention by the Associated Press last year.
- Bluder owns a 468-244 (.658) record and a 232-139 (.625) conference mark at Iowa. In her 38 seasons as a head coach. Bluder is 824-386 (.681).

**PROBABLE STARTERS** (Based on Last Contest)



PTS

26.7



G • 22 • Caitlin Clark 6-0 • Jr. • West Des Moines. Iowa

AST

6.9

PTS	REB	AST	FG%
6.4	4.1	2.7	.459

#### F/C • 25 • Monika Czinano

6-3 • 5th Yr. • Watertown, Minn. PTS REB FG% FT% 17.3 7.0 .653 .676

	-
	1961
	APA
1	
R	OTATA
	(CUTAN

<b>G • 24 • Gabbie Marshall</b> 5-9 • Sr. • Cincinnati, Ohio							
<b>PTS</b>	<b>3-PT%</b>	<b>FT%</b>	<b>STL</b>				
5.7	.241	.500	1.7				

0	
	14

G/F • 14 • WICKEIIIIA WAITIUCK							
6-1 • Sr. • Madison, Wis.							
PTS	REB	FG%	3FG%				
10.7	5.9	.481	.389				



#### P. Sue Beckwith, MD, Head Coach Lisa Bluder

• 23rd year at Iowa (468-244) • 38 seasons overall (824-386)

· 1-of-4 active Division I women's

coaches with 800 or more wins



#### **INSIDE THE NUMBERS...**

	IOWA	OPP
Scoring Average	86.0	67.6
Scoring Defense	67.6	86.0
Scoring Margin	18.4	- 18.4
FG%	48.3	39.4
FG% Defense	39.4	48.3
FT%	72.8	68.9
3-PT FG%	33.7	30.2
3-PT FG% Defense	30.2	33.7
Rebound Margin	6.3	- 6.3
Assists Per Game	18.4	14.4
Turnovers Per Game	12.1	15.0
Turnover Margin	2.9	- 2.9
Steals Per Game	7.7	7.1
Blocks Per Game	2.1	3.9

#### IOWA ATHLETIC COMMUNICATIONS

S300 Carver-Hawkeye Arena Iowa City, Iowa 52242 Phone: 319-335-9411

hawkeyesports.com

WBB Contact: Bailey Turner | Twitter: @Bailey\_Turner\_ Cell: 515-230-7451 | Office: 319-467-4459 Email: bailey-turner@uiowa.edu

#### **HOW MANY TIMES** A HAWKEYE PLAYER.

#### Scored 20 or More Points

Caitlin Clark
Scored 15 or More Points       7         Caitlin Clark       7         Monika Czinano       4         McKenna Warnock       1         Kate Martin       1
Grabbed 10 or More Rebounds Monika Czinano
Grabbed 7 or More Rebounds       5         Monika Czinano       5         McKennna Warnock       4         Caitlin Clark       4         Molly Davis       1         Hannah Stuelke       1
Dished Out 5 or More Assists         Caitlin Clark       6         Molly Davis       1         Kate Martin       1
Recorded 3 or More Steals         Gabbie Marshall
Blocked 2 or More Shots         Addison O'Grady
Posted a Double-Double Caitlin Clark
Registered a Triple-Double

MARGIN OF VICTORY/DEFEAT												
Points	1	2	3	4	5	6	7	8	9	10-14	15-19	20+
Wins	0	0	0	0	0	1	0	0	0	2	0	2
Losses	1	0	0	0	0	0	1	0	0	0	0	0

#### THIS WEEK

The University of Iowa women's basketball team is set to host NC State in a top-15 matchup for the ACC/Big Ten women's basketball challenge. Tip-off is set for 7:30 p.m. (CT) inside Carver-Hawkeye Arena on Mediacom Court.

#### WATCH/FOLLOW ALONG

- Thursday's contest will air on ESPN2 and on the Hawkeye Radio Network.
  - Live stats are available on the women's basketball schedule page on hawkeyesports.com.

#### AUDIO COVERAGE

- Rob Brooks and Jamie Cavey Lang will call the action on the Hawkeye Radio Network. A link to the broadcast is available on the women's basketball schedule page on hawkeyesports.com.
- Brooks is in his seventh year as the play-by-play announcer for the Iowa women's basketball team. He has been Iowa football's sideline reporter since 2004. Brooks has called seven different Iowa sports on radio or television.
- Lang is in her seventh year as Iowa's color commentator. She lettered at Iowa from 2002-05. Lang finished her Hawkeye career with 1,265 points and 506 rebounds. She was a two-time All-Big Ten selection.

#### SCOUTING NC STATE

- The Pack come into this game, 6-1 on the season after winning the Cancun Challenge. NC State dropped Vandy and West Virginia en route to its championship.
- Iowa is the second ranked foe the Pack have played this season. (L, 69-91 #5/3 UCONN)
- NC State is one of two schools to rank top 30 overall in 3-pointer perventage defense and offense.
- Five of the Pack's first six wins of the year have been by 34 or more points.
- They boast three student-athletes that average more than 10 points per game.
  - Diamond Johnson is preseason All-ACC, Naismith Trophy/Wooden Award Top 50, and Cancun Challenge MVP. Johnson averages 13.6 ppg, 4.1 apg in 25.9 mpg. She was the 2021 ACC Sixth Player of the Year. NC State has defeated 33 nationally-ranked opponents in the Wes Moore era.

- This will be NC State's second top 10 road opponent this year.

#### THE SERIES

•

.

.

.

. .

.

•

.

•

•

. .

- This will be the fourth meeting between the two programs.
- The Hawkeyes lead the all-time series, 2-1.
- Iowa won the last meeting in the Sweet 16 (2019), 79-61.
- All of the matchups between the two programs have taken place on a neutral floor.

#### LAST TIME OUT: No. 3/3 UCONN

- No. 9/8 Iowa fell to No. 3/3 UCONN in the Phil Knight Legacy Championship at the Moda Center, 86-79. .
- All-American Caitlin Clark recorded her seventh game in a row this season with 20 or more points.
- She finished the day with 25 points, seven rebounds, six assits, two steals, and a block. .
  - Clark passed Oregon's Sabrina Ionescu for most career games with 20+ points, 5+ rebounds, and 5+ assists. With Clark's performance over the weekend, she was named to the B1G Honor Roll in back-to-back weeks.
- Clark has recorded 25+ points and 5+ assists in six straight contests.
  - Kate Martin set a career-high with 20 points, shooting 7-of-10 from the field and was a perfect 6-for-6 from behind the arc. When she went 6-of-6 from 3-point range it broke a school record for best 3FG% (5 min).
- McKenna Warnock netted 14 points, it was her fifth time this season in double figures.
- Gabbie Marshall had a season-high 10 points.
- . Monika Czinano registered eight points and seven boards.
  - Iowa outscored UCONN, 27-15 in the second quarter.

  - Nine Hawkeyes saw action in the contest. The Hawkeyes converted 76.9% of its free throw attempts to UCONN's 33.3%.
  - Iowa turned the Huskies over 14 times.
  - Iowa had four scorers in double figures.

	2022-23 ROSTER							
No.	Name	Yr.	Ht.	Pos.	Hometown (High School)			
1	Molly Davis	Sr.	5-7	G	Midland Mich. (H.H. Dow)			
2	Taylor McCabe	Fr.	5-9	G	Fremont, Neb. (Fremont)			
3	Sydney Affolter	So	5-11	G	Chicago, III. (Marist)			
4	Kylie Feuerbach	Jr.	6-0	G F	Sycamore, III. (Sycamore)			
13	Shateah Wetering	RS So			Montezuma, Iowa (Montezuma)			
14	McKenna Warnock	Sr.	6-1	G/F	Madison, Wis. (Monona Grove)			
20	Kate Martin	RS Sr.	6-0	G	Edwardsville, III. (Edwardsville)			
22	Caitlin Clark	Jr.	6-0	G	West Des Moines, Iowa (Dowling Catholic)			
23	Jada Gyamfi	Fr.	6-1	F	Johnston, Iowa (Johnston)			
24	Gabbie Marshall	Sr.	5-9	G	Cincinnati, Ohio (Mount Notre Dame)			
25	Monika Czinano	5th Yr.	6-3	F/C	Watertown, Minn. (Watertown-Mayer)			
34	AJ Ediger	So	6-2	F	Hudsonville, Mich. (Hamilton)			
40	Sharon Goodman	RS So.	6-3	С	Lime Springs, Iowa (Crestwood)			
44	Addison O'Grady	So.	6-4	F/C	Aurora, Colo. (Grandview)			
45	Hannah Stuelke	Fr.	6-2	F	Cedar Rapids, Iowa (Washington)			

Head Coach: Lisa Bluder (23rd year -- Northern Iowa, 1983) Associate Head Coach: Jan Jensen (23rd year -- Drake, 1991) Assistant Coach: Raina Harmon (6th year -- Central Michigan, 2004) Assistant Coach: Abby (Emmert) Stamp (14th year -- Iowa, 2008) Director of Player Development: Kathryn Reynolds (6th year -- Iowa, 2015) Special Assistant to the Head Coach: Jenni Fitzgerald (23rd year -- Drake, 1990)



#### WHAT 2 WATCH 4

- Czinano is fifth on the all-time scoring list with 1,884 career points. Clark is sixth on the all-time scoring list with 1,849.
- Gabbie Marshall is 12th in school history for most made 3-pointers with 142.
   Warnock ranks 21st in career boards with 584. Czinano moved up to 20th with 590.
- Clark is sixth on the all-time 3-pointers made with 225.
- Clark needs one triple-double to own the Big Ten record for most in a career.

#### HIGHLY TOUTED HAWKS

- Iowa was tabbed as the fourth ranked team in the AP Preseason Poll and its first regular season poll.
- The Hawkeyes have been ranked in the AP Preseason Top 10 in consecutive seasons for the fifth time in school history and the first time during head coach Lisa Bluder's tenure.
- It is the team's highest preseason ranking since 1994 and marks the second highest in program history.
- Iowa was ranked 10th in USA Today/WBCA Coaches Poll this week.
- This week was Iowa's 300th appearance in the AP Poll and the Hawkeyes rank 23rd for all-time appearances.

#### EVERYBODY WANTS TO SEE IOWA

- The nationally ranked Hawkeyes have been selected to appear on television 18 times during the regular season, including 14 conference games, most of any Big Ten school.
- For the first time in league history there will be two women's basketball games televised over the air on FOX, with both contests including the Hawkeyes (at Michigan on Jan. 7; vs. Nebraska on Jan. 28).
- Iowa will appear on ESPN or ESPN2 a minimum of five times, most amongst Big Ten teams, while its game versus Oregon State was televised on ESPNU and game against UCONN was on ABC.

#### THE BEST DUO IN THE NATION

- Clark nabbed both Big Ten Preseason Player of the Year recognition for the first time in her career.
- Clark's preseason accolades: Big Ten Preseason Player of the Year, AP All-American (unanimous), Nancy Lieberman Preseason Watch List, The Athletic Player of the Year, All-Big Ten (unanimous), and Wooden Award Watch List.
- Czinano preseason accolades: Preseason All-Big Ten by the coaches and media, Lisa Leslie Center of the Year Preseason Watch List and Wooden Award Watch List.
- Clark ranks top 10 nationally in nine categories: FT attempts, FTs, Points, PPG, FG attempts, FGs, assists, assists per game, and 3-point attempts.
- Czinano is top 55 nationally in three categories: FG percentage, FGs, and points.

#### MAKING IT LOOK EASY IN THE PAINT

- Iowa has had a player lead the country in field goal percentage four of the last five seasons, with the fifth season Czinano ranking second nationally.
- In 2022, Czinano (1st), 2021, Czinano (1st), 2020, Czinano (2nd), 2019, Gustafson (1st), and 2018, Gustafson (1st).

#### COURT OF DREAMS

- For the first time in program history Iowa will raise the curtains for a full capacity crowd at Carver-Hawkeye Arena the entire season.
- With the anticipation of the season, the ticket office has sold over 6,000 season tickets which is a program record.
- Iowa sold out its final three home games against Michigan, Illinois State, and Creighton.
- The Hawkeyes ranked fifth last season in overall attendance, welcoming 139,813 fans to CHA.
- When Iowa hosted Michigan for a share of the Big Ten regular season title, it ranked second in the country for the most attended game in the 2021-22 season.
- Iowa drew the best crowds in the conference for home games and all games whether it was on the road or at a neutral site.

#### (HAWK)EYES ON THIS SEASON

- The Iowa Hawkeyes are undefeated on its home floor this season.
- Iowa has defeated four opponents by double figures this year.
- Caitlin Clark is leading Iowa, averaging 26.7 points, 6.9 rebounds and 6.8 assists per game.
- Clark has two double-doubles already and has just missed on three other occasions.
- · Iowa is 4-1 this season when they have more assists than its opponent.
- · Iowa set a program record scoring 115 points against Evansville.
- The Hawkeyes advanced to the Phil Knight Legacy Championship after defeating Oregon State in Portland, Ore.

#### NATIONAL STATISTICAL RANKINGS (TEAM)

STATISTIC	NATIONAL	BIG TEN VALUE
Assist/Turnover Ratio	8	
Defensive Rebounds Per Game	9	
Scoring Offense		
Assists Per Game		
Turnovers Per Game		
Field Goal Percentage		
Three Point Attempts Per Game		
Scoring Margin		
Free Throws Made Per Game		
Three Pointers Per Game		
Free Throw Attempts Per Game		
Fouls Per Game		
Rebound Margin	76	
Winning Percentage		
Rebounds Per Game		
Three Point Percentage	97	



#### NATIONAL STATISTICAL RANKINGS (INDIVIDUAL)

STATISTIC	PLAYER	NATIONAL	BIG TENVALUE
Free Throw Attempts	Caitlin Clark		
Free Throws	Caitlin Clark		
Points	Caitlin Clark		
Points Per Game	Caitlin Clark		
Field Goal Attempts			
Field Goals	Caitlin Clark	6	
Assists	Caitlin Clark	7	
Assists Per Game	Caitlin Clark		6.9
Three Point Attempts	Caitlin Clark		
Field Goal Percentage	Monika Czinano		
Field Goals	Monika Czinano		6
Assist/Turnover Ratio	Caitlin Clark		6
Three Pointers	Caitlin Clark		
Points	Monika Czinano		
Three Pointers Per Game	Caitlin Clark		
Free Throw Attempts	Monika Czinano		
Points Per Game			

#### NCAA RECORDS (BY ROUND)

ROUND	RECORD	LAST APPEARANCE
First Round		vs. Illinois State (March 18, 2022), W, 98-58
Second Round		vs. Creighton (March 20, 2022) L, 62-64
Sweet 16		vs. UConn (March 27, 2021), L, 72-92
Elite Eight	1-3	vs. Baylor (April 1, 2019), L, 53-85
Final Four	0-1	vs. Ohio State (April 3, 1993), L(OT), 72-73

#### 28 NCAA Tournament Appearances 8 Sweet Sixteens

4 Elite Eights 1993 Final Four

#### HAWKEYE NCAA TOURNAMENT RECORDS

#### INDIVIDUAL

Points	
Field Goals Made	
Field Goal Attempts	
3-Point Field Goals Made	
	13, Arneda Yarbrough vs. Mount St. Mary's, 1994
Free Throws Made	
Free Throw Attempts	
Assists	
Blocks	
Steals	

#### ТЕАМ

I	Points	
I	Field Goals Made	
I	Field Goal Attempts	
I	Field Goal Percent	
I	3-Point Field Goals Made	
I		
I	Free Throws Made	
I	Free Throw Attempts	
I	Free Throw Percent	
I	Rebounds	
I	Assists	
1	Blocks	
I	Steals	



#### 2022-23 BIG TEN STANDINGS

<u>Team</u>	<u>Big Ten</u>	<u>Pct.</u>	<u>Overall</u>	Pct.
Indiana	Ū-0	.000	7-0	1.000
Michigan	0-0	.000	7-0	1.000
Penn St.	0-0	.000	7-0	1.000
Ohio St.	0-0	.000	6-0	1.000
Illinois	0-0	.000	6-1	.857
Purdue	0-0	.000	6-1	.857
Maryland	0-0	.000	6-2	.750
Michigan St.	0-0	.000	6-2	.750
Iowa	0-0	.000	5-2	.714
Nebraska	0-0	.000	5-2	.714
Minnesota	0-0	.000	4-2	.667
Northwestern	0-0	.000	4-2	.667
Rutgers	0-0	.000	4-4	.500
Wisconsin	0-0	.000	3-5	.375

#### NATIONAL RANKINGS

Associated Press Poll - Nov. 28, 2022 1. South Carolina 2. Stanford 3. UCONN 4. Ohio St. 5. Indiana 6. North Carolina 7. Notre Dame 8. Iowa St. 9. Virginia Tech 10. Iowa 11. LSU 12. NC State 13. Creighton 14. Arizona 15. UCLA 16. Utah 17. Michigan 18. Louisville 19. Oregon 20. Maryland	USA TODAY Coaches Poll - Nov. 29, 2022 1. South Carolina 2. Stanford 3. UCONN 4. Ohio St. 5. Indiana 6. North Carolina 7. Notre Dame 8. Iowa St. 9. Virginia Tech 10. Iowa 11. LSU 12. NC State 13. Creighton 14. Arizona 15. UCLA 16. Utah 17. Michigan 18. Louisville 19. Oregon 20. Maruland	<ul> <li>Towa clinched a share of the Big Ten Regular Season title on Feb. 27, 2022 – Unio State shares the regular season title.</li> <li>The Hawkeyes followed up the regular season title with the Big Ten Tournament title with a win over Indiana on March 6 – the first time in program history that the Hawkeyes won both in the same season.</li> <li>The Hawkeyes' have tallied 14 Big Ten Championships (10 regular, 4 tournament) in program history, winning their first regular-season title since 2008 and the second tournament title in four years (2019, 2022).</li> <li>BIG HONORS FOR BIG STARS</li> <li>Caitlin Clark was named Big Ten Player of the Year (coaches and media) and was named the Big Ten Tournament MVP last season.</li> <li>Clark also earned unanimous first team All-Big Ten honors (coaches 6 media) – her second first team honors – and was selected to the All-Big Ten Tournament team.</li> <li>Monika Czinano earned first team All-Big Ten accolades (coaches and the media) – her third Big Ten honors – and was selected to the All-Big Ten Tournament team.</li> <li>McKenna Warnock earned second team All-Big Ten Honors by the media and was honorable mention from the coaches – her first Big Ten postseason honors.</li> <li>BEST PLAYER IN THE NATION A SEASON AGO? WE THINK SO</li> <li>Caitlin Clark led the nation in total points (BG3), assists per game (8.0), points per game (27.0), free throws made (200), triple doubles (5) and 30-point games (11), while ranking second in total assists (257), third in field goals made (286), fourth in free throw attempts (227), 12th in 3-pointers made (91), 14th in 3-pointers per game (2.84), 18th in free-throw percentage (.881) and double-doubles (17) and 19th in defensive rebounds per game (7.6).</li> <li>She was named the Nancy Lieberman Point Guard of the Year and the Dawn Staley Guard of the Year, the Hoops Hall of Fame and the Phoenix Club of Philadelphia announced, respectively, on April 1, 2022.</li> <li>Recorded six career tripl</li></ul>
16. Utah 17. Michigan	16. Utah 17. Michigan	• She was named the Nancy Lieberman Point Guard of the Year and the Dawn Staley Guard of the Year, the Hoops Hall of Fame and the Phoenix Club of Philadelphia announced, respectively, on April 1, 2022.
19. Oregon	19. Oregon 20. Maryland	career and ties fifth most single season (5) and career (6) triple-doubles in NCAA Division I history. • Finished Iowa's win over No. 10/6 Indiana (Feb. 21, 2022) with 29 points, eight rebounds, and eight assists, and has now recorded 15+ points and 5+ assists in 19 straight games, tying the second-longest streak of any Division
22. Texas 23. Gonzaga 24. Marquette	21. Baylor 22. Texas 23. Gonzaga 24. Marquette	I player with Ja Morant (19) and behind Trae Young (22). • Fastest Division I player (men's or women's) to reach 1,500 career points over the last 20 seasons after becom- ing the fastest Big Ten women's basketball athlete and the eighth fastest NCAA athlete to the 1,000-point mile marker (40 games becoming the second NCAA athlete in the last 25 years, tallying 1,000 points in 40 games or
25. Villanova	25. Villanova	<ul> <li>less.)</li> <li>Broke Iowa's single-game assist record (18) against Penn State (Jan. 25, 2022) and tied the Big Ten Record for most assists against a Big Ten opponent (regular or postseason).</li> <li>Holds three women's basketball arena records – Iowa's Carver-Hawkeye Arena (44), Nebraska's Pinnacle Bank Arena (39) and Michigan's Crisler Center (46).</li> <li>She was named a John R. Wooden Award All-American, Naismith All-American, first team AP All-American, USBWA All-American and WBCA All-American.</li> </ul>

#### TRIPLE-DOUBLE THREAT

Caitlin Clark registered five triple-doubles last season and has six in her career.

Clark's six career triple-doubles ties former Hawkeye Sam Logic's Big Ten record (2011-15) for most in their career and ties fifth most single season (5) and career (6) triple-doubles in NCAA Division I history.

Clark joined the likes of Kobe Bryant, LeBron James, Russell Westbrook, James Hardin, Luka Dončić and Giannis Antetokounmpo as the only NBA, WNBA, Division I men's and women's basketball to record back-to-back 30-point triple doubles since 2000.

- Clark is one of 10 women's basketball players (15 times) to register back-to-back triple doubles in their careers - the only to do so with 30-plus points in the pair. Clark registered 35 points, 13 rebounds and 11 assists at Minnesota (Jan. 20, 2022) and 31 points, 10 rebounds and 10 assists against Nebraska (Jan. 16, 2022).
- The Des Moines, Iowa, native is the first Big Ten women's basketball player to register consecutive triple-doubles and five triple doubles in one season.

#### COACH BLUDER'S CONSISTENCY

- · Lisa Bluder ranks fourth among Division I active coaches with 824 career wins.
- Her 823 victories rank first among Big Ten active coaches.
- The Hawkeyes have made postseason tournament appearances in 20 of head coach Lisa Bluder's 22 seasons at Iowa, receiving 16 NCAA Tournament and four WNIT (2003, 2005, 2016, 2017) bids, including three Sweet 16 appearances – most recently in 2021.
- Iowa has made 14 consecutive postseason appearances (12 NCAA, 2 WNIT) when a postseason tournament was held. The 2020 postseason was canceled due to the COVID-19 pandemic.

The Hawkeyes have been ranked in the AP Preseason Top 10 in consecutive seasons for the fifth time in school history and the first time during head coach Lisa Bluder's tenure.

### IOWA WOMEN'S BASKETBALL

#### **RADIO/TV ROSTER**



#1 **Molly Davis** Senior Guard



#2 **Taylor McCabe** Freshman Guard



#3 **Sydney Affolter** Sophomore Guard



#4 **Kvlie Feuerbach** Junior Guard



#13 Shateah Wetering **RS-Sophomore** Forward



#14 **Mckenna Warnock** Senior Guard/Forward



#20 **Kate Martin RS-Senior** Guard



#22 **Caitlin Clark** Junior Guard



#23 Jada Gyamfi Freshman Forward



#24 **Gabbie Marshall** Senior Guard



#25 Monika Czinano Fifth-Year Forward/Center



#34 **AJ Ediger** Sophomore Forward

**Raina Harmon** 

Assistant Coach



#40 Sharon Goodman **RS-Sophomore** Center



#44 Addison O'Grady Sophomore Forward/Center



#45 **Hannah Stuelke** Freshman Forward



Lisa Bluder Head Coach



Jan Jensen Associate Head Coach



**Abby Stamp** Assistant Coach



Jenni Fitzgerald Special Assistant to the Head Coach




**Kathryn Reynolds** Director of



**Hannah Bluder** Director of Player Development Basketball Operations





Nancy Lieberman Point Guard of the Year (2021-22) Big Ten Freshman of the Year and earned unanimous Big Ten freshman team honors (2020-21) AP second-team All-America honors (2020-21)

### In 2021-22...

Led the country in assists per game (8.0), points per game (27.0), final points (863), free throws made (200), triple-doubles (5) and 30-point games (11) and ranked second in total assists (257), third in field goals made (286) and fourth in free-throw attempts (227)

Fastest Division I player (men's or women's) to reach 1,500 career points over the last 20 seasons after becoming the fastest Big Ten women's basketball athlete and the eighth fastest NCAA athlete to the 1,000-point mile marker (40 games becoming the second NCAA athlete in the last 25 years, tallying 1,000 games in 40 games or less.

Joined Kobe Bryant, LeBron James, Russell Westbrook, James Hardin, Luka Dončić and Giannis Antetokounmpo as the only NBA, WNBA, Division I men's and women's basketball to record

- back-to-back 30-point triple doubles since 2000. One-of-10 women's basketball players (15 times) to register back-to-back triple doubles in their careers
- Recorded 15+ points and 5+ assists in 19 straight games, tying the second-longest streak of any **Division I player.**
- Was the first Division I player to lead the country in points per game (27.0) and assists per game (8.0) in the same season.


Recorded her sixth career triple-double to tie former Hawkeye Sam Logic's Big Ten record (2011-15) for most in their career and tied fifth most single season (5) and career (6) triple-doubles in NCAA **Division I history.** 






Led the nation in assists (214), field goals made (266), final points (799), points per game (26.6), 3-pointers attempted (286), and 3-pointers made (116) Finished in second in the nation in assists per game (7.1), 3-pointers per game (3.87), and field goal attempts (564)







2021-22 All-American honorable mention (AP and WBCA) 2021-22 Lisa Leslie Center of the Year

# Semifinalist

## In 2021-22...

Led the nation in field-goal percentage (67.9) and ranked sixth in field-goals made (277), 11th in total points (656) and 12th in points per game (21.2) and 54th in free-throw percentage (84.3)

## In 2020-21...

Ranked No. 1 nationally in field goal percentage (66.8) Recorded a career-high 38 points against Purdue on March 10, tying the fourth-most points in a Big Ten Tournament game Shot 16-of-18 (.899) from the field, the second highest single-game field-goal percentage in Big Ten Tournament history



## (with a minimum of 10 made field goals)

### HAWKEYESPORTS.COM

### **IIVA BASKETBALL (DIOWAWBB**

#### **Combined Statistics**

Game Records					Score by Periods						
Record	Overall	Home	Away	Neutral	Team	1st	2nd	3rd	4th	ОТ	тот
ALL GAMES	5-2	3-0	1-1	1-1	•	125				-	-
CONFERENCE	0-0	0-0	0-0	0-0	Iowa	155	167	150	140	10	602
NON-CONFERENCE	5-2	3-0	1-1	1-1	Opponents	113	110	121	125	4	473

Геа	m Box Score																					
No	Player				Tota	l	3-Poi	nt	F-Thr	ow		Reb	ounds	5								
NO.	Player	GP-GS	MIN	AVG	FG-FGA	FG%	3FG-3FGA	3FG%	FT-FTA	FT%	OFF	DEF	тот	AVG	PF	DQ	Α	то	BLK	STL	PTS	AVG
22	CLARK, Caitlin	7-7	226:53	32.4	60-132	.455	18-58	.310	49-62	.790	1	47	48	6.9	14	0	48	18	4	10	187	26.7
25	CZINANO, Monika	7-7	208:01	29.7	49-75	.653	0-0	.000	23-34	.676	13	36	49	7.0	11	0	11	12	2	4	121	17.3
14	WARNOCK, McKenna	7-7	207:35	29.7	26-54	.481	14-36	.389	9-11	.818	3	38	41	5.9	18	1	10	10	1	7	75	10.7
20	MARTIN, Kate	7-7	192:06	27.4	17-37	.459	9-18	.500	2-4	.500	7	22	29	4.1	15	1	19	9	0	6	45	6.4
45	STUELKE, Hannah	7-0	82:08	11.7	18-33	.545	1-5	.200	7-14	.500	10	20	30	4.3	13	0	6	9	1	3	44	6.3
24	MARSHALL, Gabbie	7-7	194:16	27.8	16-46	.348	7-29	.241	1-2	.500	0	11	11	1.6	10	0	8	4	1	12	40	5.7
2	MCCABE, Taylor	3-0	35:16	11.8	5-14	.357	5-12	.417	0-0	.000	1	3	4	1.3	3	0	2	2	0	0	15	5.0
1	DAVIS, Molly	7-0	142:06	20.3	12-25	.480	4-11	.364	7-9	.778	5	13	18	2.6	6	0	16	14	3	7	35	5.0
34	EDIGER, AJ	2-0	10:33	5.3	1-2	.500	0-0	.000	4-5	.800	1	3	4	2.0	2	0	1	0	0	0	6	3.0
40	GOODMAN, Sharon	2-0	09:08	4.6	2-3	.667	0-0	.000	1-1	1.000	0	0	0	0.0	2	0	0	2	0	1	5	2.5
44	O'GRADY, Addison	7-0	50:29	7.2	6-12	.500	1-1	1.000	1-2	.500	7	8	15	2.1	2	0	2	1	2	1	14	2.0
13	WETERING, Shateah	2-0	17:37	8.8	1-2	.500	1-2	.500	1-2	.500	2	2	4	2.0	1	0	3	1	1	2	4	2.0
3	AFFOLTER, Sydney	6-0	48:51	8.1	3-12	.250	0-6	.000	5-5	1.000	1	7	8	1.3	7	0	3	1	0	1	11	1.8
Теа	m										9	16	25					2				
Tot	al	7	1425		216-447	.483	60-178	.337	110-151	.728	60	226	286	40.9	104	2	129	85	15	54	602	86.0
Ор	ponents	7	1425		174-442	.394	52-172	.302	73-106	.689	55	187	242	34.6	140	4	101	105	27	50	473	67.6

#### **Team Statistics**

	IOWA	OPF
Scoring	602	473
Points per game	86.0	67.6
Scoring margin	+18.4	-
Field goals-att	216-447	174-442
Field goal pct	.483	.394
3 point fg-att	60-178	52-172
3-point FG pct	.337	.302
3-pt FG made per game	8.6	7.4
Free throws-att	110-151	73-106
Free throw pct	.728	.689
F-Throws made per game	15.7	10.4
Rebounds	286	242
Rebounds per game	40.9	34.6
Rebounding margin	+6.3	-
Assists	129	101
Assists per game	18.4	14.4
Turnovers	85	105
Turnovers per game	12.1	15.0
Turnover margin	+2.9	-
Assist/turnover ratio	1.5	1.0
Steals	54	50
Steals per game	7.7	7.1
Blocks	15	27
Blocks per game	2.1	3.9
Winning streak	0	-
Home win streak	3	-
Attendance	23319	11639
Home games-Avg/Game	3-7773	2-5820
Neutral site-Avg/Game	-	2-1150

#### **Team Results**

i cum nesuits				
Date	Opponent		Score	Att.
11/07/2022	Southern U.	W	87-34	7417
11/10/2022	Evansville	W	115-62	7675
11/13/2022	at Drake	Wot	92-86	6424
11/17/2022	at Kansas St.	L	83-84	5215
11/20/2022	Belmont	w	73-62	8227
11/25/2022	vs Oregon St.	W	73-59	2299
11/27/2022	vs UConn	L	79-86	0



## **IIVA BASKETBALL (DIOWAWBB**

#### Game-by-Game Stats

			Tota	I	3-Point	ers	Free thr	rows		Rebo	ounds	5								
Opponent	Date	Score		FG-FGA	РСТ	3FG-3FGA	РСТ	FT-FTA	РСТ	OFF	DEF	тот	AVG	PF	Α	то	BLK	STL	PTS	AVG
Southern U.	11/07/2022	87-34	W	30-58	.517	11-36	.306	16-19	.842	7	44	51	51.0	13	18	19	3	7	87	87.0
Evansville	11/10/2022	115-62	W	43-67	.642	8-16	.500	21-32	.656	14	37	51	51.0	19	27	16	4	11	115	101.0
at Drake	11/13/2022	92-86	Wot	33-79	.418	9-27	.333	17-30	.567	14	29	43	48.3	19	21	11	1	11	92	98.0
at Kansas St.	11/17/2022	83-84	L	27-55	.491	6-20	.300	23-28	.821	4	32	36	45.3	20	19	13	0	6	83	94.3
Belmont	11/20/2022	73-62	W	24-57	.421	7-24	.292	18-23	.783	10	32	42	44.6	9	11	6	1	4	73	90.0
vs Oregon St.	11/25/2022	73-59	W	31-64	.484	6-19	.316	5-6	.833	5	30	35	43.0	14	18	9	5	6	73	87.2
vs UConn	11/27/2022	79-86	L	28-67	.418	13-36	.361	10-13	.769	6	22	28	40.9	10	15	11	1	9	79	86.0
Total		602		216-447	.483	60-178	.337	110-151	.728	60	226	286	40.9	104	129	85	15	54	602	86.0
Opponents		473		174-442	.394	52-172	.302	73-106	.689	55	187	242	34.6	140	101	105	27	50	473	67.6

#### **Iowa Averages**

Games Played	Points/ game	FG Pct	3FG Pct	FT Pct	Rebounds/ game	Assists/ game	Turnovers/ game	Assist/Turnover ratio	Steals/ game	Blocks/ game
7	86.0	48.3	33.7	72.8	40.9	18.4	12.1	1.5	7.7	2.1



### **IIVA BASKETBALL (DIOWAWBB**

#### Game-by-Game Results & Leaders

#### **Game Records**

Record	Overall	Home	Away	Neutral
ALL GAMES	5-2	3-0	1-1	1-1
CONFERENCE	0-0	0-0	0-0	0-0
NON-CONFERENCE	5-2	3-0	1-1	1-1

#### **Team Results**

Date	Opponent		Score	Att.	High Points	High Rebounds
11/07/2022	Southern U.	W	87-34	7417	(20) CLARK, Caitlin	(9) CLARK, Caitlin
11/10/2022	Evansville	W	115-62	7675	(26) CLARK, Caitlin	(8) WARNOCK, McKenna
						(8) STUELKE, Hannah
11/13/2022	at Drake	Wot	92-86	6424	(36) CZINANO, Monika	(11) CZINANO, Monika
11/17/2022	at Kansas St.	L	83-84	5215	(27) CLARK, Caitlin	(10) CLARK, Caitlin
11/20/2022	Belmont	W	73-62	8227	(33) CLARK, Caitlin	(10) CZINANO, Monika
11/25/2022	vs Oregon St.	W	73-59	2299	(28) CLARK, Caitlin	(9) CLARK, Caitlin
11/27/2022	vs UConn	L	79-86	0	(25) CLARK, Caitlin	(7) CZINANO, Monika
		•				(7) CLARK, Caitlin

#### **Attendance Summary**

	Games	Attend	Avg/Game
Home	3	23319	7773
Away	2	11639	5820
Neutral	2	2299	1150
Total	7	37257	5322



### **IUVIA BASKETBALL** (alowawbb)

#### Season & Career Bests

Season Bests Plaver	Points	3-Pointers	Rebounds	Assists	Blocks	Steals
#1 Molly Davis	9, at Kansas St. (11/17/22)	1, 3x, last vs. Belmont (11/20/22)	7, vs. Evansville (11/10/22)	5, vs. Evansville (11/10/22)	2, vs. Oregon St. (11/25/22)	3, at Drake (11/13/22)
#2 Taylor McCabe	9, vs. Southern (11/7/22)	3, vs. Southern (11/7/22)	2, vs. Evansville (11/10/22)	1, 2x, last vs. Evansville (11/10/22)	0.5, vs. Belmont (11/20/22)	-
#3 Sydney Affolter	7, vs. Evansville (11/10/22)	-	4, vs. Evansville (11/10/22)	2, vs. Evansville (11/10/22)	0.5, vs. UConn (11/27/22)	1, vs. Evansville (11/10/22)
#4 Kylie Feuerbach	-	-	-	-	-	-
#13 Shateah Wetering	3, vs. Southern (11/7/22)	1, vs. Southern (11/7/22)	3, vs. Southern (11/7/22)	3, vs. Southern (11/7/22)	1, vs. Southern (11/7/22)	1, vs. Southern (11/7/22)
#14 McKenna Warnock	15, vs. Evansville (11/10/22)	3, 3x, last vs. UConn (11/27/22)	8, 4x last vs. Belmont (11/20/22)	2, 4x, last vs. UConn (11/27/22)	1, 2x, last vs. UConn (11/27/22)	3, at Drake (11/13/22)
#20 Kate Martin	20, vs. UConn (11/27/22)	6, vs. UConn (11/27/22)	6, 2x, last vs. Oregon St. (11/25/22)	6, at Kansas St. (11/17/22)	0.5, 2x, last vs. Belmont (11/20/22)	2, vs. UConn (11/27/22)
#22 Caitlin Clark	33, vs. Belmont (11/20/22)	4, at Drake (11/13/22)	9, 2x, last vs. Oregon St. (11/25/22)	12, vs. Evansville (11/10/22)	2, vs. Oregon St. (11/25/22)	2, 4x, last vs. UConn (11/27/22)
#23 Jada Gyamfi	_	-	-	_	_	-
#24 Gabbie Marshall	10, vs. UConn (11/27/22)	2, 2x, last vs. UConn (11/27/22)	3, vs. Southern (11/7/22)	2, 2x, last vs. UConn (11/27/22)	0.5, vs. UConn (11/27/22)	4, vs. Oregon St. (11/25/22)
#25 Monika Czinano	36, at Drake (11/13/22)	-	11, at Drake (11/13/22)	3, vs. Southern (11/7/22)	2.5, at Drake (11/13/22)	1, 3x, last at Kansas St. (11/17/22)
#34 AJ Ediger	4, vs. Evansville (11/10/22)	-	4, vs. Southern (11/7/22)	1, vs. Southern (11/7/22)	0.5, vs. Evansville (11/10/22)	-
#40 Sharon Goodman	3, vs. Southern (11/7/22)	-	-	-	-	1, vs. Southern (11/7/22)
#44 Addison O'Grady	5, vs. Evansville (11/10/22)	1, vs. Southern (11/7/22)	5, vs. Evansville (11/10/22)	1, 2x, last at Drake (11/13/22)	2.5, vs. Evansville (11/10/22)	1, vs. Oregon St. (11/25/22)
#45 Hannah Stuelke	14, vs. Evansville (11/10/22)	-	8, vs. Evansville (11/10/22)	3, vs. Evansville (11/10/22)	1, 2x, last at Drake (11/13/22)	1, 2x, last at Kansas St. (11/17/22)

#### Career Bests

Plaver	Points	3-Pointers	Rebounds	Assists	Blocks	Steals
#1 Molly Davis	33, vs. Ohio (3/12/21)	6, 2x, last at Akron (1/23/21)	10, 2x, last at Ohio (1/2/21)	12, at Buffalo (12/29/21)	2, vs. Oregon St. (11/25/22)	5, 2x, last at N'Eastern(11/21)
#2 Taylor McCabe	9, vs. Southern (11/7/22)	3, vs. Southern (11/7/22)	2, vs. Evansville (11/10/22)	1, 2x, last vs. Evansville (11/10/22)	-	-
#3 Sydney Affolter	8, vs. Southern (11/17/21)	1, 2x last vs. Illinois St. (3/18/22)	8, at Wisconsin (2/3/22)	2, 2x, last vs Evansville (11/10/22)	1, 3x, last at Minnesota (1/20/22)	2,2x, last at Wisconsin (2/3/22)
#4 Kylie Feuerbach	10, vs. Illinois (1/23/22)	2, 2x, last vs. Illinois (1/23/22)	5, vs. Evansville (1/2/22)	6, vs. New Hampshire (11/9/21)	1, 5x, last at Wisconsin (2/3/22)	24x,last.vs.Minnestoa (2/9/22)
#13 Shateah Wetering	3, vs. Southern (11/7/22)	1, vs. Southern (11/7/22)	2, 2x, last vs. Western III. (12/22/20)	3, vs. Southern (11/7/22)	1, vs. Southern (11/7/22)	1, vs. Southern (11/7/22)
#14 McKenna Warnock	25, at Penn State (1/25/22)	7, at Nebraska (1/9/22)	17, at Northwestern (1/9/21)	7, 2x, last vs. UCF (12/18/21)	2, 5x, last at Iowa St. (12/8/21)	3, 4x, last vs. Michigan (2/27/22)
#20 Kate Martin	20, vs. UConn (11/27/22)	6 vs. UConn (11/27/22)	11, vs. Nebraska (3/5/22)	11, vs. Penn St. (2/18/21)	3, 3x last vs. Illinois St. (3/18/22)	4,2x, last vs. Purdue (3/10/21)
#22 Caitlin Clark	46, at Michigan (2/6/22)	9, at Maryland (2/23/21)	13, 2x, last at Minnesota (1/20/22)	18, at Penn St. (1/25/22)*	3, vs. N'Western (3/4/22)	5, at Rutgers (2/24/22)
#23 Jada Gyamfi	-	-	-	-	-	-
#24 Gabbie Marshall	27, at Rutgers (3/11/21)	7, vs. Rutgers (3/11/21)	7, vs. Rutgers (3/11/21)	6, 2x, last vs. Rutgers (12/31/20)	1, 6x, last vs. Creigton (3/20/22)	6, vs. Western III. (12/22/20)
#25 Monika Czinano	38, vs. Purdue (3/10/21)	-	17, at Nebraska (12/28/19)	5, 2x, last at Iowa St. (12/8/21)	4, vs. Western III. (12/22/20)	2,5x, last at Nwestern (1/28/22)
#34 AJ Ediger	6, at Penn St. (1/25/22)	-	3, 3x, last vs. Illinois (1/23/22)	2, at Nebraska (1/9/22)	0.5, vs. Evansville (11/10/22)	-
#40 Sharon Goodman	12, vs. Western III. (12/22/20)	-	9, vs. Western III. (12/22/20)	1, x3, vs. Nebraska (3/6/21)	2, 4x, last at Wisconsin (2/28/21)	1,5x, last at Wisconsin (2/28/21)
#44 Addison O'Grady	16, at Wisconsin (2/3/22)	1, vs. Southern (11/7/22)	12, vs. Evansville (1/2/22)	2,2x last vs. Michigan (2/27/22)	4, vs. Nebraska (3/5/22)	2,2x, last at Maryland (2/14/22)
#45 Hannah Stuelke	14, vs. Evansville (11/10/22)	_	8, vs. Evansville (11/10/22)	3, vs. Evansville (11/10/22)	1, vs. Southern (11/7/22)	1, vs. Southern (11/7/22)

BOLD - set career best during current season ^-- set school single-game record



### **IIVA BASKETBALL** (alowawab

#### The Last Time...

#### The Last Time a Player ...

Had 30 or more points Iowa - - 33, Caitlin Clark, vs. Belmont, 11/20/22 Opponent - - 30, Deja Winters, Minnesota, 2/9/22

Made at least 80% of her FGA (10 att.) Iowa - - .818 (9-11), Monika Czinano,vs Nebraska, 3/5/22 Opponent - - .833 (10-12), Alexis Markowski, Nebraska, 1/16/22

Made 100% of her FTA (10 att.) Iowa - - 1.000 (12-12), Caitlin Clark, vs. Nebraska, 1/16/22 Opponent - - 1.000 (10-10), Leigha Brown, Michigan, 2/25/21

Had 15 or more rebounds Iowa - - 16, Monika Czinano, at Northwestern, 1/28/22 Opponent - - 15, Naz Hillmon, Michigan, 2/27/22

Had 10 or more assists Iowa - - 12, Caitlin Clark, Evansville, 11/10/22 Opponent - - 10, Evina Westbrook, UConn, 3/27/21

Had 5 or more blocks Iowa - - 8, Amanda Ollinger, vs. Maryland, 1/9/20 Opponent - - 5, Mackenzie Holmes, Indiana, 2/7/21

Had 5 or more steals Iowa - - 5, Caitlin Clark, at Rutgers, 2/24/22 Opponent - - 5, Deja Winters, Minnesota, 2/9/22

#### The Last Time A Team . . .

Scored 100 or more points Iowa - - 115, Evansville, 11/10/22^ Opponent - - 104, Maryland, 3/13/21

Scored 40 or fewer points Iowa - - 40, vs. Illinois, 2/10/77 Opponent - - 34, vs. Southern U, 11/7/22

**Won an overtime game** Iowa - - 92-86, at Drake, 11/13/22 Opponent - - 92-87, vs Ohio State, 2/4/21

Made at least 60% of its FGA (20 att.) Iowa - - .641 (43-67), Evansville, 11/10/22 Opponent - - .612 (41-67), Maryland, 2/23/21

Made at least 50% of its 3-pt. FGA (8 att.) Iowa - - .500 (6-16), Evansville, 11/10/22 Opponent - - .682 (15-22), Maryland, 2/23/21

**Made at least 90% of its FTA (10 att.)** Iowa - - .952 (20-21), Illinois State, 3/22/22 Opponents - - .938, Rutgers, 12/31/20

\* - Carver-Hawkeye Arena record ^ - school record



#### IOWA RECORD WHEN...

Playing at home:       3-0         Playing on the road:       1-1         Playing on a neutral floor:       1-1
Leading at the half:4-2 Trailing at the half:1-0 Tied at the half:0-0
Wearing white       1-1         Wearing black:       2-1         Wearing gold:       2-0         Wearing pink:       0-0
Scoring 90+ points
Allowing 80+ points:         1-2           Allowing 70-79 points:         1-0           Allowing 60-69 points:         1-0           Allowing 59 or fewer points:         2-0
Shooting at least 50% FG:
Shooting at least 40% 3-pt. FG:1-0 Shooting less than 40% 3-pt. FG:4-2
Shooting at least 80% FT:
Most 1st half points:54 Most 2nd half points:61
Fewest opponent 1st half points:
Iowa has more rebounds:
Iowa has more assists:4-1 Opponent has more assists:1-1 Assists are equal:0-0
Iowa has fewer turnovers:
Iowa has more steals:
Playing on Sunday:       2-1         Playing on Monday:       1-0         Playing on Tuesday:       0-0         Playing on Wednesday:       0-0         Playing on Thursday:       1-1         Playing on Friday:       1-0         Playing on Saturday:       0-0
Playing on BTN
Playing on ESPN+         .1-1           Playing on FS1         0-0           Playing on ABC         0-1

### BASKETBALL **@IOWAWBB**

#### **Points-Rebounds-Assists**

0	Dete	C		1	2	3	13	14	20	22	24	25	34	40
Opponent	Date	Score		DAVIS,MOLL	MCCABE, TAY	AFFOLTER,S	WETERING,S	WARNOCK, MC	MARTIN, KAT	CLARK,CAIT	MARSHALL,G	CZINANO,MO	EDIGER,AJ	GOODMAN,SH
Southern U.	11/07/2022	87-34	W	7-3-4	9-1-1	4-0-0	3-3-3	5-8-0	5-4-2	20-9-1	6-3-1	10-4-3	2-4-1	3-0-0
Evansville	11/10/2022	115-62	W	5-7-5	6-2-1	7-4-2	1-1-0	15-8-2	6-0-1	26-5-12	1-1-1	23-7-0	4-0-0	2-0-0
at Drake	11/13/2022	92-86	Wot	4-4-3	DNP	DNP	DNP	11-3-2	0-6-3	28-5-9	6-2-2	36-11-1	DNP	DNP
at Kansas St.	11/17/2022	83-84	L	9-1-0	DNP	0-1-0	DNP	12-8-2	4-6-6	27-10-7	5-0-1	18-3-2	DNP	DNP
Belmont	11/20/2022	73-62	W	7-1-2	0-1-0	0-1-0	DNP	6-8-1	6-5-1	33-3-5	5-1-0	9-10-2	DNP	DNP
vs Oregon St.	11/25/2022	73-59	W	3-1-1	DNP	0-2-1	DNP	12-2-1	4-6-4	28-9-8	7-2-1	17-7-2	DNP	DNP
vs UConn	11/27/2022	79-86	L	0-1-1	DNP	0-0-0	DNP	14-4-2	20-2-2	25-7-6	10-2-2	8-7-1	DNP	DNP
	D. I.			44	45									
Opponent	Date	Score		O'GRADY,AD	STUELKE,HA									
Southern U.	11/07/2022	87-34	W	3-4-1	10-6-1									
Evansville	11/10/2022	115-62	W	5-5-0	14-8-3									
at Drake	11/13/2022	92-86	Wot	2-1-1	5-5-0									



Belmont

vs UConn

at Kansas St.

vs Oregon St.

11/17/2022 83-84 L

11/25/2022 73-59 W

11/20/2022 73-62

11/27/2022 79-86

6-5-1 7-4-0

0-0-0

2-2-1

2-0-0

0-3-0

2-2-0

0-0-0

W

L



## **BASKETBALL @IOWAWBB**

#### Season Highs And Lows/Specialty Statistics

ATEGORY	High	<u>10WA</u> 115, vs Evansville (11/10/22)	OPPONENTS 86, 2x, last vs. UConn (11/27/22)		GAME-BY-GA	IME SPE	HALTY	STAT	5
	Low	73, 2x, last vs. Oregon St. (11/25/22)	34, vs. Southern (11/7/22)			Pts. Off TO's	Pts. in Paint	2nd Chance	 Fast
Made	High Low	43, vs. Evansville (11/10/22) 24, Belmont (11/20/22)	33, vs. UConn (11/27/22) 12, vs. Southern (11/7/22)	<b>Date</b> 11/7	<b>Opponent</b> Southern	<b>IA-Opp.</b> 25-6	<b>IA-Opp.</b> 32-4	<b>IA-Opp.</b> 11-2	<b>IA-Opp</b> 9-0
Att.	High Low	79, at Drake (11/13/22) 55, at Kansas St. (11/17/22)	69, vs. UConn (11/27/22) 57, vs. Southern (11/7/22)	11/10 11/13 11/13	Evansville Drake Kansas State	18-17 21-9 5-22	62-14 48-48 36-26	8-9 12-8 0-7	26-3 4-4 13-12
	High Low	.642, vs. Evansville (11/10/22) .418, 2x, last vs. UConn (11/27/22)	.551, vs. UConn (11/27/22) .211, vs. Southern (11/7/22)	11/20 11/25 11/27	Belmont Oregon St. UConn	9-5 12-8 21-12	22-18 32-24 22-30	9-6 5-6 5-15	13-4 12-0 16-7
Made	High Low	13, vs. UConn (11/27/22) 6, 2x, last vs. Oregon St. (11/25/22)	11, at Kansas St. (11/17/22) 6, 3x, last vs. Oregon St (11/25/22)		Total Average	111-79 15.9-11.3	254-164 38.3-23.4	50-53 7.1-7.6	77-130 13.3-18.6
Att.	High Low	36, 2x, last vs. Uconn (11/27/22) 16, vs. Evansville (11/10/22)	36, at Kansas St. (11/17/22) 17, 2x, last vs. Oregon St (11/25/22)						
%	High Low	.500. vs. Evansville (11/10/22) .292 vs Belmont (11/20/22)	.400, vs. UConn (11/27/22) .240, vs. Southern (11/7/22)						
	High Low	23, at Kansas St. (11/17/22) 5, vs. Oregon St. (11/25/22)	17, 2x, last at Kansas St. (11/17/22) 2, vs. UConn (11/27/22)						
	High Low	32, vs. Evansville (11/10/22) 6, vs. Oregon St. (11/25/22)	25, 2x, last at Drake (11/13/22) 6, vs. UConn (11/27/22)						
<u>(min. 10)</u>	High Low	.842, vs. Southern (11/7/22) .567, at Drake (11/13/22)	.900 vs. Oregon St. (11/25/22) .640, vs. Evansville (11/10/22)						
Reh.	High Low	14, 2x, last at Drake (11/13/22) 4, at Kansas St. (11/17/22)	11, vs. UConn (11/27/22) 2, vs. Southern (11/7/22)						
Reb.	High Low	44, vs. Southern (11/7/22) 22, vs. UConn (11/27/22)	48, at Drake (11/13/22) 14, vs. Evansville (11/10/22)						
l Reb.	High Low	51. 2x, last vs. Evansville (11/10/22) 28, vs. UConn (11/27/22)	48, at Drake (11/13/22) 22, vs. Southern (11/7/22)						
ists	High Low	27, vs. Evansville (11/10/22) 11, vs. Belmont (11/20/22)	30. vs. UConn (11/27/22) 6, vs. Southern (11/7/22)						
als	High Low	11, 2x, last at Drake (11/13/22) 4, vs. Belmont (11/22/20)	5, at Drake (11/13/22) 2, vs. Belmont (11/20/22)						
cks	High Low	5, vs. Oregon St. (11/25/22) 1, at Drake (11/13/22)	9, at Drake (11/13/22) O, vs. Southern (11/7/22)						
novers	High Low	19, vs. Southern (11/7/22) 6, vs. Belmont (11/20/22)	23, at Drake (11/13/22) 6, vs. Belmont (11/20/22)						
ls	High Low	20, at Kansas St. (11/17/22) 9, vs. Belmont (11/20/22)	25, vs. Evansville (11/10/22) 13, 2x. last vs. UConn (11/27/22)						

#### IOWA AND OPPONENT INDIVIDUAL HIGH PERFORMANCES

CATEGORY		IOWA		OPPONENTS
Points	36	Monika Czinano at Drake (11/13/22)	24	3x, last, 2 players, Kansas St. (11/17/22)
Field Goals Made	14	Monika Czinano at Drake (11/13/22)	10	Katie Dinnebier, Drake (11/13/22)
Field Goals Attempted	28	Caitlin Clark, at Drake (11/13/22)	19	Serena Sundell, Kansas St. (11/17/22)
3-Point Field Goals Made	6	Kate Martin vs UConn (11/27/22)	6	Sarah Shematsi, Kansas St. (11/17/22)
3-Point Field Goals Attempted	14	Caitlin Clark at Drake (11/13/22)	10	Sarah Shematsi, Kansas St. (11/17/22)
Free Throws Made	13	Caitlin Clark at Kansas St. (11/17/22)	12	Gabby Gregory, Kansas St. (11/17/22)
Free Throws Attempted	16	Caitlin Clark at Kansas St. (11/17/22)	14	Gabby Gregory, Kansas St. (11/17/22)
Total Rebounds	11	Monika Czinano at Kansas St. (11/17/22)	14	Jelena Mitrovic, Oregon St. (11/22/25)
Assists	12	Caitlin Clark vs. Evansville (11/10/22)	5	3x, last Destinee Wells, Belmont (11/20/22)
Steals	4	Gabbie Marshall vs. Oregon St. (11/25/22)	3	5x, last Noelle Mannen, Oregon St. (11/25/22)
Blocks	2	Clark and Davis vs. Oregon St. (11/25/22)	5	Anna Miller, Drake (11/13/22)



### **IIVA BASKETBALL** (alowawbb)

#### **BOX SCORES (GAMES 1-4)**

ve	CAA.					1		2 Car	ther ver-Ha 23 Wo	wkeye	Arena	i , lov	ra City				Officia	ıls: Tirr	Daley, Karleens		dance: 7,
out	hern U 34		Ree	cord: 0-	<u> </u>																
				FG	3P	FT		bou		Fou		ΓP	AS	то	ST	Blo		+/-		ng By P	
	. Name		Min	M-A	M-A	M-A			тот		FD	·· .				BS	BA		1 <sup>st</sup> FG%	4-18	22.2
3	Taylor Williams	F	13:24	0-4	0-0	0-2	1	3	4		_	0	1	0	0	0	0	-11	3PT%	2-3	66.7
44	Raven White	С	25:07	0-3	0-0	1-2	0	2	2	_		1	0	2	1	0	0	-41	FT%	0-0	0
2	Aleighyah Fontenot	G	23:50	2-14	2-6	0-0	0	1	1			6	1	1	2	0	1	-36	2 <sup>nd</sup> FG%	1-12	8.3
4	Chloe Fleming	G	17:51	2-8	0-0	0-0	0	3	3	3	·	4	1	4	0	0	2	-13	3PT%	0-6	0.0
20	Amani McWain	G	27:51	3-11	2-7	0-0	0	1	1	0		8	0	0	3	0	0	-51	FT%	3-4	75
24	Kyanna Morgan		18:49	1-6	1-2	0-0	0	0	0	0		3	1	3	1	0	0	-20	3rd FG%	3-15	20.0
12	Tyneisha Metcalf		18:23	1-5	0-0	0-0	0	3	3	2		2	0	4	0	0	0	-33	3PT%	2-4	50.0
14	Soniyah Reed		14:08	1-2	1-2	0-0	0	1	1			3	0	0	1	0	0	-16	FT%	0-0	0
15	Sky Castro		10:27	0-0	0-0	0-0	0	0	0		-	0	0	1	3	0	0	-16	4th FG%	4-12	33.3
23	Osha Cummings		05:41	0-0	0-0	0-0	0	1	1	0	1	0	0	1	0	0	0	-5	3PT%	2-4	50.0
32	Xyllize Harrison		03:57	0-0	0-0	0-0	1	0	1	5	1	0	0	1	0	0	0	4	FT%	1-4	25
22	Sirviva Legions		16:48	2-4	0-0	3-4	0	2	2	0	3	7	2	0	0	0	0	-30	GM EG%	12-57	21.1
5	Ravon Robertson		03:44	0-0	0-0	0-0	0	0	0	0	0	0	0	0	0	0	0	3	3PT%	6-17	35.3
Tear	n						0	3	3	-		0		1					FT%	4-8	
				12-57	6-17	4-8	0 2	3 20	3 22	24	_	0 34	- 1	18	11	0	3	-53		4-8 Ball Reb	50.0
Tota	ls		Rei	cord: 1-0	0		2	20	22		13	-	- 1	18		Foul	Is::N	-53 ONE	Dead	Ball Reb	50.0 ounds: 3
Fear Fota	- 87			FG	0 3P	F	2	20 Reb	22 0und	s F	13 3	-	Te	18 echn	ical	Foul	ls::N		Dead	Ball Reb	50.0 ounds: \$
ota wa	- 87 Name		Min	FG M-A	0 3P M-A	F1 M-	2	20 Reb	22 Dund	S F	13 Duls	34 TP	Te	18 echn	ST	Foul Blo BS	IS::N	0NE +/-	Dead Shooti 1 <sup>st</sup> FG%	Ball Reb ng By P 4-12	50.0 ounds: 3 eriod 33.3
ota wa NO.	- 87 Name McKenna Warnock	F	Min 24:24	FG M-A 2-6	0 3P M-A 1-5	F1 M-1	2 7 0	20 Rebor D	22 Dund R TC 3 8	s For	Duls FD	34 TP 5	Te AS 0	18 echn TO	ical ST	Foul Blo BS	IS::N	+/- 32	Dead Shootii 1 <sup>st</sup> FG% 3PT%	ng By P 4-12 0-8	50.0 ounds: eriod 33.3 0.0
va 14 25	- 87 Name McKenna Warnock Monika Czinano	C	Min 24:24 20:43	FG M-A 2-6 3-4	3P M-A 1-5 0-0	F1 M-1 0-1 4-3	2 A   D	20 Reb or D 0 8 1 3	22 pund R TC 3 8 3 4	s Fr T PF	13 5001s FD 1 6	34 TP 5 10	Te AS 0 3	18 schn 1 3	ical ST	Foul BIC BS 1 0	DCKS BA 0 0	+/- 32 29	Dead Shootii 1 <sup>st</sup> FG% 3PT% FT%	ng By P 4-12 0-8 7-9	50.0 punds: 3 eriod 33.3 0.0 77.8
vota 14 25 20	- 87 - 87 Mame Morika Czinano Kate Martin	C	Min 24:24 20:43 22:42	FG M-A 2-6 3-4 2-4	3P M-A 1-5 0-0 1-3	FT M-1 0-1	2 A 1 5 0	20 Reb 0 8 1 3 1 3	22 pund R TC 3 8 3 4 3 4	s Fr T PF 0 1	DUIS FD 1 6 1	5 10 5	Te AS 0 3 2	18 echn 1 3 1	ical ST 1 1	Foul Blc BS 1 0 0	DCKS BA 0 0 0	+/- 32 29 29	Dead Shootii 1 <sup>st</sup> FG% 3PT% FT% 2 <sup>nd</sup> FG%	Ball Reb ng By P 4-12 0-8 7-9 9-16	50.0 punds: 3 eriod 33.3 0.0 77.8 56.3
vwa 14 25 20 22	- 87 Name McKenna Warnock Monika Czinano Kate Martin Caitlin Clark	C G G	Min 24:24 20:43 22:42 20:13	FG M-A 2-6 3-4 2-4 6-10	3P M-A 1-5 0-0 1-3 3-6	F1 M-1 0-1 4-1 5-1	2 7	20 Reb 0 8 1 3 1 3 0 9	22 pund R TC 3 8 3 4 3 4 9 9	s Fr T PF 0 1 2	Duls FD 1 6 1 8	34 5 10 5 20	Te AS 0 3 2 1	18 echn 1 3 1 4	In ST	Foul Blc BS 1 0 0 0	DCKS BA 0 0 0 0	+/- 32 29 29 30	Dead Shooti 1 <sup>st</sup> FG% 3PT% FT% 2 <sup>nd</sup> FG% 3PT%	ng By P 4-12 0-8 7-9 9-16 6-13	50.0 punds: 3 a3.3 0.0 77.8 56.3 46.2
vva 14 25 20 22 24	- 87 Name McKenna Warnock Monika Czinano Kate Martin Caitlin Clark Gabbie Marshall	C	Min 24:24 20:43 22:42 20:13 22:00	FG M-A 2-6 3-4 2-4 6-10 3-8	3P M-A 1-5 0-0 1-3 3-6 0-5	FT M-1 0-1 5-1 0-1	2 7 7 0	20 Reb 0 8 1 3 1 3 0 9 0 3	22 pund R TC 3 8 3 4 3 4 3 4 3 3	s Fr T PF 0 1 2 1	Duls FD 1 6 1 8 0	34 5 10 5 20 6	Te AS 0 3 2 1 1	18 echn 1 3 1 4 1	ical ST 1 1 1 1 0	Foul BS 1 0 0 0 0	0 0 0 0 0 0 0 0 0 0	+/- 32 29 29 30 29	Dead Shootii 1 <sup>st</sup> FG% 3PT% FT% 2 <sup>nd</sup> FG% 3PT% FT%	ng By P 4-12 0-8 7-9 9-16 6-13 4-4	50.0 punds: 3 33.3 0.0 77.8 56.3 46.2 100
vva 14 25 20 22 24 1	-87 Name McKenna Warnock Monika Czinano Kate Martin Caitlin Clark Gabbie Marshall Moly Davis	C G G	Min 24:24 20:43 22:42 20:13 22:00 23:34	<b>FG</b> <b>M-A</b> 2-6 3-4 2-4 6-10 3-8 3-5	3P M-A 1-5 0-0 1-3 3-6 0-5 1-3	FT M-J 0-I 5-1 0-I	2 7 0 7 0 0 0	20 Reb 0 8 1 3 1 3 0 8 0 8 0 3 0 3	22 pund R TC 3 4 3 4 3 4 3 4 3 3 3 3	s Fr T PF 0 1 2 1 0 2	Duls FD 1 6 1 8 0 1	5 10 5 20 6 7	Te AS 0 3 2 1 1 4	18 echn 1 3 1 4 1 3	ical 5 ST 1 1 1 1 0 0	Foul BIC BS 1 0 0 0 0 0	0 0 0 0 0 0 0 0 0 0 0 0 0	+/- 32 29 30 29 26	Dead Shooti 1 <sup>st</sup> FG% 3PT% FT% 2 <sup>nd</sup> FG% 3PT%	ng By P 4-12 0-8 7-9 9-16 6-13	50.0 bunds: 3 33.3 0.0 77.8 56.3 46.2 100
NO. 14 25 20 22 24 1 44	Is - 87 Markenna Warnock Monika Czinano Kate Martin Catiltin Clark Gabbie Marshall Molly Davis Addison O'Grady	C G G	Min 24:24 20:43 22:42 20:13 22:00 23:34 08:44	<b>FG</b> <b>M-A</b> 2-6 3-4 2-4 6-10 3-8 3-5 1-1	3P M-A 1-5 0-0 1-3 3-6 0-5 1-3 1-1	FT M-1 0-1 0-1 0-1 0-1	2 7 0 7 0 0 0 0 0	20 Reb 0 8 1 3 1 3 0 9 0 3 0 3 0 3 0 3 0 3 0 3 0 3 0 3	22 <b>bund</b> <b>R</b> TC 3 8 3 4 3 4 3 4 3 3 3 3 3 3 4	s Fr T PF 0 1 2 1 2 0 2 0	13 ( FD 1 6 1 8 0 1 2	TP 5 10 5 20 6 7 3	Te AS 0 3 2 1 1 4 1	18 echn 1 3 1 4 1 3 0	ical 5 ST 1 1 1 1 1 0 0 0	Foul Bic BS 1 0 0 0 0 0 0 0	0 0 0 0 0 0 0 0 0 0 0 0 0 0 0	+/- 32 29 29 30 29 26 12	Dead Shootii 1 <sup>st</sup> FG% 3PT% FT% 2 <sup>nd</sup> FG% 3PT% FT%	ng By P 4-12 0-8 7-9 9-16 6-13 4-4	50.0 punds: 3 eriod 33.3 0.0 77.8 56.3
vva 14 25 20 22 24 1 44 3	Is - 87 Name Morika Czinano Kate Martin Caitlin Clark Gabbie Marshall Molly Davis Addison O'Grady Sydney Alfolter	C G G	Min 24:24 20:43 22:42 20:13 22:00 23:34 08:44 09:09	<b>FG</b> <b>M-A</b> 2-6 3-4 2-4 6-10 3-8 3-5 1-1 0-1	3P M-A 1-5 0-0 1-3 3-6 0-5 1-3 1-1 0-1	FT M-1 0-1 0-1 0-1 0-1 0-1 0-1 0-1 0-1	2 7 0 5 0 7 0 0 0 0 4	20 Reb 0 8 1 3 1 3 0 8 0 8 0 8 0 8 0 8 0 8 0 8 0 8	22 ound R TO 3 8 3 4 3 4 9 9 3 3 3 3 3 3 4 0 0	s Fr T PF 0 1 2 1 2 0 1 0 1 0 1	13 ( FD 1 6 1 8 0 1 2 2	<b>TP</b> 5 10 5 20 6 7 3 4	Te AS 0 3 2 1 1 4 1 0	18 echn 1 3 1 4 1 3 0 0	ical ST 1 1 1 1 0 0 0 0 0	Foul BIC BS 1 0 0 0 0 0 0 0 0 0	DCks BA 0 0 0 0 0 0 0 0 0 0 0 0 0 0	+/- 32 29 29 30 29 26 12 11	Dead Shootii 1 <sup>st</sup> FG% 3PT% FT% 2 <sup>nd</sup> FG% 3 <sup>rd</sup> FG%	Ball Reb ng By P 4-12 0-8 7-9 9-16 6-13 4-4 10-15	50.0 punds: 3 eriod 33.3 0.0 77.8 56.3 46.2 100 66.7
vva 14 25 20 22 24 1 44 3 45	is - 87 Name McKenna Warnock Morika Czinano Kato Martin Catilin Clark Gabbie Marshall Molly Davis Addison O'Grady Sydney Affolter Hannah Stuelke	C G G	Min 24:24 20:43 22:42 20:13 22:00 23:34 08:44 09:09 14:27	Cord: 1-4 FG M-A 2-6 3-4 2-4 6-10 3-8 3-5 1-1 0-1 5-7	3P M-A 1-5 0-0 1-3 3-6 0-5 1-3 1-1 0-1 0-2	FT M-1 0-1 5-1 0-1 0-1 0-1 0-1 0-1 0-1 0-1	2 7 0 5 5 0 7 0 0 0 0 0 0 0 0 0	20 Reb 0 8 1 0 0 8 1 0 0 0 0 0 1 0 0 0 0 0 0 0 0 0	22 <b>Dund</b> <b>R</b> TC 3 & E 3 & 4 3 & 4 3 & 4 3 & 4 3 & 3 3 & 3 3 & 4 0 & 0 1 & 0 4 & 6 1 & 0 1 &	s Fi T PF 0 1 2 1 0 2 0 1 3	13 5 5 5 5 5 5 5 5 5 5 5 5 5	<b>TP</b> 5 10 5 20 6 7 3 4 10	Te AS 0 3 2 1 1 4 1 0 1	TO 1 1 3 1 4 1 3 0 0 3	ical ST 1 1 1 1 1 0 0 0 0 1	Foul Bic BS 1 0 0 0 0 0 0 0 1 1	DCks BA 0 0 0 0 0 0 0 0 0 0 0 0 0 0 0 0 0 0	+/- 32 29 29 30 29 26 12 11 19	Dead Shootii 1 <sup>st</sup> FG% 3PT% FT% 2 <sup>nd</sup> FG% 3PT% 3 <sup>rd</sup> FG% 3PT%	ng By P 4-12 0-8 7-9 9-16 6-13 4-4 10-15 1-4	50.0 bunds: a3.3 0.0 77.8 56.3 46.2 100 66.7 25.0 75
vva 14 25 20 22 24 1 44 3 45 13	is - 87 Name McKenna Warnock Monika Czinano Kate Marin Catilin Clark Gabbie Marshall Moly Davis Addison O'Grady Sydney Aftolter Hannah Stuelke Shateah Wetering	C G G	Min 24:24 20:43 22:42 20:13 22:00 23:34 08:44 09:09 14:27 09:10	Cord: 1-4 FG M-A 2-6 3-4 2-4 6-10 3-8 3-5 1-1 0-1 5-7 1-2	3P M-A 1-5 0-0 1-3 3-6 0-5 1-3 1-1 0-1 0-2 1-2	F1 M-1 0-1 0-1 0-1 0-1 0-1 0-1 0-1 0-1 0-1 0	2 7 0 5 0 7 0 0 0 0 0 0 0 0 0 0 0 0 0 0 0	20 Reb 0 8 1 3 0 8 0 8 0 8 0 8 0 8 0 8 0 8 0 8	22 22 22 22 22 22 22 23 3 4 3 4 3 4 3 4 3 4 3 4 3 4 3 4 3 4 3 4 3 4 3 4 4 3 4 4 3 4 4 3 4 4 3 4 4 3 4 4 3 4 4 3 4 4 3 4 4 3 4 4 5 4 4 5 4 4 5 4 5 4 5 4 5 4 5 5 6 6 6 6 6 6 6 6 6 6 6 6 6	s Fr pp 1 2 1 1 2 2 1 1 3 3 3 0	13 FD 1 5 FD 1 6 1 8 0 1 2 2 1 0	5 10 5 20 6 7 3 4 10 3	Te AS 0 3 2 1 1 4 1 0 1 3	TO 1 1 3 1 4 1 3 0 0 3 0 0 3 0	ical 5 ST 1 1 1 1 1 1 0 0 0 0 1 1 1	Foul Blc BS 1 0 0 0 0 0 0 0 0 0 1 1 1	BA 0 0 0 0 0 0 0 0 0 0 0 0 0	+/- 32 29 29 30 29 26 12 11 19 15	Dead Shootii 1 <sup>st</sup> FG% 3PT% FT% 2 <sup>nd</sup> FG% 3PT% 5T% 5T%	ng By P 4-12 0-8 7-9 9-16 6-13 4-4 10-15 1-4 3-4	50.0 bunds: 3 eriod 33.3 0.0 77.8 56.3 46.2 100 66.7 25.0
vva 14 25 20 22 24 1 44 3 45 13 2	ts - 87 Name Morika Cariano Kate Martin Caitlin Clark Gabbie Marshall Molly Davis Addison O'Grady Sydney Affolter Hannah Stuelke Shateah Wetering Taylor McCabe	C G G	Min 24:24 20:43 22:42 20:13 22:00 23:34 08:44 09:09 14:27 09:10 14:13	Cord: 1-1 FG M-A 2-6 3-4 2-4 6-10 3-8 3-5 1-1 0-1 5-7 1-2 3-8	3P M-A 1-5 0-0 1-3 3-6 0-5 1-3 1-1 0-1 0-2 1-2 3-8	F1 M-1 0-1 0-1 0-1 0-1 0-1 0-1 0-1 0-1 0-1 0	2 7 0 5 0 7 0 0 0 0 0 0 0 0 0 0 0 0 0 0 0	20 Reb 0 8 1 3 1 3 0 8 0 8 0 8 0 8 0 8 0 8 0 8 0 8	22 <b>Dund</b> <b>R</b> TC 3 8 3 4 3 4 9 9 9 9 3 3 3 3 4 9 0 9 9 9 9 3 3 3 4 0 0 0 0 1 0 0 0 1 0 0 0 0 0 0 0	s Fr T PPF 1 0 1 1 2 2 1 1 3 0 1 1 3 3 3 0 1	13 FD 1 6 1 8 0 1 2 2 1 0 0 0	TP 5 10 5 20 6 7 3 4 10 3 9	Te AS 0 3 2 1 1 1 4 1 0 1 3 1	TO 1 1 1 1 3 1 4 1 3 0 0 3 0 1	ical ST 1 1 1 1 1 0 0 0 0 1 1 0	Foul Blc BS 1 0 0 0 0 0 0 0 0 0 0 1 1 1 0	00000000000000000000000000000000000000	+/- 32 29 29 29 20 29 26 12 11 19 15 21	Dead Shooti 1 <sup>st</sup> FG% 3PT% FT% 2 <sup>nd</sup> FG% 3 <sup>rd</sup> FG% 3 <sup>rd</sup> FG%	ng By P 4-12 0-8 7-9 9-16 6-13 4-4 10-15 1-4 3-4 7-15	50.0 bounds:: eriod 33.3 0.0 77.8 56.3 46.2 100 66.7 25.0 75 46.7
vva 14 25 20 22 24 1 44 3 45 13 2 40	s s s s s s s s s s s s s s s s s s s	C G G	Min 24:24 20:43 22:42 20:13 22:00 23:34 08:44 09:09 14:27 09:10 14:13 05:55	Cord: 1-1 FG M-A 2-6 3-4 2-4 6-10 3-8 3-5 1-1 0-1 5-7 1-2 3-8 1-2	3P M-A 1-5 0-0 1-3 3-6 0-5 1-3 1-1 0-1 0-2 1-2 3-8 0-0	FT M	2 7 0 5 5 0 7 0 0 0 0 0 0 0 0 0 0 0 0 0 0	20 Reb 0 8 0 8 0 8 0 8 0 8 0 8 0 8 0 8	22 22 22 22 22 22 23 3 4 3 4 3 4 3 4 3 3 4 5 3 4 4 5 3 4 4 5 3 4 4 5 5 3 4 4 5 5 6 6 6 7 6 7 6 7 6 7 6 7 7 7 7 7 7 7 7 7 7 7 7 7	s Fr T PF 0 1 2 2 1 1 1 2 2 0 0 1 1 3 3 0 0 1 1	13 3 FD 1 6 1 8 0 1 2 2 1 0 0 0 1	<b>TP</b> 5 10 5 20 6 7 3 4 10 3 9 3	Te AS 0 3 2 1 1 1 4 1 0 1 3 1 0	TO 1 1 1 1 3 1 4 1 3 0 0 3 0 1 2	ical ST 1 1 1 1 1 0 0 0 1 1 0 1 1 1 1 1 1 1 1 1 1 1 1 1	Foul BIC BS 1 0 0 0 0 0 0 0 0 0 0 1 1 1 0 0 0	BA 0 0 0 0 0 0 0 0 0 0 0 0 0	+/- 32 29 29 30 29 26 12 11 19 15 21 5	Dead Shootii 1 <sup>st</sup> FG% 3PT% FT% 2 <sup>nd</sup> FG% 3 <sup>rd</sup> FG% 3 <sup>rd</sup> FG% 3 <sup>rd</sup> FG% 3PT% 4 <sup>th</sup> FG%	ng By P 4-12 0-8 7-9 9-16 6-13 4-4 10-15 1-4 3-4 7-15 4-11	50.0 50.0 50.0 50.0 56.3 56.3 46.2 100 66.7 25.0 75 46.7 36.4
va 10. 14 20 22 24 1 44 3 45 13 2 40	ts - 87 Name Morika Cariano Kate Martin Caitlin Clark Gabbie Marshall Molly Davis Addison O'Grady Sydney Affolter Hannah Stuelke Shateah Wetering Taylor McCabe	C G G	Min 24:24 20:43 22:42 20:13 22:00 23:34 08:44 09:09 14:27 09:10 14:13	Cord: 1-1 FG M-A 2-6 3-4 2-4 6-10 3-8 3-5 1-1 0-1 5-7 1-2 3-8	3P M-A 1-5 0-0 1-3 3-6 0-5 1-3 1-1 0-1 0-2 1-2 3-8	F1 M-1 0-1 0-1 0-1 0-1 0-1 0-1 0-1 0-1 0-1 0	2 7 0 5 0 7 0 0 0 0 0 0 0 0 0 0 0 0 0 0 0	20 Reb 0 8 0 8 0 8 0 8 0 8 0 8 0 8 0 8	22 22 22 22 22 22 22 22 22 22	s Fr PPF 0 1 2 1 1 0 2 0 1 3 3 0 1 1 1 1 1 1 1 1 1 1 1 1 1	13 FD 1 6 1 8 0 1 2 2 1 0 0 0	TP 5 10 5 20 6 7 3 4 10 3 9 3 2	Te AS 0 3 2 1 1 1 4 1 0 1 3 1	TO 1 1 3 1 4 1 3 0 0 3 0 1 2 0	ical ST 1 1 1 1 1 0 0 0 0 1 1 0	Foul Blc BS 1 0 0 0 0 0 0 0 0 0 0 1 1 1 0	Docks BA 0 0 0 0 0 0 0 0 0 0 0 0 0 0 0 0 0 0	+/- 32 29 29 29 20 29 26 12 11 19 15 21	Dead 1 <sup>44</sup> FG% 3PT% FT% 2 <sup>nd</sup> FG% 3PT% FT% 3 <sup>rd</sup> FG% 3PT% FT% 4 <sup>th</sup> FG% 3PT% FT%	ng By P 4-12 0-8 7-9 9-16 6-13 4-4 10-15 1-4 3-4 7-15 4-11 2-2	50.0 punds: 33.3 0.0 77.8 56.3 46.2 100 66.7 25.0 75 46.7 36.4 100
vva 14 25 20 22 24 1 44 3 45 13 2 40	Is - 87 Name McKenna Warnock Monika Czinano Kate Marin Califin Clark Gabbie Marshall Moly Davis Addison O'Grady Sydney Affolter Hannah Stuelke Shateah Wetering Taylor McCabe Shaten Goodman A J Ediger	C G G	Min 24:24 20:43 22:42 20:13 22:00 23:34 08:44 09:09 14:27 09:10 14:13 05:55	Cord: 1-1 FG M-A 2-6 3-4 2-4 6-10 3-8 3-5 1-1 0-1 5-7 1-2 3-8 1-2	3P M-A 1-5 0-0 1-3 3-6 0-5 1-3 1-1 0-1 0-2 1-2 3-8 0-0	FT M	2 7 0 5 0 7 0 0 0 0 0 0 0 0 0 0 0 0 0 0 0	20 Reb 0 8 0 8 0 8 0 8 0 8 0 8 0 8 0 8	22 22 22 22 22 22 22 22 22 22	s Fr PPF 0 1 2 1 1 0 2 0 1 3 3 0 1 1 1 1 1 1 1 1 1 1 1 1 1	13 3 FD 1 6 1 8 0 1 2 2 1 0 0 0 1	<b>TP</b> 5 10 5 20 6 7 3 4 10 3 9 3	Te AS 0 3 2 1 1 1 4 1 0 1 3 1 0	TO 1 1 1 1 3 1 4 1 3 0 0 3 0 1 2	ical ST 1 1 1 1 1 0 0 0 1 1 0 1 1 1 1 1 1 1 1 1 1 1 1 1	Foul BIC BS 1 0 0 0 0 0 0 0 0 0 1 1 1 0 0 0	BA 0 0 0 0 0 0 0 0 0 0 0 0 0	+/- 32 29 29 30 29 26 12 11 19 15 21 5	Dead Shootii 1 <sup>41</sup> FG% 3PT% FT% 2 <sup>nd</sup> FG% 3 <sup>rd</sup> FG% 3 <sup>rd</sup> FG% 3 <sup>rd</sup> FG% 3 <sup>rd</sup> FG% 3 <sup>rd</sup> FG%	ng By P 4-12 0-8 7-9 9-16 6-13 4-4 10-15 1-4 3-4 7-15 4-11 2-2 30-58	50.0 50.0 33.3 0.0 77.8 56.3 46.2 56.3 46.2 55.0 75 25.0 75 46.7 36.4 36.4 100 51.7

	SOU	IOW		0.011	1011						
Biggest lead	o (48140.00)	54 (4 <sup>th</sup> 1:13)			IOW	Perio	od b	y Pe	riod	Sco	oring
		/	Turnovera	6	25		1st	2nd	3rd	4th	TOT
Best Scoring Run	6(4 <sup>th</sup> 5:56)	19(2nd 5:49)	Paint	4	32			-	-		
Lead Changes		0	Second Chance	2	11	sou	10	5	8	11	34
Times Tied		1	Fast Breaks	0	9	IOW	15	28	24	20	87
Time with Lead	00:00	38:11	Bench	15	41	1000	15	20	24	20	6/

NC	AA						11/1:	<b>ю</b> 3/22 К	ketbal <b>wa a</b> napp C 3 Worr	t Dra	ake Des	Moin									Game Du	me: 2:00 PN rration: 2:1! lance: 6,424
lowa -	00		Dee	ord: 3-1												0	fficial	s: Mis	sy Bro	oks, Tom H	lalead, Nic	cole Brannor
lowa -	- 92		net	FG	3P	FT	Re	ebou	inds	Fo	uls					Blo	ocks	1		Shooti	ng By Pe	eriod
NO.	Name		Min	M-A	M-A	M-A	OR	DR	тот	PF	FD	TP	AS	то	ST	BS	BA	+/-	1 <sup>5</sup>	t FG%	9-17	52.9%
14	McKenna Warnock	F 2	28:09	4-7	3-5	0-0	0	3	3	5	0	11	2	2	3	0	0	9		3PT%	2-7	28.6%
25	Monika Czinano	0	37:13	14-21	0-0	8-14	5	6	11	0	11	36	1	1	0	1	3	16		FT%	2-3	66.7%
20	Kate Martin 0	G a	25:59	0-3	0-2	0-0	0	6	6	3	1	0	3	1	0	0	1	3	2 <sup>n</sup>	d FG%	6-16	37.5%
22	Caitlin Clark 0	G 4	42:58	9-28	4-14	6-9	1	4	5	4	6	28	9	4	2	0	2	5		3PT%	1-6	16.7%
24	Gabbie Marshall	G 4	40:45	2-9	2-6	0-0	0	2	2	2	0	6	2	0	3	0	0	9		FT%	6-7	85.7%
44	Addison O'Grady	(	04:48	1-1	0-0	0-0	1	0	1	1	0	2	1	0	0	0	0	-8	3"	d FG%	8-22	36.4%
1	Molly Davis	2	28:53	1-4	0-0	2-4	2	2	4	1	3	4	3	2	3	0	1	3	-	3PT%	4-7	57.1%
45	Hannah Stuelke	1	16:15	2-6	0-0	1-3	3	2	5	3	2	5	0	0	0	0	2	-7		FT%	1-2	50%
Tean	n						2	4	6			0		1					4 <sup>tl</sup>	h FG%	8-18	44.4%
Tota	ls			33-79	9-27	17-30	14	29	43	19	23	92	21	11	11	1	9	6	1	3PT%	2-5	40.0%
													Te	chn	ical	Fou	ls::N	ONE		FT%	2-8	25%
																				T FG%	2-6	33.3%
																				3PT%	0-2	0.0%
																				FT%	6-10	60%
																			GI	M FG%	33-79	41.8%
																				3PT%	9-27	33.3%
																				FT%	17-30	56.7%
																				Dead	Ball Rebo	ounds: 5, 1
Drake	- 86		Rec	cord: 1-			_															
				FG	3P	FT	Re	bou	nds	Fou	ıls					Blo	cks			Shooti	na By Pr	eriod
												TP	AS	TO	ST	-						
	Name		Min	M-A	M-A	M-A			тот		FD		-	-	-	BS	BA	+/-	1 <sup>s</sup>	t FG%	10-19	52.6%
42	Maggie Bair	F	18:55	5-8	0-1	3-4	2	4	6	4	2	13	0	4	1	2	1	2	1 <sup>s</sup>	3PT%	10-19 1-7	52.6% 14.3%
42 43	Maggie Bair Grace Berg	F :	18:55 35:41	5-8 6-12	0-1 0-3	3-4 6-7	2	4 8	6 9	4	2 6	13 18	0	4	1	2	1 0	2 -8	Ĺ	3PT% FT%	10-19 1-7 2-2	52.6% 14.3% 100%
42 43 10	Maggie Bair Grace Berg Katie Dinnebier	FC	18:55 35:41 39:30	5-8 6-12 10-13	0-1 0-3 1-2	3-4 6-7 3-5	2 1 1	4 8 4	6 9 5	4 3 0	2 6 4	13 18 24	0 2 4	4 1 2	1 1 2	2 0 0	1 0 0	2 -8 -6	Ĺ	3PT% FT% d FG%	10-19 1-7 2-2 9-16	52.6% 14.3% 100% 56.3%
42 43 10 11	Maggie Bair Grace Berg Katie Dinnebier ( Megan Meyer (	FCGC	18:55 35:41 39:30 32:52	5-8 6-12 10-13 4-12	0-1 0-3 1-2 2-9	3-4 6-7 3-5 1-1	2 1 1 0	4 8 4 4	6 9 5 4	4 3 0 4	2 6 4 1	13 18 24 11	0 2 4 2	4 1 2 5	1 1 2 0	2 0 0	1 0 0	2 -8 -6 -1	Ĺ	3PT% FT% d FG% 3PT%	10-19 1-7 2-2 9-16 3-6	52.6% 14.3% 100% 56.3% 50.0%
42 43 10 11 34	Maggie Bair Grace Berg Katie Dinnebier () Megan Meyer () Sarah Beth Gueldner ()	FGGGG	18:55 35:41 39:30 32:52 32:41	5-8 6-12 10-13 4-12 4-8	0-1 0-3 1-2 2-9 4-8	3-4 6-7 3-5 1-1 0-0	2 1 1 0 0	4 8 4 4 4	6 9 5 4 4	4 3 0 4 4	2 6 4 1	13 18 24 11 12	0 2 4 2 0	4 1 2 5 1	1 1 2 0	2 0 0 1	1 0 0 0	2 -8 -6 -1 -5	2 <sup>n</sup>	3PT% FT% d FG% 3PT% FT%	10-19 1-7 2-2 9-16 3-6 1-2	52.6% 14.3% 100% 56.3% 50.0% 50%
42 43 10 11 34 3	Maggie Bair Grace Berg Katie Dinnebier () Megan Meyer () Sarah Beth Gueldner () Taylor McAulay	F 5 5 5 5 5 4	18:55 35:41 39:30 32:52 32:41 20:19	5-8 6-12 10-13 4-12 4-8 0-3	0-1 0-3 1-2 2-9 4-8 0-2	3-4 6-7 3-5 1-1 0-0 0-0	2 1 1 0 0	4 8 4 4 4 3	6 9 5 4 4 3	4 3 0 4 4 3	2 6 4 1 0 2	13 18 24 11 12 0	0 2 4 2 0	4 1 2 5 1 1	1 1 2 0 0 1	2 0 0 1 1	1 0 0 0 0 0	2 -8 -6 -1 -5 -2	2 <sup>n</sup>	3PT% FT% d FG% 3PT% FT% d FG%	10-19 1-7 2-2 9-16 3-6 1-2 5-12	52.6% 14.3% 100% 56.3% 50.0% 50% 41.7%
42 43 10 11 34 3 14	Maggie Bair Grace Berg Katie Dinnebier () Megan Meyer () Sarah Beth Gueldner () Taylor McAulay Anna Miller	FGGGG	18:55 35:41 39:30 32:52 32:41 20:19 21:08	5-8 6-12 10-13 4-12 4-8 0-3 0-3	0-1 0-3 1-2 2-9 4-8 0-2 0-0	3-4 6-7 3-5 1-1 0-0 0-0 0-0	2 1 1 0 0 0 1	4 4 4 3 3	6 9 5 4 4 3 4	4 3 0 4 4 3 1	2 6 4 1 0 2 0	13 18 24 11 12 0 0	0 2 4 2 0 1 2	4 1 2 5 1 1 6	1 1 2 0 0 1 0	2 0 0 1 1 5	1 0 0 0 0 0 0	2 -8 -6 -1 -5 -2 -11	2 <sup>n</sup>	3PT% FT% 3PT% FT% d FG% 3PT%	10-19 1-7 2-2 9-16 3-6 1-2 5-12 2-7	52.6% 14.3% 100% 56.3% 50.0% 50% 41.7% 28.6%
42 43 10 11 34 3 14 32	Maggie Bair Grace Berg Katie Dinnebier (0 Megan Meyer (0 Sarah Beth Gueldner (0 Taylor McAulay Anna Miller Courtney Becker	F 6 6 6 6 4 4 1	18:55 35:41 39:30 32:52 32:41 20:19 21:08 16:36	5-8 6-12 10-13 4-12 4-8 0-3 0-3 0-3 1-2	0-1 0-3 1-2 2-9 4-8 0-2 0-0 0-1	3-4 6-7 3-5 1-1 0-0 0-0 0-0 4-8	2 1 1 0 0 0 1 1	4 4 4 3 3 4	6 9 5 4 4 3 4 5	4 3 0 4 4 3 1 1	2 6 4 1 2 0 4	13 18 24 11 12 0 0 6	0 2 4 2 0 1 2 1	4 1 2 5 1 1 6 0	1 1 2 0 0 1 0 0	2 0 0 1 1 5 0	1 0 0 0 0 0 0 0 0	2 -8 -6 -1 -5 -2 -11 1	2 <sup>n</sup>	3PT% FT% d FG% 3PT% FT% d FG%	10-19 1-7 2-2 9-16 3-6 1-2 5-12	52.6% 14.3% 100% 56.3% 50.0% 50% 41.7%
42 43 10 11 34 3 14 32 30	Maggie Bair Grace Berg Katie Dinnebier (C Megan Meyer (C Sarah Beth Gueldner (C Taylor McAulay Anna Miller Courtney Becker Taedyn Gray	F : 0 3 : 0 5 : 0 5 5 : 0 5 5 5 5 5 5 5 5 5 5 5 5 5 5 5 5 5 5 5	18:55 35:41 39:30 32:52 32:41 20:19 21:08 16:36 04:57	5-8 6-12 10-13 4-12 4-8 0-3 0-3 1-2 0-2	0-1 0-3 1-2 2-9 4-8 0-2 0-0 0-1 0-1 0-2	3-4 6-7 3-5 1-1 0-0 0-0 0-0 4-8 0-0	2 1 1 0 0 1 1 1 0	4 4 4 3 3 4 2	6 9 5 4 4 3 4 5 2	4 3 0 4 4 3 1 1 3	2 6 4 1 2 0 4 0	13 18 24 11 12 0 0 6 0	0 2 4 2 0 1 2 1 1	4 1 2 5 1 1 6 0 1	1 1 2 0 0 1 0 0 0 0 0	2 0 0 1 1 5 0 0	1 0 0 0 0 0 0 0 0 0	2 -8 -6 -1 -5 -2 -11 1 3	2 <sup>n</sup> 3 <sup>rr</sup>	3PT% FT% 3PT% FT% d FG% 3PT% FT% h FG%	10-19 1-7 2-2 9-16 3-6 1-2 5-12 2-7	52.6% 14.3% 100% 56.3% 50.0% 50% 41.7% 28.6%
42 43 10 11 34 3 14 32 30 12	Maggie Bair Grace Berg Katie Dinnebier ( Megan Meyer ( Sarah Beth Gueldner ( Taylor McAulay Anna Miller Courtney Becker Taedyn Gray Ashley Ilams	F : 0 3 : 0 5 : 0 5 5 : 0 5 5 5 5 5 5 5 5 5 5 5 5 5 5 5 5 5 5 5	18:55 35:41 39:30 32:52 32:41 20:19 21:08 16:36	5-8 6-12 10-13 4-12 4-8 0-3 0-3 0-3 1-2	0-1 0-3 1-2 2-9 4-8 0-2 0-0 0-1	3-4 6-7 3-5 1-1 0-0 0-0 0-0 4-8	2 1 1 0 0 1 1 0 1 1 0	4 4 4 3 3 4 2 0	6 9 5 4 4 3 4 5 2 1	4 3 0 4 4 3 1 1	2 6 4 1 2 0 4	13 18 24 11 12 0 0 6 0 2	0 2 4 2 0 1 2 1	4 1 2 5 1 1 6 0 1 1	1 1 2 0 0 1 0 0	2 0 0 1 1 5 0	1 0 0 0 0 0 0 0 0	2 -8 -6 -1 -5 -2 -11 1	2 <sup>n</sup> 3 <sup>n</sup>	3PT% FT% 3PT% FT% d FG% 3PT% FT% h FG% 3PT%	10-19 1-7 2-2 9-16 3-6 1-2 5-12 2-7 2-2 6-9 0-1	52.6% 14.3% 100% 56.3% 50.0% 41.7% 28.6% 100% 66.7% 0.0%
42 43 10 11 34 3 14 32 30 12 Tean	Maggie Bair Grace Berg Katie Dinnobier () Megan Meyer () Sarah Beth Guedener () Taylor McAulay Anna Miller Courtney Becker Taedyn Gray Ashley Ilams n	F : 0 3 : 0 5 : 0 5 5 : 0 5 5 5 5 5 5 5 5 5 5 5 5 5 5 5 5 5 5 5	18:55 35:41 39:30 32:52 32:41 20:19 21:08 16:36 04:57	5-8 6-12 10-13 4-12 4-8 0-3 0-3 1-2 0-2 1-1	0-1 0-3 1-2 2-9 4-8 0-2 0-0 0-1 0-1 0-2 0-0	3-4 6-7 3-5 1-1 0-0 0-0 0-0 4-8 0-0 0-0	2 1 1 0 0 0 1 1 1 0 1 1	4 4 4 3 3 4 2 0 4	6 9 5 4 4 3 4 5 2 1 5	4 3 4 4 3 1 1 3 0	2 6 4 1 0 2 0 4 0 0	13 18 24 11 12 0 0 6 0 2 0	0 2 4 2 0 1 2 1 1 0	4 1 2 5 1 1 6 0 1 1 1	1 1 2 0 0 1 0 0 0 0 0 0	2 0 0 1 1 5 0 0 0	1 0 0 0 0 0 0 0 0 0 0	2 -8 -6 -1 -5 -2 -11 1 3 -3	2 <sup>n</sup> 3 <sup>rr</sup> 4 <sup>t1</sup>	3PT% FT% dd FG% 3PT% FT% d FG% 3PT% FT% FT%	10-19 1-7 2-2 9-16 3-6 1-2 5-12 2-7 2-2 6-9 0-1 11-17	52.6% 14.3% 100% 56.3% 50.0% 41.7% 28.6% 100% 66.7% 0.0% 64.7%
42 43 10 11 34 3 14 32 30 12	Maggie Bair Grace Berg Katie Dinnobier () Megan Meyer () Sarah Beth Guedener () Taylor McAulay Anna Miller Courtney Becker Taedyn Gray Ashley Ilams n	F : 0 3 : 0 5 : 0 5 5 : 0 5 5 5 5 5 5 5 5 5 5 5 5 5 5 5 5 5 5 5	18:55 35:41 39:30 32:52 32:41 20:19 21:08 16:36 04:57	5-8 6-12 10-13 4-12 4-8 0-3 0-3 1-2 0-2 1-1	0-1 0-3 1-2 2-9 4-8 0-2 0-0 0-1 0-1 0-2	3-4 6-7 3-5 1-1 0-0 0-0 0-0 4-8 0-0	2 1 1 0 0 1 1 0 1 1 0	4 4 4 3 3 4 2 0	6 9 5 4 4 3 4 5 2 1	4 3 4 4 3 1 1 3 0	2 6 4 1 2 0 4 0	13 18 24 11 12 0 0 6 0 2	0 2 4 2 0 1 2 1 1 0 13	4 1 2 5 1 1 6 0 1 1 1 23	1 1 2 0 0 1 0 0 0 0 0 0 0 5	2 0 0 1 1 5 0 0 0 9	1 0 0 0 0 0 0 0 0 0	2 -8 -6 -1 -5 -2 -11 1 3 -3 -6	2 <sup>n</sup> 3 <sup>rr</sup> 4 <sup>t1</sup> :0	3PT% FT% dd FG% 3PT% FT% d FG% 3PT% FT% FT% FT%	10-19 1-7 2-2 9-16 3-6 1-2 5-12 2-7 2-2 6-9 0-1 11-17 1-8	52.6% 14.3% 100% 56.3% 50.0% 41.7% 28.6% 100% 66.7% 0.0% 64.7% 12.5%
42 43 10 11 34 3 14 32 30 12 Tean	Maggie Bair Grace Berg Katie Dinnobier () Megan Meyer () Sarah Beth Guedener () Taylor McAulay Anna Miller Courtney Becker Taedyn Gray Ashley Ilams n	F : 0 3 : 0 5 : 0 5 5 : 0 5 5 5 5 5 5 5 5 5 5 5 5 5 5 5 5 5 5 5	18:55 35:41 39:30 32:52 32:41 20:19 21:08 16:36 04:57	5-8 6-12 10-13 4-12 4-8 0-3 0-3 1-2 0-2 1-1	0-1 0-3 1-2 2-9 4-8 0-2 0-0 0-1 0-1 0-2 0-0	3-4 6-7 3-5 1-1 0-0 0-0 0-0 4-8 0-0 0-0	2 1 1 0 0 0 1 1 1 0 1 1	4 4 4 3 3 4 2 0 4	6 9 5 4 4 3 4 5 2 1 5	4 3 4 4 3 1 1 3 0	2 6 4 1 0 2 0 4 0 0	13 18 24 11 12 0 0 6 0 2 0	0 2 4 2 0 1 2 1 1 0 13	4 1 2 5 1 1 6 0 1 1 1 23	1 1 2 0 0 1 0 0 0 0 0 0 0 5	2 0 0 1 1 5 0 0 0 9	1 0 0 0 0 0 0 0 0 0	2 -8 -6 -1 -5 -2 -11 1 3 -3	2 <sup>n</sup> 3 <sup>rr</sup> 4 <sup>t1</sup> :0	3PT% FT% d FG% 3PT% FT% d FG% 3PT% FT% FT% FT% TFG% 3PT%	10-19 1-7 2-2 9-16 3-6 1-2 5-12 2-7 2-2 6-9 0-1 11-17 1-8 1-7	52.6% 14.3% 100% 56.3% 50.0% 41.7% 28.6% 100% 66.7% 0.0% 64.7% 12.5% 14.3%
42 43 10 11 34 3 14 32 30 12 Tean	Maggie Bair Grace Berg Katie Dinnobier () Megan Meyer () Sarah Beth Guedener () Taylor McAulay Anna Miller Courtney Becker Taedyn Gray Ashley Ilams n	F : 0 0 0 0 0 0 0 0 0 0 0 0 0 0 0 0 0 0	18:55 35:41 39:30 32:52 32:41 20:19 21:08 16:36 04:57	5-8 6-12 10-13 4-12 4-8 0-3 0-3 1-2 0-2 1-1	0-1 0-3 1-2 2-9 4-8 0-2 0-0 0-1 0-1 0-2 0-0	3-4 6-7 3-5 1-1 0-0 0-0 0-0 4-8 0-0 0-0	2 1 1 0 0 0 1 1 1 0 1 1	4 4 4 3 3 4 2 0 4	6 9 5 4 4 3 4 5 2 1 5	4 3 4 4 3 1 1 3 0	2 6 4 1 0 2 0 4 0 0	13 18 24 11 12 0 0 6 0 2 0	0 2 4 2 0 1 2 1 1 0 13	4 1 2 5 1 1 6 0 1 1 1 23	1 1 2 0 0 1 0 0 0 0 0 0 0 5	2 0 0 1 1 5 0 0 0 9	1 0 0 0 0 0 0 0 0 0	2 -8 -6 -1 -5 -2 -11 1 3 -3 -6	2 <sup>n</sup> 3 <sup>rr</sup> 4 <sup>t1</sup> :O	3PT% FT% 3PT% FT% d FG% 3PT% FT% h FG% 3PT% FT% FT% FT%	10-19 1-7 2-2 9-16 3-6 1-2 5-12 2-7 2-2 6-9 0-1 11-17 1-8 1-7 1-2	52.6% 14.3% 100% 56.3% 50.0% 50% 41.7% 28.6% 100% 66.7% 64.7% 12.5% 14.3% 50%
42 43 10 11 34 3 14 32 30 12 Tean	Maggie Bair Grace Berg Katie Dinnobier () Megan Meyer () Sarah Beth Guedener () Taylor McAulay Anna Miller Courtney Becker Taedyn Gray Ashley Ilams n	F : 0 0 0 0 0 0 0 0 0 0 0 0 0 0 0 0 0 0	18:55 35:41 39:30 32:52 32:41 20:19 21:08 16:36 04:57	5-8 6-12 10-13 4-12 4-8 0-3 0-3 1-2 0-2 1-1	0-1 0-3 1-2 2-9 4-8 0-2 0-0 0-1 0-1 0-2 0-0	3-4 6-7 3-5 1-1 0-0 0-0 0-0 4-8 0-0 0-0	2 1 1 0 0 0 1 1 1 0 1 1	4 4 4 3 3 4 2 0 4	6 9 5 4 4 3 4 5 2 1 5	4 3 4 4 3 1 1 3 0	2 6 4 1 0 2 0 4 0 0	13 18 24 11 12 0 0 6 0 2 0	0 2 4 2 0 1 2 1 1 0 13	4 1 2 5 1 1 6 0 1 1 1 23	1 1 2 0 0 1 0 0 0 0 0 0 0 5	2 0 0 1 1 5 0 0 0 9	1 0 0 0 0 0 0 0 0 0	2 -8 -6 -1 -5 -2 -11 1 3 -3 -6	2 <sup>n</sup> 3 <sup>rr</sup> 4 <sup>t1</sup> :O	3PT% FT% 3PT% FT% d FG% 3PT% FT% FT% 3PT% FT% 3PT% FT% M FG%	10-19 1-7 2-2 9-16 3-6 1-2 5-12 2-7 2-2 6-9 0-1 11-17 1-8 1-7 1-2 31-64	52.6% 14.3% 100% 56.3% 50% 41.7% 28.6% 100% 66.7% 0.0% 64.7% 12.5% 50% 48.4%
42 43 10 11 34 3 14 32 30 12 Tean	Maggie Bair Grace Berg Katie Dinnobier () Megan Meyer () Sarah Beth Guedener () Taylor McAulay Anna Miller Courtney Becker Taedyn Gray Ashley Ilams n	F : 0 0 0 0 0 0 0 0 0 0 0 0 0 0 0 0 0 0	18:55 35:41 39:30 32:52 32:41 20:19 21:08 16:36 04:57	5-8 6-12 10-13 4-12 4-8 0-3 0-3 1-2 0-2 1-1	0-1 0-3 1-2 2-9 4-8 0-2 0-0 0-1 0-1 0-2 0-0	3-4 6-7 3-5 1-1 0-0 0-0 0-0 4-8 0-0 0-0	2 1 1 0 0 0 1 1 1 0 1 1	4 4 4 3 3 4 2 0 4	6 9 5 4 4 3 4 5 2 1 5	4 3 4 4 3 1 1 3 0	2 6 4 1 0 2 0 4 0 0	13 18 24 11 12 0 0 6 0 2 0	0 2 4 2 0 1 2 1 1 0 13	4 1 2 5 1 1 6 0 1 1 1 23	1 1 2 0 0 1 0 0 0 0 0 0 0 5	2 0 0 1 1 5 0 0 0 9	1 0 0 0 0 0 0 0 0 0	2 -8 -6 -1 -5 -2 -11 1 3 -3 -6	2 <sup>n</sup> 3 <sup>rr</sup> 4 <sup>t1</sup> :O	3PT% FT% 3PT% FT% d FG% 3PT% FT% FT% SPT% FT% SPT% M FG% 3PT%	10-19 1-7 2-2 9-16 3-6 1-2 5-12 2-7 2-2 6-9 0-1 11-17 1-8 1-7 1-2 31-64 7-28	52.6% 14.3% 100% 56.3% 50.0% 50% 41.7% 28.6% 100% 66.7% 0.0% 64.7% 12.5% 14.3% 50% 48.4% 25.0%
42 43 10 11 34 3 14 32 30 12 Tean	Maggie Bair Grace Berg Katie Dinnobier () Megan Meyer () Sarah Beth Guedener () Taylor McAulay Anna Miller Courtney Becker Taedyn Gray Ashley Ilams n	F : 0 0 0 0 0 0 0 0 0 0 0 0 0 0 0 0 0 0	18:55 35:41 39:30 32:52 32:41 20:19 21:08 16:36 04:57	5-8 6-12 10-13 4-12 4-8 0-3 0-3 1-2 0-2 1-1	0-1 0-3 1-2 2-9 4-8 0-2 0-0 0-1 0-1 0-2 0-0	3-4 6-7 3-5 1-1 0-0 0-0 0-0 4-8 0-0 0-0	2 1 1 0 0 0 1 1 1 0 1 1	4 4 4 3 3 4 2 0 4	6 9 5 4 4 3 4 5 2 1 5	4 3 4 4 3 1 1 3 0	2 6 4 1 0 2 0 4 0 0	13 18 24 11 12 0 0 6 0 2 0	0 2 4 2 0 1 2 1 1 0 13	4 1 2 5 1 1 6 0 1 1 1 23	1 1 2 0 0 1 0 0 0 0 0 0 0 5	2 0 0 1 1 5 0 0 0 9	1 0 0 0 0 0 0 0 0 0	2 -8 -6 -1 -5 -2 -11 1 3 -3 -6	2 <sup>n</sup> 3 <sup>rr</sup> 4 <sup>t1</sup> :O	3PT% FT% 3PT% FT% d FG% 3PT% FT% fT% SPT% FT% M FG% 3PT% FT%	10-19 1-7 2-2 9-16 3-6 1-2 5-12 2-7 2-2 6-9 0-1 11-17 1-8 1-7 1-2 31-64 7-28 17-25	52.6% 14.3% 100% 56.3% 50% 41.7% 28.6% 100% 66.7% 64.7% 12.5% 14.3% 50% 48.4% 25.0% 68.0%
42 43 10 11 34 3 14 32 30 12 Tean	Maggie Bair Grace Barg Kale Dinnebler ( Megan Meyer Sarah Beth Gueidner ( Taylor McAulay Anna Miller Courtney Becker Taedyn Gray Ashley Ilams n	F	18:55 35:41 39:30 32:52 32:41 20:19 21:08 16:36 04:57 02:21	5-8 6-12 10-13 4-12 4-8 0-3 0-3 1-2 0-2 1-1 31-64	0-1 0-3 1-2 2-9 4-8 0-2 0-0 0-1 0-1 0-2 0-0	3-4 6-7 3-5 1-1 0-0 0-0 0-0 4-8 0-0 0-0	2 1 1 0 0 0 1 1 1 0 1 1	4 4 4 3 3 4 2 0 4	6 9 5 4 4 3 4 5 2 1 5	4 3 4 4 3 1 1 3 0	2 6 4 1 0 2 0 4 0 0	13 18 24 11 12 0 0 6 0 2 0	0 2 4 2 0 1 2 1 1 0 13	4 1 2 5 1 1 6 0 1 1 1 23	1 1 2 0 0 1 0 0 0 0 0 0 0 5	2 0 0 1 1 5 0 0 0 9	1 0 0 0 0 0 0 0 0 0	2 -8 -6 -1 -5 -2 -11 1 3 -3 -6	2 <sup>n</sup> 3 <sup>rr</sup> 4 <sup>t1</sup> :O	3PT% FT% 3PT% FT% d FG% 3PT% FT% fT% SPT% FT% M FG% 3PT% FT%	10-19 1-7 2-2 9-16 3-6 1-2 5-12 2-7 2-2 6-9 0-1 11-17 1-8 1-7 1-2 31-64 7-28 17-25	52.6% 14.3% 100% 56.3% 50.0% 50% 41.7% 28.6% 100% 66.7% 0.0% 64.7% 12.5% 14.3% 50% 48.4% 25.0%
42 43 10 11 34 32 30 12 Tean Tota	Maggio Bair Grace Berg Katie Dinnobier () Megan Meyer Sarah Beth Gueldner () Taylor McAulay Anna Miller Courting Becker Taedyn Gray Ashley Itams n Is	F	18:55 35:41 39:30 32:52 32:41 20:19 21:08 16:36 04:57 02:21	5-8 6-12 10-13 4-12 4-8 0-3 0-3 1-2 0-2 1-1 31-64	0-1 0-3 1-2 2-9 4-8 0-2 0-0 0-1 0-2 0-0 7-28	3-4 6-7 3-5 1-1 0-0 0-0 0-0 4-8 0-0 0-0	2 1 1 0 0 0 1 1 1 0 1 1	4 8 4 4 3 3 4 2 0 4 40	6 9 5 4 4 3 4 5 2 1 5	4 3 0 4 4 3 1 1 3 0 23	2 6 4 1 0 2 0 4 0 0 19	13 18 24 11 12 0 0 6 0 2 0	0 2 4 2 0 1 2 1 1 0 13 Te	4 1 2 5 1 1 6 0 1 1 1 23	1 1 2 0 0 1 0 0 0 0 0 0 5 ical	2 0 0 1 1 5 0 0 0 0 0 9 <b>Fou</b>	1 0 0 0 0 0 0 0 0 1 1 s::N	2 -8 -6 -1 -5 -2 -11 1 3 -3 -3 ONE	2 <sup>n</sup> 3 <sup>rr</sup> 4 <sup>t1</sup> :O	3PT% FT% 3PT% FT% d FG% 3PT% FT% fT% SPT% FT% M FG% 3PT% FT%	10-19 1-7 2-2 9-16 3-6 1-2 5-12 2-7 2-2 6-9 0-1 11-17 1-8 1-7 1-2 31-64 7-28 17-25	52.6% 14.3% 100% 56.3% 50% 41.7% 28.6% 100% 66.7% 64.7% 12.5% 14.3% 50% 48.4% 25.0% 68.0%
42 43 10 11 34 32 30 12 Tean Tota	Maggie Bair Grace Barg Kale Dinnebler ( Megan Meyer Sarah Beth Gueidner ( Taylor McAulay Anna Miller Courtney Becker Taedyn Gray Ashley Ilams n	F	18:55 35:41 39:30 32:52 32:41 20:19 21:08 16:36 04:57 02:21	5-8 6-12 10-13 4-12 4-8 0-3 0-3 1-2 0-2 1-1 31-64	0-1 0-3 1-2 2-9 4-8 0-2 0-0 0-1 0-2 0-0 7-28	3-4 6-7 3-5 1-1 0-0 0-0 4-8 0-0 0-0 17-25	2 1 1 0 0 0 1 1 1 0 1 1	4 8 4 4 3 3 4 2 0 4 40	6 9 5 4 4 3 4 5 2 1 5 48	4 3 0 4 4 3 1 1 3 0 23	2 6 4 1 0 2 0 4 0 0 19	13 18 24 11 12 0 0 6 0 2 0	0 2 4 2 0 1 2 1 1 0 13 Te	4 1 2 5 1 1 6 0 1 1 1 23 schn	1 1 2 0 0 1 0 0 0 0 0 0 0 5 ical	2 0 0 1 1 5 0 0 0 0 0 9 <b>Fou</b>	1 0 0 0 0 0 0 0 0 0 0 0 1 <b>Is</b> ::N	2 -8 -6 -1 -5 -2 -11 1 3 -3 -6 ONE	2 <sup>n</sup> 3 <sup>rr</sup> 4 <sup>t1</sup> :O	3PT% FT% 3PT% FT% d FG% 3PT% FT% h FG% 3PT% FT% FT% M FG% 3PT% FT% ET% Dead	10-19 1-7 2-2 9-16 3-6 1-2 5-12 2-7 2-2 6-9 0-1 11-17 1-8 1-7 1-2 31-64 7-28 17-25	52.6% 14.3% 100% 56.3% 50% 41.7% 28.6% 100% 66.7% 64.7% 12.5% 14.3% 50% 48.4% 25.0% 68.0%
42 43 10 11 34 32 30 12 Tean Tota Bigg	Maggio Bair Grace Berg Katie Dinnobier () Megan Meyer Sarah Beth Gueldner () Taylor McAulay Anna Miller Courting Becker Taedyn Gray Ashley Itams n Is	F : 3 : 3 : 3 : 3 : 3 : 3 : 3 : 3 : 3 :	18:55 35:41 39:30 32:52 32:41 20:19 21:08 16:36 04:57 02:21	5-8 6-12 10-13 4-12 4-8 0-3 0-3 1-2 0-2 1-1 31-64 (E 5:57)	0-1 0-3 1-2 2-9 4-8 0-2 0-0 0-1 0-2 0-0 0-1 0-2 0-0 7-28	3-4 6-7 3-5 1-1 0-0 0-0 4-8 0-0 0-0 17-25	2 1 1 0 0 0 1 1 1 0 1 1	4 8 4 4 3 3 4 2 0 4 40	6 9 5 4 4 3 4 5 2 1 5 48 /A D	4 3 0 4 4 3 1 1 3 0 23	2 6 4 1 0 2 0 4 0 0 19	13 18 24 11 12 0 0 6 0 2 0 86	0 2 4 2 0 1 2 1 1 2 1 1 0 13 Te	4 1 2 5 1 1 6 0 1 1 1 23 schn	1 1 2 0 0 1 0 0 0 0 0 0 0 0 0 0 0 0 0 0	2 0 0 1 1 5 0 0 0 0 9 <b>Fou</b>	1 0 0 0 0 0 0 0 0 0 0 1 1 s::N	2 -8 -6 -1 -5 -2 -11 1 3 -3 ONE	2 <sup>n</sup> 3 <sup>rt</sup> 4 <sup>t1</sup> :0 GI	3PT% FT% 3PT% FT% d FG% 3PT% FT% h FG% 3PT% FT% FT% M FG% 3PT% FT% ET% Dead	10-19 1-7 2-2 9-16 3-6 1-2 5-12 2-7 2-2 6-9 0-1 11-17 1-8 1-7 1-2 31-64 7-28 17-25	52.6% 14.3% 100% 56.3% 50% 41.7% 28.6% 100% 66.7% 64.7% 12.5% 14.3% 50% 48.4% 25.0% 68.0%
42 43 10 11 34 32 30 12 Tean Tota Bigg Best	Maggio Bair Grace Berg Kale Dinnebler (0 Megan Meyer Sarah Beth Gueidher (1 Taylor McAulay Anna Miller Courtney Becker Taedyn Gray Ashley Ilams n Is Is Is Is Is Is Is Is Is Is Is Is Is	F : 0 : 0 : 0 : 0 : 0 : 0 : 0 : 0 : 0 :	18:55 35:41 39:30 32:52 32:41 20:19 21:08 16:36 04:57 02:21	5-8 6-12 10-13 4-12 4-8 0-3 0-3 1-2 0-2 1-1 31-64 (E) (F) (F) (F) (F) (F) (F) (F) (F	0-1 0-3 1-2 2-9 4-8 0-2 0-0 0-1 0-2 0-0 0-1 0-2 0-0 7-28 7-28	3.4 6-7 3.5 1.1 0.0 0.0 4.8 0.0 0.0 4.8 0.0 0.0 17-25	2 1 1 0 0 0 1 1 1 0 1 1 8	4 8 4 4 3 3 4 2 0 4 40 40	6 9 5 4 4 3 4 5 2 1 5 48 /A D	4 3 0 4 4 4 3 1 1 3 0 23 23 8 8 8 8 8 8 8 8 8 8 8 8 8 8 8 8 8	2 6 4 1 0 2 0 4 0 0 19	13 18 24 11 12 0 0 6 0 2 0 86	0 2 4 2 0 1 2 1 1 0 13 Te	4 1 2 5 1 1 6 0 1 1 1 23 schn	1 1 2 0 0 1 0 0 0 0 0 0 0 5 ical	2 0 0 1 1 5 0 0 0 0 0 9 <b>Fou</b>	1 0 0 0 0 0 0 0 0 0 0 0 1 <b>Is</b> ::N	2 -8 -6 -1 -5 -2 -11 1 3 -3 -6 ONE	2 <sup>n</sup> 3 <sup>rt</sup> 4 <sup>t1</sup> :0 Gl	3PT% FT% 3PT% FT% d FG% 3PT% FT% h FG% 3PT% FT% FT% M FG% 3PT% FT% ET% Dead	10-19 1-7 2-2 9-16 3-6 1-2 5-12 2-7 2-2 6-9 0-1 11-17 1-8 1-7 1-2 31-64 7-28 17-25	52.6% 14.3% 100% 56.3% 50% 41.7% 28.6% 100% 66.7% 64.7% 12.5% 14.3% 50% 48.4% 25.0% 68.0%
42 43 10 11 34 32 30 12 Tean Tota Bigg Best Lead	Maggio Bair Grace Berg Katie Dinnebier () Megan Meyer () Sarah Beth Gueidner () Taylor McAulay Anna Miller Courtney Becker Taedyn Gray Ashley Itams n Is Is Is Is Ichange () (1 <sup>47</sup> O <sub>2</sub> 0) Scoring Run 8(1 <sup>47</sup> O <sub>2</sub> 0)	F : 3 : 3 : 3 : 3 : 3 : 3 : 3 : 3 : 3 :	18:55 35:41 39:30 32:52 32:41 20:19 21:08 16:36 04:57 02:21	5-8         6-12           10-13         4-12           4-12         0-3           0-3         1-2           0-2         1-1           31-64         557	0-1 0-3 1-2 2-9 4-8 0-2 0-0 0-1 0-2 0-0 0-1 0-2 0-0 7-28 7-28	3-4 6-7 3-5 1-1 0-0 0-0 4-8 0-0 0-0 17-25	2 1 1 0 0 0 1 1 1 0 1 1 8	4 8 4 4 3 3 4 2 0 4 40 40	6 9 5 4 4 3 4 5 2 1 5 48 /A D	4 3 0 4 4 3 1 1 3 0 23	2 6 4 1 0 2 0 4 0 0 19	13 18 24 11 12 0 6 0 2 0 86	0 2 4 2 0 1 2 1 1 0 13 Te	4 1 2 5 1 1 6 0 1 1 1 23 cchn 1 5 1 23 22	1 1 2 0 0 1 0 0 0 0 0 0 0 0 0 0 0 0 0 0	2 0 0 1 1 5 0 0 0 0 9 9 Fou 8 rd 21	1 0 0 0 0 0 0 0 0 0 0 0 0 0 0 0 0 0 0 0	2 -8 -6 -1 -5 -2 -11 1 3 -3 -6 ONE ONE	2 <sup>n</sup> 3 <sup>rt</sup> 4 <sup>t1</sup> :0 GI TO1 92	3PT% FT% 3PT% FT% d FG% 3PT% FT% h FG% 3PT% FT% FT% M FG% 3PT% FT% ET% Dead	10-19 1-7 2-2 9-16 3-6 1-2 5-12 2-7 2-2 6-9 0-1 11-17 1-8 1-7 1-2 31-64 7-28 17-25	52.6% 14.3% 100% 56.3% 50% 41.7% 28.6% 100% 66.7% 64.7% 12.5% 14.3% 50% 48.4% 25.0% 68.0%
42 43 10 11 34 32 30 12 Tean Tota Bigg Best Lead Time	Maggio Bair Grace Berg Katie Dinnebier () Megan Meyer () Sarah Beth Gueidner () Taylor McAulay Anna Miller Courtney Becker Taedyn Gray Ashley Itams n Is Is Is Is Ichange () (1 <sup>47</sup> O <sub>2</sub> 0) Scoring Run 8(1 <sup>47</sup> O <sub>2</sub> 0)	F : 53 : 53 : 53 : 54 : 54 : 54 : 54 : 54	18:55 35:41 39:30 32:52 32:41 20:19 21:08 16:36 04:57 02:21	5-8         6-12           10-13         4-12           4-12         4-8           0-3         1-2           0-2         1-1           31-64         (E	0-1 0-3 1-2 2-9 4-8 0-2 0-0 0-1 0-2 0-0 0-1 0-2 0-0 7-28 7-28	3-4 6-7 3-5 1-1 0-0 0-0 0-0 4-8 0-0 0-0 17-25 s from 17-25 s from Breaks	2 1 1 0 0 0 1 1 1 0 1 1 8	4 8 4 4 3 3 4 2 0 4 4 40 8 0 8 4 40 8 12	6 9 5 4 4 3 4 5 2 1 5 4 8 <i>4</i> 8 <i>4</i>	4 3 4 4 3 1 1 3 0 23 23 8 8 8 8	2 6 4 1 0 2 0 4 0 0 19	13 18 24 11 12 0 6 0 2 0 86	0 2 4 2 0 1 2 1 1 2 1 1 0 13 Te	4 1 2 5 1 1 6 0 1 1 1 23 cchn 1 5 1 23 22	1 1 2 0 0 1 0 0 0 0 0 0 0 0 0 0 0 0 0 0	2 0 0 1 1 5 0 0 0 0 9 <b>Fou</b>	1 0 0 0 0 0 0 0 0 0 0 1 1 s::N	2 -8 -6 -1 -5 -2 -11 1 3 -3 ONE	2 <sup>n</sup> 3 <sup>rt</sup> 4 <sup>t1</sup> :0 GI	3PT% FT% 3PT% FT% d FG% 3PT% FT% h FG% 3PT% FT% FT% M FG% 3PT% FT% ET% Dead	10-19 1-7 2-2 9-16 3-6 1-2 5-12 2-7 2-2 6-9 0-1 11-17 1-8 1-7 1-2 31-64 7-28 17-25	52.6% 14.3% 100% 56.3% 50% 41.7% 28.6% 100% 66.7% 64.7% 12.5% 14.3% 50% 48.4% 25.0% 68.0%

									Evai												Game Du Attend	
NC	АЛ						11/		Carve 022-2					a City								
				_												Of	licials	: Angie	e Eulun	d, Bryan Enterli	ne, Nykesh	na Thom
Evans	sville - 62			Rec	FG	-1 3P	FT	De	ebou	nde	Ec	uls					Blo	cke		Shoot	ing By Pe	oriod
NO.	Name		м	n	M-A	M-A	M-A	OR		тот		FD	TP	AS	то	ST		BA	+/-	1 <sup>st</sup> FG%	3-16	18.8
14	Abby Feit		F 28:	58	2-8	1-4	1-1	2	2	4	3	1	6	1	4	3	1	0	-42	3PT%	1-7	14.3
3	Barbora Tomai	ncova	C 19:	38	5-10	1-3	0-0	1	3	4	5	0	11	0	4	0	2	1	-14	FT%	0-2	(
1	Anna Newman	ı	G 27:	37	0-5	0-1	1-2	0	0	0	2	1	1	5	3	1	0	0	-39	2 <sup>nd</sup> FG%	5-16	31.3
21	A'Niah Griffin		G 14:	21	2-4	1-2	0-2	0	0	0	3	2	5	1	1	2	0	0	-19	3PT%	1-7	14.3
32	Myia Clark		G 35:	39	4-14	3-7	7-8	0	2	2	2	8	18	1	1	1	1	1	-55	FT%	5-7	71.
12	Celine Dupont		20:		3-8	0-4	2-4	3	2	5	3	3	8	0	1	0	1	0	-36	3rd FG%	7-15	46.
11	Elly Morgan		12:		0-2	0-1	0-0	0	1	1	1	0	0	0	2	0	0	1	-18	3PT%	3-5	60.
0	Kynidi Mason S		22:	-	3-7	0-3	5-8	0	2	2	1	4	11	3	2	1	0	1	-28	FT%	6-8	7
22	Jossie Hudson	1	10:		1-2	0-0	0-0	0	0	0	2	0	2	0	0	2	0	0	-9	4th FG%	5-13	38.
	Lexie Sinclair		04:		0-0	0-0	0-0	0	1	1	1	0	0	0	1	1	0	0	0	3PT%	1-6	16.
	Kodie Myszka		03:	53	0-0	0-0	0-0	0	0	0	2	0	0	0	1	0	0	0	-5	FT%	5-8	62.
Tean	-							3	1	4			0		0					GM FG%	20-60	33.
Tota	ls				20-60	6-25	16-25	9	14	23	25	19	62	11	20	11	5	4	-53	3PT%	6-25	24.
													Tec	hnic	al Fo	uile.	Griff	in 3ro	<sup>1</sup> 7:41	FT%	16-25	64.
owa ·	- 115			Rec	ord: 2-																	
					FG	3P	FT		bou			uls	тр	AS	то	ST		cks	+/-	Shoot	ing By Pe	eriod
NO.	Name		м	n	FG M-A	3P M-A	M-A	OR	DR	тот	PF	FD		AS	то	- · ·	BS	BA	+/-	Shoot 1 <sup>st</sup> FG%	ing By Pe 10-15	eriod 66.
NO. 14	Name McKenna Warr		F 21:	n 47	FG M-A 6-7	3P M-A 3-4	M-A 0-0	OR 0	DR 8	тот 8	PF 2	FD 2	15	2	1	1	BS 0	ва 0	34	Shoot 1 <sup>st</sup> FG% 3PT%	ing By Pe 10-15 3-6	eriod 66. 50.
NO. 14 25	Name McKenna Warr Monika Czinan	10	F 21: C 19:	n 47 22	FG M-A 6-7 10-14	3P M-A 3-4 0-0	M-A 0-0 3-4	0R 0 3	DR 8 4	тот 8 7	PF 2 2	FD 2 4	15 23	2 0	1 0	1	вs 0 1	ва 0 1	34 27	Shooti 1 <sup>st</sup> FG% 3PT% FT%	ing By Pe 10-15 3-6 3-7	eriod 66. 50. 42.
NO. 14 25 20	Name McKenna Warr Monika Czinan Kate Martin	10	F 21: C 19: G 20:	n 47 22 13	FG M-A 6-7 10-14 2-4	3P M-A 3-4 0-0 1-2	M-A 0-0 3-4 1-2	0R 0 3 0	DR 8 4 0	тот 8 7 0	PF 2 2 3	FD 2 4 1	15 23 6	2 0 1	1 0 1	1 1 0	BS 0 1 0	ва 0 1 0	34 27 33	Shooti 1 <sup>st</sup> FG% 3PT% FT% 2 <sup>nd</sup> FG%	ing By Pe 10-15 3-6 3-7 12-21	eriod 66. 50. 42. 57.
NO. 14 25 20 22	Name McKenna Warr Monika Czinan Kate Martin Caitlin Clark	10	F 21: C 19: G 20: G 21:	n 47 22 13 50	FG M-A 6-7 10-14 2-4 8-12	3P M-A 3-4 0-0 1-2 2-5	M-A 0-0 3-4 1-2 8-9	0R 0 3 0 0	DR 8 4 0 5	тот 8 7 0 5	PF 2 3 1	FD 2 4 1 6	15 23 6 26	2 0 1 12	1 0 1 3	1 1 0 2	BS 0 1 0 0	BA 0 1 0 1	34 27 33 31	Shoot 1 <sup>st</sup> FG% 3PT% FT% 2 <sup>nd</sup> FG% 3PT%	ing By Pe 10-15 3-6 3-7 12-21 2-4	eriod 66. 50. 42. 57. 50.
NO. 14 25 20 22 24	Name McKenna Warr Monika Czinan Kate Martin Caitlin Clark Gabbie Marsha	10	F 21: C 19: G 20: G 21: G 19:	n 47 22 13 50 31	FG M-A 6-7 10-14 2-4 8-12 0-2	3P M-A 3-4 0-0 1-2 2-5 0-1	M-A 0-0 3-4 1-2 8-9 1-2	0R 0 3 0 0 0	DR 8 4 0 5 1	тот 8 7 0 5 1	PF 2 3 1 2	FD 2 4 1 6 1	15 23 6 26 1	2 0 1 12 1	1 0 1 3 1	1 1 0 2 2	BS 0 1 0 0 0	BA 0 1 0 1 0	34 27 33 31 37	Shooti 1 <sup>st</sup> FG% 3PT% FT% 2 <sup>nd</sup> FG% 3PT% FT%	ing By Pe 10-15 3-6 3-7 12-21 2-4 2-4	eriod 66. 50. 42. 57. 50. 50.
NO. 14 25 20 22 24 1	Name McKenna Wari Monika Czinan Kate Martin Caitlin Clark Gabbie Marsha Molly Davis	all	F 21: C 19: G 20: G 21: G 19: 24:	n 47 22 13 50 31 16	FG M-A 6-7 10-14 2-4 8-12 0-2 2-5	3P M-A 3-4 0-0 1-2 2-5 0-1 0-1	M-A 0-0 3-4 1-2 8-9 1-2 1-1	0R 0 3 0 0 0 0 1	DR 8 4 0 5 1 6	TOT 8 7 0 5 1 7	PF 2 3 1 2 0	FD 2 4 1 6 1 1 1 1	15 23 6 26 1 5	2 0 1 12 1 5	1 0 1 3 1 5	1 1 0 2 2 2	BS 0 1 0 0 0 1	BA 0 1 0 1 0 0 0	34 27 33 31 37 36	Shooti 1 <sup>st</sup> FG% 3PT% FT% 2 <sup>nd</sup> FG% 3PT% FT% 3 <sup>rd</sup> FG%	ing By Pe 10-15 3-6 3-7 12-21 2-4 2-4 11-17	eriod 66. 50. 42. 57. 50. 50. 50.
NO. 14 25 20 22 24 1 44	Name McKenna Wari Monika Czinan Kate Martin Caitlin Clark Gabbie Marsha Molly Davis Addison O'Gra	all	F 21: C 19: G 20: G 21: G 19: 24: 11:	n 47 22 13 50 31 16 38	FG M-A 6-7 10-14 2-4 8-12 0-2 2-5 2-6	3P M-A 3-4 0-0 1-2 2-5 0-1 0-1 0-0	M-A 0-0 3-4 1-2 8-9 1-2 1-1 1-2	0R 0 3 0 0 0 1 3	DR 8 4 0 5 1	тот 8 7 0 5 1	PF 2 3 1 2 0 0	FD 2 4 1 6 1	15 23 6 26 1	2 0 1 12 1 5 0	1 0 1 3 1	1 1 0 2 2	BS 0 1 0 0 0 1 2	BA 0 1 0 1 0 0 0 1	34 27 33 31 37 36 16	Shooti 1 <sup>st</sup> FG% 3PT% FT% 2 <sup>nd</sup> FG% 3PT% 3 <sup>rd</sup> FG% 3PT%	ing By Pe 10-15 3-6 3-7 12-21 2-4 2-4 11-17 1-3	eriod 66. 50. 42. 57. 50. 50. 50. 51. 64. 33.
NO. 14 25 20 22 24 1 44 3	Name McKenna Warn Monika Czinan Kate Martin Caitlin Clark Gabbie Marsha Molly Davis Addison O'Gra Sydney Affolter	all idy	F 21: C 19: G 20: G 21: G 19: 24: 11: 14:	n 47 22 13 50 31 16 38 24	FG M-A 6-7 10-14 2-4 8-12 0-2 2-5 2-6 3-3	3P M-A 3-4 0-0 1-2 2-5 0-1 0-1 0-0 0-0	M-A 0-0 3-4 1-2 8-9 1-2 1-1	0R 0 3 0 0 0 1 3 0	DR 8 4 0 5 1 6 2 4	TOT 8 7 0 5 1 7 5 4	PF 2 3 1 2 0 0 1	FD 2 4 1 6 1 1 2 1 2 1	15 23 6 26 1 5 5	2 0 1 12 1 5 0 2	1 0 1 3 1 5 0 1	1 1 2 2 2 0 1	BS 0 1 0 0 0 1 2 0	BA 0 1 0 1 0 0 0	34 27 33 31 37 36 16 10	Shoot 1 <sup>st</sup> FG% 3PT% FT% 2 <sup>nd</sup> FG% 3PT% 3 <sup>rd</sup> FG% 3PT% FT%	ing By Pa 10-15 3-6 3-7 12-21 2-4 2-4 11-17 1-3 12-15	eriod 66. 50. 42. 57. 50. 51 64. 33. 8
NO. 14 25 20 22 24 1 44 3	Name McKenna War Monika Czinan Kate Martin Caitlin Clark Gabbie Marsha Molly Davis Addison O'Gra Sydney Affolte Hannah Stuelk	all ady r	F 21: C 19: G 20: G 21: G 19: 24: 11:	n 47 22 13 50 31 16 38 24 39	FG M-A 6-7 10-14 2-4 8-12 0-2 2-5 2-6	3P M-A 3-4 0-0 1-2 2-5 0-1 0-1 0-0	M-A 0-0 3-4 1-2 8-9 1-2 1-1 1-2 1-1	0R 0 3 0 0 0 1 3	DR 8 4 0 5 1 6 2	TOT 8 7 0 5 1 7 5	PF 2 3 1 2 0 0	FD 2 4 1 6 1 1 2 1 2 1 3	15 23 6 26 1 5 5 7	2 0 1 12 1 5 0	1 0 1 3 1 5 0 1 2	1 1 2 2 2 0 1	BS 0 1 0 0 0 1 2	BA 0 1 0 1 0 0 1 0 1 0	34 27 33 31 37 36 16 10 20	Shoot 1 <sup>st</sup> FG% 3PT% FT% 2 <sup>nd</sup> FG% 3PT% FT% 3 <sup>rd</sup> FG% 4 <sup>th</sup> FG%	ing By Pe 10-15 3-6 3-7 12-21 2-4 2-4 11-17 1-3 12-15 10-14	eriod 66. 50. 42. 57. 50. 50. 50. 50. 50. 50. 50. 50. 50. 50
NO. 14 25 20 22 24 1 44 3 45	Name McKenna Wart Monika Czinam Kate Martin Caitlin Clark Gabbie Marsha Molly Davis Addison O'Gra Sydney Affolte Hannah Stueik Taylor McCabe	all Idy r e e	F 21: C 19: G 20: G 21: G 19: 24: 11: 14: 13:	in 447 222 113 550 311 116 338 24 39 553	FG M-A 6-7 10-14 2-4 8-12 0-2 2-5 2-6 3-3 6-7	3P M-A 3-4 0-0 1-2 2-5 0-1 0-1 0-1 0-0 0-0 0-0	M-A 0-0 3-4 1-2 8-9 1-2 1-1 1-2 1-1 2-6	0R 0 3 0 0 0 1 3 0 2	DR 8 4 0 5 1 6 2 4 6	TOT 8 7 0 5 1 7 5 4 8	PF 2 3 1 2 0 0 1 3	FD 2 4 1 6 1 1 2 1 2 1	15 23 6 26 1 5 5 7 14	2 0 1 12 1 5 0 2 3	1 0 1 3 1 5 0 1	1 1 2 2 2 0 1	BS 0 1 0 0 0 1 2 0 0	BA 0 1 0 1 0 0 1 0 1 0 1 0	34 27 33 31 37 36 16 10	Shoot 1 <sup>st</sup> FG% 3PT% FT% 2 <sup>nd</sup> FG% 3PT% 3 <sup>rd</sup> FG% 3PT% 4 <sup>th</sup> FG% 3PT%	ing By Pe 10-15 3-6 3-7 12-21 2-4 2-4 11-17 1-3 12-15 10-14 2-3	eriod 66. 50. 42. 57. 50. 51 64. 33. 8 71. 66.
NO. 14 25 20 22 24 1 44 3 45 2	Name McKenna War Monika Czinan Kate Martin Caitlin Clark Gabbie Marsha Molly Davis Addison O'Gra Sydney Affolte Hannah Stuelk	all idy r e e	F 21: C 19: G 20: G 21: G 19: 24: 11: 14: 13: 15:	in 447 222 113 500 311 116 338 224 339 533 227	FG M-A 6-7 10-14 2-4 8-12 0-2 2-5 2-6 3-3 6-7 2-4	3P M-A 3-4 0-0 1-2 2-5 0-1 0-1 0-0 0-0 0-0 0-0 2-3	M-A 0-0 3-4 1-2 8-9 1-2 1-1 1-2 1-1 2-6 0-0	0R 0 3 0 0 0 1 3 0 2 1	DR 8 4 0 5 1 6 2 4 6 1	TOT 8 7 0 5 1 7 5 4 8 2	PF 2 2 3 1 2 0 0 1 3 2	FD 2 4 1 6 1 1 2 1 3 0	15 23 6 26 1 5 5 7 14 6	2 0 1 12 1 5 0 2 3 1	1 0 1 3 1 5 0 1 2 1	1 1 2 2 2 0 1 1 0	BS 0 1 0 0 1 2 0 0 0 0	BA 0 1 0 1 0 0 1 0 1 0 1 0	34 27 33 31 37 36 16 10 20 7	Shoot 1 <sup>st</sup> FG% 3PT% FT% 2 <sup>nd</sup> FG% 3PT% FT% 3 <sup>rd</sup> FG% 3PT% 4 <sup>th</sup> FG% 3PT% FT%	ing By Pa 10-15 3-6 3-7 12-21 2-4 2-4 11-17 1-3 12-15 10-14 2-3 4-6	eriod 66. 50. 42. 57. 50. 51 64. 33. 81 71. 66. 66.
14 25 20 22 24 1 44 3 45 2 13 40	Name McKenna Warn Monika Czinam Kate Martin Caitlin Clark Gabbie Marsha Molly Davis Addison O'Gra Sydney Affolte Hannah Stuelik Taylor McCabo Shateah Weter	all idy r e e	F 21: C 19: G 20: G 21: G 19: 24: 11: 14: 13: 15: 08:	in 447 222 113 550 311 116 338 24 39 53 27 113	FG M-A 6-7 10-14 2-4 8-12 0-2 2-5 2-6 3-3 6-7 2-4 0-0	ЗР м-а 3-4 0-0 1-2 2-5 0-1 0-1 0-1 0-0 0-0 0-0 2-3 0-0	M-A 0-0 3-4 1-2 8-9 1-2 1-1 1-2 1-1 2-6 0-0 1-2	0R 0 3 0 0 0 0 1 3 0 2 1 1	DR 8 4 0 5 1 6 2 4 6 1 0	TOT 8 7 0 5 1 7 5 4 8 2 1	PF 2 2 3 1 2 0 0 1 3 2 1	FD 2 4 1 6 1 1 2 1 3 0 1 1	15 23 6 26 1 5 5 7 14 6 1	2 0 1 12 1 5 0 2 3 1 0	1 0 1 3 1 5 0 1 2 1 1	1 1 2 2 2 0 1 1 0 1	BS 0 1 0 0 1 2 0 0 0 0 0 0	BA 0 1 0 1 0 0 1 0 1 0 1 0 0 0	34 27 33 31 37 36 16 10 20 7 4	Shoot 1 <sup>st</sup> FG% 3PT% FT% 2 <sup>nd</sup> FG% 3PT% 3 <sup>rd</sup> FG% 3PT% 4 <sup>th</sup> FG% 3PT%	ing By Pa 10-15 3-6 3-7 12-21 2-4 2-4 11-17 1-3 12-15 10-14 2-3 4-6 43-67	66.1 50.0 42.9 57.1 50.0 64.1 33.0 80 71.4 66.1 66.1 64.2
NO. 14 25 20 22 24 1 44 3 45 2 13 40	Name McKenna Warn Monika Czinan Kate Martin Caitlin Clark Gabbie Marsha Molly Davis Addison O'Gra Sydney Affolte Hannah Stuelk Taylor McCabo Shateah Weter Sharon Goodm AJ Ediger	all idy r e e	F 21: C 19: G 20: G 21: C 19: 24: 11: 14: 13: 15: 08: 03:	in 447 222 113 550 311 116 338 24 39 53 27 113	FG M-A 6-7 10-14 2-4 8-12 0-2 2-5 2-6 3-3 6-7 2-4 0-0 1-1	3P M-A 3-4 0-0 1-2 2-5 0-1 0-1 0-0 0-0 0-0 2-3 0-0 0-0 0-0	M-A 0-0 3-4 1-2 8-9 1-2 1-1 1-2 1-1 2-6 0-0 1-2 0-0	0R 0 3 0 0 0 1 3 0 2 1 1 0 2 1	DR 8 4 0 5 1 6 2 4 6 1 0 0	TOT 8 7 0 5 1 7 5 4 8 2 1 0	PF 2 2 3 1 2 0 0 1 3 2 1 1 1	FD 2 4 1 6 1 1 2 1 3 0 1 0 1 0	15 23 6 26 1 5 5 7 14 6 1 2	2 0 1 12 1 5 0 2 3 1 0 0	1 0 1 3 1 5 0 1 2 1 1 2 1 1 0	1 1 0 2 2 2 2 0 1 1 1 0 1 0	BS 0 1 0 0 0 1 2 0 0 0 0 0 0 0 0	BA 0 1 0 1 0 0 1 0 1 0 0 0 0 0 0	34 27 33 31 37 36 16 10 20 7 4 4 4	Shoot 1st FG% 3PT% FT% 2nd FG% 3PT% FT% 3rd FG% 3PT% FT% 4th FG% 3PT% FT% GM FG%	ing By Pa 10-15 3-6 3-7 12-21 2-4 2-4 11-17 1-3 12-15 10-14 2-3 4-6	eriod 66. 50. 42. 57. 50. 51 64. 33. 8 71. 66. 66. 66. 50.
NO. 14 25 20 22 24 1 44 3 45 2 13 40 34 Tean	Name McKenna Warn Monika Czinan Kate Martin Caitlin Clark Gabbie Marsha Molly Davis Addison O'Gra Sydney Affolte Hannah Stuelik Taylor McCabe Shateah Weter Sharon Goodrr AJ Ediger n	all idy r e e	F 21: C 19: G 20: G 21: C 19: 24: 11: 14: 13: 15: 08: 03:	in 47 22 13 50 31 16 38 24 39 53 27 13 47	FG M-A 6-7 10-14 2-4 8-12 0-2 2-5 2-6 3-3 6-7 2-4 0-0 1-1	3P M-A 3-4 0-0 1-2 2-5 0-1 0-1 0-0 0-0 0-0 2-3 0-0 0-0 0-0	M-A 0-0 3-4 1-2 8-9 1-2 1-1 1-2 1-1 2-6 0-0 1-2 0-0	0R 0 3 0 0 0 1 3 0 2 1 1 0 0 0	DR 8 4 0 5 1 6 2 4 6 1 0 0 0 0	TOT 8 7 0 5 1 7 5 4 8 2 1 0 0 0 0 0	PF 2 2 3 1 2 0 0 1 3 2 1 1 1 1 1	FD 2 4 1 6 1 1 2 1 3 0 1 0 1 0	15 23 6 26 1 5 5 7 14 6 1 2 4	2 0 1 12 1 5 0 2 3 1 0 0	1 0 1 3 1 5 0 1 2 1 1 0 0 0	1 1 0 2 2 2 2 0 1 1 1 0 1 0	BS 0 1 0 0 0 1 2 0 0 0 0 0 0 0 0	BA 0 1 0 1 0 0 1 0 1 0 0 0 0 0 0	34 27 33 31 37 36 16 10 20 7 4 4 4	Shoot 1 <sup>st</sup> FG% 3PT% FT% 2 <sup>nd</sup> FG% 3PT% FT% 3 <sup>nd</sup> FG% 3PT% FT% GM FG% 3PT% FT%	ing By Pa 10-15 3-6 3-7 12-21 2-4 2-4 11-17 1-3 12-15 10-14 2-3 4-6 43-67 8-16	eriod 66. 50. 42. 57. 50. 50. 64. 33. 8 71. 66. 66. 64. 50. 65.
NO. 14 25 20 22 24 1 44 3 45 2 13 40 34	Name McKenna Warn Monika Czinan Kate Martin Caitlin Clark Gabbie Marsha Molly Davis Addison O'Gra Sydney Affolte Hannah Stuelik Taylor McCabe Shateah Weter Sharon Goodrr AJ Ediger n	all idy r e e	F 21: C 19: G 20: G 21: C 19: 24: 11: 14: 13: 15: 08: 03:	in 47 22 13 50 31 16 38 24 39 53 27 13 47	FG M-A 6-7 10-14 2-4 8-12 0-2 2-5 2-6 3-3 6-7 2-4 0-0 1-1 1-2	3P M-A 3-4 0-0 1-2 2-5 0-1 0-1 0-0 0-0 0-0 0-0 0-0 0-0	M-A 0-0 3-4 1-2 8-9 1-2 1-1 1-2 1-1 2-6 0-0 1-2 0-0 2-3	0R 0 3 0 0 0 0 1 3 0 2 1 1 0 0 2 1 1 0 0 3	DR 8 4 0 5 1 6 2 4 6 1 0 0 0 0 0	TOT 8 7 0 5 1 7 5 4 8 2 1 0 0 3	PF 2 2 3 1 2 0 0 1 3 2 1 1 1 1 1	FD 2 4 1 6 1 1 2 1 3 0 1 0 2 2	15 23 6 26 1 5 5 7 14 6 1 2 4 0	2 0 1 12 1 5 0 2 3 1 0 0 0 0 2 7	1 0 1 3 1 5 0 1 2 1 1 0 0 0 0 1 16	1 1 2 2 2 0 1 1 1 0 0 0 1 1 1 0 0	BS 0 1 0 0 0 1 2 0 0 0 0 0 0 0 0 0 0 0 4	BA 0 1 0 1 0 0 1 0 0 1 0 0 0 0 1 0 0 0 1	34 27 33 31 37 36 16 10 20 7 4 4 6 53	Shoot 1 <sup>st</sup> FG% 3PT% FT% 2 <sup>nd</sup> FG% 3PT% FT% 3 <sup>nd</sup> FG% 3PT% FT% GM FG% 3PT% FT%	ing By Pa 10-15 3-6 3-7 12-21 2-4 2-4 11-17 1-3 12-15 10-14 2-3 4-6 43-67 8-16 21-32	eriod 66. 50. 42. 57. 50. 50. 64. 33. 8 71. 66. 66. 64. 50. 65.
NO. 14 25 20 22 24 1 44 3 45 2 13 40 34 Tean	Name McKenna Warn Monika Czinan Kate Martin Caitlin Clark Gabbie Marsha Molly Davis Addison O'Gra Sydney Affolte Hannah Stuelik Taylor McCabe Shateah Weter Sharon Goodrr AJ Ediger n	all idy r e e	F 21: C 19: G 20: G 21: G 19: 24: 11: 14: 13: 15: 08: 03: 05:	in 47 22 13 50 31 16 38 24 39 53 27 13 47	FG M-A 6-7 10-14 2-4 8-12 0-2 2-5 2-6 3-3 6-7 2-4 0-0 1-1 1-2 43-67 43-67	3P M-A 3-4 0-0 1-2 2-5 0-1 0-1 0-0 0-0 0-0 0-0 0-0 0-0 0-0 0-0	M-A 0-0 3-4 1-2 8-9 1-2 1-1 1-2 1-1 1-2 1-1 2-6 0-0 1-2 0-0 2-3 21-32	OR 0 3 0 0 0 0 1 3 0 2 1 1 0 0 3 1 14	DR 8 4 0 5 1 6 2 4 6 1 0 0 0 0 0 0 37	TOT 8 7 0 5 1 7 5 4 8 2 1 0 0 0 3 5 1	PF 2 2 3 1 2 0 0 1 3 2 1 1 1 1 1 1	FD 2 4 1 6 1 1 2 1 3 0 1 0 2 2 4 2 4	15 23 6 26 1 5 7 14 6 1 2 4 0 115	2 0 1 12 1 5 0 2 3 1 0 0 0 0 2 7 Te	1 0 1 3 1 5 0 1 2 1 1 2 1 1 0 0 0 0 16	1 1 1 2 2 2 2 0 1 1 0 1 0 0 1 1 1 0 0 1 1 1 0 1 1 0 1 1 0 1 1 1 0 1 1 1 1 1 1 1 1 1 1 1 1 1	BS 0 1 0 0 0 0 0 0 0 0 0 0 0 0 0 0 0 4 Foul	BA 0 1 0 0 1 0 0 1 0 0 1 0 0 1 0 0 1 0 0 0 1 0 0 0 0 1 0 0 0 0 0 0 0 0 0 0 0 0 0	34 27 33 31 37 36 16 10 20 7 4 4 6 53	Shoot 1 <sup>st</sup> FG% 3PT% FT% 2 <sup>nd</sup> FG% 3PT% FT% 3 <sup>nd</sup> FG% 3PT% FT% GM FG% 3PT% FT%	ing By Pa 10-15 3-6 3-7 12-21 2-4 2-4 11-17 1-3 12-15 10-14 2-3 4-6 43-67 8-16 21-32	eriod 66. 50. 42. 57. 50. 50. 64. 33. 8 71. 66. 66. 64. 50. 65.
NO. 14 25 20 22 24 1 44 3 45 2 13 40 34 Tean Tota	Name McKenna War Monika Czinan Kate Martin Caltlin Clark Gabbie Marsha Molly Davis Addison O'Gra Sydney Affolte Hannah Stuelk Taylor McCabb Shateah Weter Sharon Goodrr AJ Ediger n Is	all kdy r e e nan	F 21: C 19: G 20: G 21: G 19: 24: 11: 14: 13: 15: 08: 03: 05:	in 447 222 13 50 31 16 38 24 39 53 27 13 47 47	FG M-A 6-7 10-14 2-4 8-12 0-2 2-5 2-6 3-3 6-7 2-4 0-0 1-1 1-2 43-67 (	3P M-A 3-4 0-0 1-2 2-5 0-1 0-1 0-0 0-0 0-0 0-0 0-0 0-0	M-A 0-0 3-4 1-2 8-9 1-2 1-1 1-2 1-1 2-6 0-0 1-2 0-0 2-3 21-32 from	OR 0 3 0 0 0 0 1 3 0 2 1 1 0 0 3 1 14	DR 8 4 0 5 1 6 2 4 6 1 0 0 0 0 0	TOT 8 7 0 5 1 7 5 4 8 2 1 0 0 3 51 V IO	PF 2 2 3 1 2 0 0 1 3 2 1 1 1 1 1 1	FD 2 4 1 6 1 1 2 1 3 0 1 0 2 2 4 2 4	15 23 6 26 1 5 7 14 6 1 2 4 0 1115	2 0 1 12 1 5 0 2 3 1 0 0 0 0 0 7 7 6 by P	1 0 1 3 1 5 0 1 2 1 1 2 1 1 0 0 0 16 chn	1 1 1 2 2 2 2 0 1 1 0 1 0 0 1 1 1 0 0 1 1 1 0 1 1 0 0 1 1 0 0 1 1 1 0 0 1 1 1 0 1 1 1 0 1 1 1 1 1 1 1 1 1 1 1 1 1	BS 0 1 0 0 0 0 0 0 0 0 0 0 0 0 0 0 0 0 0	BA 0 1 0 1 0 1 0 0 1 0 0 1 0 0 1 0 0 1 0 0 1 0 0 1 0 0 1 0 1 0 1 0 1 0 1 0 1 0 1 0 1 0 1 0 1 0 1 0 1 0 1 0 1 0 0 1 0 0 1 0 0 1 0 0 1 0 0 1 0 0 1 0 0 1 0 0 1 0 0 1 0 0 1 0 0 1 0 0 0 1 0 0 0 1 0 0 0 1 0 0 0 1 0 0 0 1 0 0 0 0 1 0	34 27 33 31 37 36 16 10 20 7 4 4 6 53	Shoot 1 <sup>st</sup> FG% 3PT% FT% 2 <sup>nd</sup> FG% 3PT% FT% 3 <sup>nd</sup> FG% 3PT% FT% GM FG% 3PT% FT%	ing By Pa 10-15 3-6 3-7 12-21 2-4 2-4 11-17 1-3 12-15 10-14 2-3 4-6 43-67 8-16 21-32	eriod 66. 50. 42. 57. 50. 50. 64. 33. 8 71. 66. 66. 64. 50. 65.
NO. 14 25 20 22 24 1 44 3 45 2 13 40 34 Tean Tota Bigg	Name McKenna War Monka Czinan Kate Martin Gabtie Marshr Moly Davis Addison O'Gra Sydney Affolte Harnan Stuek Sharon Goodrr AJ Ediger n Is est lead	all dy r e e ining nan EVA	F 21: C 19: G 20: G 21: G 19: 24: 11: 14: 13: 15: 08: 03: 05:	in 47 22 13 50 31 16 38 24 39 53 27 13 47 0 W	FG M-A 6-7 10-14 2-4 8-12 0-2 2-5 2-6 3-3 6-7 2-4 0-0 1-1 1-2 43-67 F 43-67	3P M-A 3-4 0-0 1-2 2-5 0-1 0-1 0-0 0-0 0-0 0-0 0-0 0-0 0-0 0-0	M-A 0-0 3-4 1-2 8-9 1-2 1-1 1-2 1-1 2-6 0-0 1-2 0-0 2-3 21-32 from	OR 0 3 0 0 0 0 1 3 0 2 1 1 0 0 3 1 14	DR 8 4 0 5 1 6 2 4 6 1 0 0 0 0 0 37 EVA	TOT 8 7 0 5 1 7 5 4 8 2 1 0 0 0 3 5 1	PF 2 2 3 1 2 0 0 1 3 2 1 1 1 1 1 1	FD 2 4 1 6 1 1 2 1 3 0 1 0 2 2 4 <b>Per</b>	15 23 6 26 1 5 5 7 14 6 1 2 4 0 115 15 15 7 14 6 1 2 4 0 115 15 15 14 15 15 15 15 15 15 15 15 15 15 15 15 15	2 0 1 12 1 5 0 2 3 1 0 0 0 0 2 7 <b>T</b> 6 <b>D</b> 7 7 <b>T</b> 6 <b>D</b> 7 7 <b>T</b> 7 7 7 7 7 7 7 7 7 7 7 7 7 7 7 7 7 7 7	1 0 1 3 1 5 0 1 2 1 1 2 1 1 0 0 1 6 chn erio	1 1 2 2 2 0 1 1 0 1 0 0 1 1 1 0 0 0 1 1 1 1 0 1 1 0 1 1 0 1 1 1 0 1 1 1 1 1 1 1 1 1 1 1 1 1	BS           0           1           0           0           1           0           0           1           2           0           1           2           0	BA 0 1 0 0 1 0 1 0 0 1 0 0 1 0 0 1 0 0 1 0 0 1 0 0 1 0 0 1 0 0 1 0 0 1 0 0 1 0 0 1 0 0 0 1 0 0 0 1 0 0 0 1 0 0 0 1 0 0 0 1 0 0 0 0 1 0 0 0 0 0 0 0 0 0 0 0 0 0	34 27 33 31 37 36 16 10 20 7 4 4 6 53	Shoot 1 <sup>st</sup> FG% 3PT% FT% 2 <sup>nd</sup> FG% 3PT% FT% 3 <sup>nd</sup> FG% 3PT% FT% GM FG% 3PT% FT%	ing By Pa 10-15 3-6 3-7 12-21 2-4 2-4 11-17 1-3 12-15 10-14 2-3 4-6 43-67 8-16 21-32	eriod 66. 50. 42. 57. 50. 50. 64. 33. 8 71. 66. 66. 64. 50. 65.
NO. 14 25 20 22 24 1 44 3 45 2 13 40 34 Tean Tota Bigg	Name McKenna War Monka Czinan Kate Martin Gabtie Marshr Moly Davis Addison O'Gra Sydney Affolte Harnan Stuek Sharon Goodrr AJ Ediger n Is est lead	all ady r e e anan <b>EVA</b> 0 (1 <sup>st</sup> 10:00) 4(3 <sup>rd</sup> 2:56)	F 21: C 19: G 20: G 21: G 19: 24: 11: 14: 13: 08: 03: 05: K 53 (4	in 47 22 13 50 31 16 38 24 39 53 27 13 47 0 W	FG M-A 6-7 10-14 2-4 8-12 0-2 2-5 2-6 3-3 6-7 2-4 0-0 1-1 1-2 43-67 F 43-67 F 10-14 F 10-14 1-12 1-14 1-12 1-14 1-12 1-14 1-12 1-14 1-12 1-14 1-12 1-14 1-2 1-14 1-2 1-14 1-2 1-14 1-2 1-14 1-2 1-14 1-2 1-14 1-2 1-14 1-2 1-14 1-2 1-14 1-2 1-14 1-14 1-2 1-14 1-2 1-14 1	ЗР м-А 3-4 0-0 1-2 2-5 0-1 0-1 0-0 0-0 0-0 0-0 0-0 0-0	M-A 0-0 3-4 1-2 8-9 1-2 1-1 1-2 1-1 2-6 0-0 1-2 0-0 2-3 21-32 from	OR 0 3 0 0 0 1 3 0 2 1 1 0 0 2 1 1 1 0 3 14	DR 8 4 0 5 1 6 2 4 6 1 0 0 0 0 37 <b>EVA</b> 17	TOT 8 7 0 5 1 7 5 4 8 2 1 0 0 3 51 1 1 1 1 1 1 1 1 1 1 1 1 1	PF 2 2 3 1 2 0 0 1 3 2 1 1 1 1 1 1 9 W 8 2 2	FD 2 4 1 6 1 1 2 1 3 0 1 0 2 2 4 2 4	15 23 6 26 1 5 5 7 14 6 1 2 4 0 115 15 15 7 14 6 1 2 4 0 115 15 15 14 15 15 15 15 15 15 15 15 15 15 15 15 15	2 0 1 12 1 5 0 2 3 1 0 0 0 0 0 7 7 6 by P	1 0 1 3 1 5 0 1 2 1 1 2 1 1 0 0 1 6 0 0 1 6 0 0 1 6 0 0 1 6 0 0 1 6 0 1 1 2 1 1 2 1 1 0 0 1 1 2 1 1 0 0 1 1 1 1	1 1 2 2 2 0 1 1 0 1 0 0 1 1 1 0 0 0 1 1 1 1 0 1 1 0 1 1 0 1 1 1 0 1 1 1 1 1 1 1 1 1 1 1 1 1	BS 0 1 0 0 0 0 0 0 0 0 0 0 0 0 0 0 0 0 0	BA 0 1 0 1 0 1 0 1 0 0 0 1 0 0 0 1 0 0 0 1 0 0 0 1 0 0 0 1 0 0 0 0 1 0 0 0 0 0 0 1 0	34 27 33 31 37 36 16 10 20 7 4 4 6 53	Shoot 1 <sup>st</sup> FG% 3PT% FT% 2 <sup>nd</sup> FG% 3PT% FT% 3 <sup>nd</sup> FG% 3PT% FT% GM FG% 3PT% FT%	ing By Pa 10-15 3-6 3-7 12-21 2-4 2-4 11-17 1-3 12-15 10-14 2-3 4-6 43-67 8-16 21-32	eriod 66.1 50.0 42.9 57.1 50.0 64.1 33.3 80 71.4 66.1 66.1 66.1 64.2 50.0 65.6
NO. 14 25 20 22 24 1 44 3 45 2 13 40 34 Tean Tota Bigg Best Lead Time	Name McKenna War Monka Czinar Kate Marin Gatilin Clark Gabbie Marshk Molly Davis Addson O'Gra Sabie Marshk Shatean O'Gra Shatean Weter Shatean Goodr AJ Ediger Is Is	all all e e e man <b>EVA</b> 0 (1 <sup>st</sup> 10:00) 4(3 <sup>rd</sup> 2:56)	F 21: C 19: G 20: G 21: G 19: 24: 11: 13: 08: 03: 05: 53 (4 11(1' 0 0 0	in 47 22 13 50 31 16 38 24 39 53 27 13 47 0 W	FG M-A 6-7 10-14 2-4 8-12 0-2 2-5 2-6 3-3 6-7 2-4 0-0 1-1 1-2 43-67 F 43-67 F 10 10 10 10 10 10 10 10 10 10	ЗР м-А 3-4 0-0 1-2 2-5 0-1 0-1 0-0 0-0 0-0 0-0 0-0 0-0	0-0 3-4 1-2 8-9 1-2 1-1 1-2 1-1 1-2 1-1 1-2 1-1 2-6 0-0 2-3 21-32 21-32 21-32 21-32 d Char	OR 0 3 0 0 0 1 3 0 2 1 1 0 0 2 1 1 1 0 3 14	DR 8 4 0 5 1 6 2 4 6 1 0 0 0 0 37 <b>EVA</b> 17 14	TOT 8 7 0 5 1 7 5 4 8 2 1 0 0 3 51 1 1 6 1 1 1 6 1 1 1 1 1 1 1 1 1 1 1 1 1	PF 2 2 3 1 2 0 0 1 3 2 1 1 1 1 1 9 W 8 2 6 6	FD 2 4 1 6 1 1 2 1 3 0 1 0 2 2 4 <b>Per</b>	15 23 6 26 1 5 5 7 14 6 1 2 4 0 115 15 7 7 14 6 1 2 4 0 115 7 7 7 14 6 7 7 14 7 7 7 7 7 7 7 7 7 7 7 7 7 7 7 7	2 0 1 12 1 5 0 2 3 1 0 0 0 0 2 7 <b>Te</b> <b>by P</b> 16	1 0 1 3 1 5 0 1 2 1 1 0 0 0 16 chn erior 3 3rc 23	1 1 1 2 2 2 0 1 1 0 1 1 0 1 1 0 0 1 1 1 0 0 1 1 1 0 0 1 1 1 0 0 1 1 1 0 1 1 0 1 1 0 1 1 1 0 1 1 1 0 1 1 1 1 0 1 1 1 1 0 1 1 1 1 1 1 1 1 1 1 1 1 1	BS         0           0         1           0         0           1         2           0         0           1         2           0         0	BA 0 1 0 1 0 0 1 0 0 1 0 0 1 0 0 1 0 0 1 0 0 1 0 0 1 0 0 1 0 0 1 0 0 1 0 0 1 0 0 1 0 0 1 0 1 0 0 1 0 0 1 0 0 1 0 0 1 0 0 1 0 0 1 0 0 1 0 0 1 0 0 1 0 0 0 1 0 0 0 1 0 0 0 0 1 0 0 0 0 0 1 0	34 27 33 31 37 36 16 10 20 7 4 4 6 53	Shoot 1 <sup>st</sup> FG% 3PT% FT% 2 <sup>nd</sup> FG% 3PT% FT% 3 <sup>nd</sup> FG% 3PT% FT% GM FG% 3PT% FT%	ing By Pa 10-15 3-6 3-7 12-21 2-4 2-4 11-17 1-3 12-15 10-14 2-3 4-6 43-67 8-16 21-32	eriod 66.1 50.0 42.9 57.1 50.0 64.1 33.3 80 71.4 66.1 66.1 66.1 64.2 50.0 65.6

Official Basketball Box Score - Final

Game Time: 6:30 PM

M	CAA.																				
NC	ZAA.																				
NC	AA.					0	fficia	Bas	ketbal	Box	Sco	re - F	inal							Game Ti	
NC	тад								at K											Game Du Attend	lance: 5
	e					11			mlage ( 3 Worn				attan								
							20	122-21	5 WOIII	0115 0	Jaskt	nuai				Offi	cials: .	lulie Kri	mmenhoek, Bri	an Hall. Ifev	rinwa Se
owa	- 83		Rec	cord: 3-	1																
				FG	3P	FT	Re	bou	nds	Fo	uls	ΤР	AS	то	ST	Blo	ocks		Shooti	ing By Pe	eriod
NO.	Name		Min	M-A	M-A	M-A	OR	DR	тот	PF	FD	IP	AS	10	51	BS	BA	+/-	1 <sup>st</sup> FG%	6-16	37.5
14	McKenna Warnock	F	37:21	4-6	1-3	3-3	1	7	8	4	3	12	2	1	1	0	0	-3	3PT%	0-5	0.0
25	Monika Czinano	С	31:44	8-11	0-0	2-4	0	3	3	1	3	18	2	0	1	0	1	-6	FT%	9-11	81.8
20	Kate Martin	G	23:33	2-5	0-1	0-0	1	5	6	5	0	4	6	2	1	0	0	0	2 <sup>nd</sup> FG%	8-15	53.3
	Caitlin Clark		35:43	6-17	2-7	13-16		10	10	1	9	27	7	3	1	0	1	14	3PT%	3-8	37.5
24	Gabbie Marshall	G	21:39	2-6	1-4	0-0	0	0	0	3	0	5	1	0	0	0	0	-18	FT%	7-7	100
1	Molly Davis		22:43	2-4	1-3	4-4	1	0	1	1	4	9	0	3	1	0	0	1	3rd FG%	8-14	57.1
3	Sydney Affolter		09:18	0-2	0-1	0-0	0	1	1	3	0	0	0	0	0	0	0	0	3PT%	2-5	40.0
	Addison O'Grady		05:09	1-1	0-0	0-0	0	0	0	0	0	2	0	1	0	0	0	3	FT%	3-6	50
	Hannah Stuelke		12:50	2-3	1-1	1-1	0	5	5	2	2	6	1	3	1	0	0	4	4 <sup>th</sup> FG%	5-10	50.0
Tear	n						1	1	2			0		0					3PT%	1-2	50.0
Tota	lls			27-55	6-20	23-28	4	32	36	20	21	83	19	13	6	0	2	-1	FT%	4-4	100
													т			Eou	Is::N	ONE	GM EG%	27-55	49.1
														ecnn	lical	100		ONE			
														ecnn	lical	100		ONE	3PT%	6-20	30.0
														ecnn	lical			ONE	3PT% FT%	6-20 23-28	30.0 82.1
Cans	as St 84		Rec	cord: 3-	0									ecnr	lical	100		ONE	3PT% FT%	6-20	30.0 82.1
Cans	as St 84		Rec	cord: 3- FG	0 3P	FT	Re	ebou	inds	Fo	uls	тр	1	1	1		ocks		3PT% FT% Dead	6-20 23-28	30.0 82.1 ounds: 3
	Name		Min	FG M-A	3P M-A	M-A		DR	inds тот		FD	ТР	AS	то	ST		BA	+/-	3PT% FT% Dead	6-20 23-28 Ball Rebo	30.0 82.1 ounds: eriod
NO. 41	Name Taylor Lauterbach		Min 16:39	FG M-A 0-2	3P M-A 0-0	M-A	OR 1	DR 5	тот 6	PF 1	FD 1	0	<b>AS</b> 0	<b>то</b> 0	<b>ST</b>	Blo BS	DCKS BA 0	+/-	3PT% FT% Dead	6-20 23-28 Ball Rebo	30.0 82.1 ounds: eriod 44.4
NO. 41 3	Name Taylor Lauterbach Jaelyn Glenn	G	Min 16:39 36:37	FG M-A 0-2 3-11	3P M-A 0-0 2-8	M-A 0-0 0-0	0R 1 2	DR 5 2	тот 6 4	PF 1 3	FD 1 0	0 8	<b>AS</b> 0 4	<b>TO</b> 0 2	<b>ST</b> 0 3	Blc BS 1 0	OCKS BA 0 0	+/- -15 4	3PT% FT% Dead Shooti 1 <sup>st</sup> FG% 3PT% FT%	6-20 23-28 Ball Rebo ing By Pe 8-18	30.0 82.1 ounds: eriod 44.4 33.3
NO. 41 3 4	Name Taylor Lauterbach Jaelyn Glenn Serena Sundell	G	Min 16:39 36:37 38:09	FG M-A 0-2 3-11 9-19	3P M-A 0-0 2-8 1-7	M-A 0-0 0-0 5-7	0R 1 2 2	DR 5 2 4	тот 6 4 6	PF 1 3 2	FD 1 0 4	0 8 24	<b>AS</b> 0 4 5	<b>TO</b> 0 2 2	<b>ST</b> 0 3 2	Blc BS 1 0 1	0 0 0 0	+/- -15 4 5	3PT% FT% Dead Shooti 1 <sup>st</sup> FG% 3PT%	6-20 23-28 Ball Rebo ing By Pe 8-18 3-9	30.0 82.1 bunds: 3 eriod 44.4 33.3
NO. 41 3 4 12	Name Taylor Lauterbach Jaelyn Glenn Serena Sundell Gabby Gregory	G G G	Min 16:39 36:37 38:09 37:24	FG M-A 0-2 3-11 9-19 6-14	3P M-A 0-0 2-8 1-7 0-6	M-A 0-0 0-0 5-7 12-14	OR 1 2 2 2	DR 5 2 4 2	тот 6 4 6 4	PF 1 3 2 2	FD 1 0 4 13	0 8 24 24	<b>AS</b> 0 4 5 1	<b>TO</b> 0 2 2 4	<b>ST</b> 0 3 2 0	Blc BS 1 0 1 0	DCks BA 0 0 0 0	+/- -15 4 5 0	3PT% FT% Dead Shooti 1 <sup>st</sup> FG% 3PT% FT%	6-20 23-28 Ball Rebo ing By Pe 8-18 3-9 0-0	30.0 82.1 bunds: eriod 44.4 33.3 0 38.1
NO. 41 3 4 12 14	Name Taylor Lauterbach Jaelyn Glenn Serena Sundell Gabby Gregory Rebekah Dallinger	G G G	Min 16:39 36:37 38:09 37:24 13:34	FG M-A 0-2 3-11 9-19 6-14 0-3	3P M-A 0-0 2-8 1-7 0-6 0-3	M-A 0-0 0-0 5-7 12-14 0-0	0R 1 2 2 2 0	DR 5 2 4 2 1	тот 6 4 6 4 1	PF 1 3 2 1 1 1 1 1 1 1 1 1 1 1 1 1 1 1 1 1	FD 1 0 4 13 0	0 8 24 24 0	AS 0 4 5 1 3	<b>TO</b> 0 2 2 4 0	<b>ST</b> 0 3 2 0 0	Blc BS 1 0 1 0	0 0 0 0 0 0 0 0 0 0 0 0 0 0 0 0 0 0 0	+/- -15 4 5 0 5	3PT% FT% Dead Shooti 1 <sup>st</sup> FG% 3PT% FT% 2 <sup>nd</sup> FG%	6-20 23-28 Ball Rebo 8-18 3-9 0-0 8-21	30.0 82.1 punds: eriod 44.4 33.0 0 38.1 30.8
NO. 41 3 4 12 14 1	Name Taylor Lauterbach Jaelyn Glenn Serena Sundell Gabby Gregory Rebekah Dallinger Sarah Shematsi	G G G	Min 16:39 36:37 38:09 37:24 13:34 19:50	FG M-A 0-2 3-11 9-19 6-14 0-3 6-10	3P M-A 0-0 2-8 1-7 0-6 0-3 6-10	M-A 0-0 0-0 5-7 12-14 0-0 0-0	0R 1 2 2 2 0 0	DR 5 2 4 2 1 2	TOT 6 4 6 4 1 2	PF 1 3 2 1 1 4	FD 1 0 4 13 0 1	0 8 24 24 0 18	<b>AS</b> 0 4 5 1 3 1	TO 2 2 4 0 1	ST 0 3 2 0 0 2	Blc BS 1 0 1 0 0 0	0 BA 0 0 0 0 0 0 0 0	+/- -15 4 5 0 5 19	3PT% FT% Dead Shooti 1 <sup>st</sup> FG% 3PT% FT% 2 <sup>nd</sup> FG% 3PT%	6-20 23-28 Ball Rebo 8-18 3-9 0-0 8-21 4-13	30.0 82.1 bunds: eriod 44.4 33.3 0 38.1 30.8 100
NO. 41 3 4 12 14 1 5	Name Taylor Lauterbach Jaelyn Glenn Serena Sundell Gabby Gregory Rebekah Dallinger Sarah Shematsi Brylee Glenn	G G G	Min 16:39 36:37 38:09 37:24 13:34 19:50 21:19	FG M-A 0-2 3-11 9-19 6-14 0-3 6-10 1-3	3P M-A 0-0 2-8 1-7 0-6 0-3 6-10 1-1	M-A 0-0 0-0 5-7 12-14 0-0 0-0 0-0 0-0	0R 1 2 2 0 0 0 0	DR 5 2 4 2 1 2 5	TOT 6 4 6 4 1 2 5	PF 1 3 2 1 1 4 4	FD 1 0 4 13 0 1 1	0 8 24 24 0 18 3	AS 0 4 5 1 3 1 3	TO 0 2 2 4 0 1 0	ST 0 3 2 0 0 2 1	Blc BS 1 0 1 0 0 0 0	DCks BA 0 0 0 0 0 0 0 0 0	+/- -15 4 5 0 5 19 -9	3PT% FT% Dead Shooti 1 <sup>st</sup> FG% 3PT% FT% 2 <sup>nd</sup> FG% 3PT% FT%	6-20 23-28 Ball Rebo 8-18 3-9 0-0 8-21 4-13 4-4	30.0 82.1 aunds: 44.4 33.3 0 38.1 30.8 100 37.5
NO. 41 3 4 12 14 1 5 24	Name Taylor Lauterbach Jaelyn Glenn Serena Sundell Gabby Gregory Rebekah Dallinger Sarah Shematsi Brylee Glenn Emilee Ebert	G G G	Min 16:39 36:37 38:09 37:24 13:34 19:50 21:19 12:23	FG M-A 0-2 3-11 9-19 6-14 0-3 6-10 1-3 2-4	3P M-A 0-0 2-8 1-7 0-6 0-3 6-10 1-1 1-1	M-A 0-0 0-0 5-7 12-14 0-0 0-0 0-0 0-0 0-0	0R 1 2 2 0 0 0 0 1	DR 5 2 4 2 1 2 5 1	TOT 6 4 6 4 1 2 5 2	PF 1 3 2 1 1 4 4 2	FD 1 0 4 13 0 1 1 1 0	0 8 24 24 0 18 3 5	AS 0 4 5 1 3 1 3 0	TO 2 2 4 0 1 0 0	ST 0 3 2 0 0 2 1 0	Blc BS 1 0 1 0 0 0 0 0 0 0	DCks BA 0 0 0 0 0 0 0 0 0 0	+/- -15 4 5 0 5 19 -9 1	3PT% FT% Dead Shooti 1 <sup>st</sup> FG% 3PT% FT% 2 <sup>nd</sup> FG% 3PT% FT% 3 <sup>rd</sup> FG%	6-20 23-28 Ball Rebo 8-18 3-9 0-0 8-21 4-13 4-4 6-16	30.0 82.1 aunds: 44.4 33.3 0 38.1 30.8 100 37.5 33.3
NO. 41 3 4 12 14 1 5 24 15	Name Taylor Lauterbach Jaelyn Glenn Serena Sundell Gabby Gregory Rebekah Dallinger Sarah Shematsi Brylee Glenn Emilee Ebert Heavenly Greer	G G G	Min 16:39 36:37 38:09 37:24 13:34 19:50 21:19 12:23 00:40	FG M-A 0-2 3-11 9-19 6-14 0-3 6-10 1-3 2-4 0-1	3P M-A 0-0 2-8 1-7 0-6 0-3 6-10 1-1 1-1 1-1 0-0	M-A           0-0           0-0           12-14           0-0           0-0           0-0           0-0           0-0           0-0           0-0           0-0           0-0           0-0           0-0           0-0           0-0           0-0	0R 1 2 2 2 0 0 0 0 1 0	DR 5 2 4 2 1 2 5 1 0	TOT 6 4 6 4 1 2 5 2 0	PF 1 3 2 1 4 4 2 1	FD 1 0 4 13 0 1 1 0 0 0 0	0 8 24 24 0 18 3 5 0	AS 0 4 5 1 3 1 3 0 0	TO 2 2 4 0 1 0 0 1	ST 0 3 2 0 0 2 1 0 0 0	Blc BS 1 0 1 0 0 0 0 0 0 0 0	DCKS BA 0 0 0 0 0 0 0 0 0 0 0 0	+/- -15 4 5 0 5 19 -9 1 -2	3PT% FT% Dead Shooti 1 <sup>st</sup> FG% 3PT% 2 <sup>nd</sup> FG% 3PT% 3 <sup>rd</sup> FG% 3PT%	6-20 23-28 Ball Rebo 8-18 3-9 0-0 8-21 4-13 4-4 6-16 3-9	30.0 82.1 bunds: 44.4 33.3 0 38.1 30.8 100 37.9 33.3 83.3
NO. 41 3 4 12 14 1 5 24 15 21	Name Taylor Lauterbach Jaelyn Glenn Serena Sundell Gabby Gregory Rebekah Dallinger Sarah Shematsi Brylee Glenn Emilee Ebert Heavenly Greer Eliza Maupin	G G G	Min 16:39 36:37 38:09 37:24 13:34 19:50 21:19 12:23	FG M-A 0-2 3-11 9-19 6-14 0-3 6-10 1-3 2-4	3P M-A 0-0 2-8 1-7 0-6 0-3 6-10 1-1 1-1	M-A 0-0 0-0 5-7 12-14 0-0 0-0 0-0 0-0 0-0	0R 1 2 2 2 0 0 0 0 1 0 0 0 0 0 0 0 0 0 0 0	DR 5 2 4 2 1 2 5 1 0 1 0	TOT 6 4 6 4 1 2 5 2 0 1	PF 1 3 2 1 1 4 4 2	FD 1 0 4 13 0 1 1 1 0	0 8 24 24 0 18 3 5 0 2	AS 0 4 5 1 3 1 3 0	<b>TO</b> 2 4 0 1 0 0 1 0 0	ST 0 3 2 0 0 2 1 0	Blc BS 1 0 1 0 0 0 0 0 0 0	DCks BA 0 0 0 0 0 0 0 0 0 0	+/- -15 4 5 0 5 19 -9 1	3PT% FT% Dead 1st FG% 3PT% FT% 2nd FG% 3PT% FT% 3rd FG% 3PT% FT%	6-20 23-28 Ball Rebo 8-18 3-9 0-0 8-21 4-13 4-4 6-16 3-9 5-6	30.0 82.1 bunds: ariod 44.4 33.3 0 38.1 30.8 100 37.5 33.3 83.2 46.2
NO. 41 3 4 12 14 1 5 24 15	Name Taylor Lauterbach Jaelyn Glenn Serena Sundell Gabby Gregory Rebekah Dallinger Sarah Shematsi Brylee Glenn Emilee Ebert Heavenly Greer Eliza Maupin n	G G G	Min 16:39 36:37 38:09 37:24 13:34 19:50 21:19 12:23 00:40 03:25	FG M-A 0-2 3-11 9-19 6-14 0-3 6-10 1-3 2-4 0-1	3P M-A 0-0 2-8 1-7 0-6 0-3 6-10 1-1 1-1 1-1 0-0	M-A 0-0 5-7 12-14 0-0 0-0 0-0 0-0 0-0 0-0 0-0	0R 1 2 2 2 0 0 0 0 1 0	DR 5 2 4 2 1 2 5 1 0	TOT 6 4 6 4 1 2 5 2 0	PF 1 3 2 2 1 4 4 4 2 1 1	FD 1 0 4 13 0 1 1 0 0 0 0	0 8 24 24 0 18 3 5 0	AS 0 4 5 1 3 1 3 0 0	TO 2 2 4 0 1 0 0 1	ST 0 3 2 0 0 2 1 0 0 0	Blc BS 1 0 1 0 0 0 0 0 0 0 0	DCKS BA 0 0 0 0 0 0 0 0 0 0 0 0	+/- -15 4 5 0 5 19 -9 1 -2	3PT% FT% Dead Shooti 1st FG% 3PT% FT% 2nd FG% 3rd FG% 3rd FG%	6-20 23-28 Ball Rebo 8-18 3-9 0-0 8-21 4-13 4-4 6-16 3-9 5-6 6-13	30.0 82.1 ounds:

	-										
	lowa	KState	Points from	lowa	KState	Perio	d by	Dor	ind 9	2001	rina
Biggest lead	12 (2nd 3:53)	2 (3 <sup>rd</sup> 6:27)	Turnovers	5	22						TOT
Best Scoring Run	11(2 <sup>nd</sup> 3:53)	10(2 <sup>nd</sup> 2.01)		36	26		ist				-
Lead Changes	5	10(2 2.01)	Second Chance		7	Iowa	21	26	21	15	83
Times Tied	7	,	Fast Breaks	13	12	KState	4.0	~	~~	~	84
Time with Lead	33:43	01:51	Bench	17	28	KState	19	24	20	21	84



### **IDVA BASKETBALL @IOWAWBB**

#### **BOX SCORES (GAMES 5-8)**

NC	ZAA.					11/				keye	Aren	a, Iov	va City	,		o <i>m</i>			Incuve. Angie		dance: 8,
Belm	ont - 62		Re	cord: 1-	3											Officia	ais: C	ameror	i incuye, Angle	eniuna, Jai	tie brode
				FG	3P	FT	Ret	oour	ıds	Fo	uls	ΤР	**	то	OT	Blo	cks		Shoot	ing By P	eriod
NO.	Name		Min	M-A	M-A	M-A	OR	DR '	тот	PF	FD	IP	AS	то	ST	BS	ва	+/-	1 <sup>st</sup> FG%	8-16	50.0
3	Madison Bartley	F	21:04	4-8	0-1	3-3	0	4	4	3	3	11	1	1	0	0	0	1	3PT%	2-6	33.3
0	Tuti Jones	G	33:19	3-10	1-5	2-2	3	3	6	3	1	9	2	0	1	0	1	-4	FT%	0-0	0
5	Sydni Harvey	G	21:50	4-7	3-6	0-0	1	2	3	5	0	11	1	1	0	1	0	5	2 <sup>nd</sup> FG%	3-19	15.8
11	Destinee Wells	G	34:15	4-17	0-4	1-2	0	6	6	2	1	9	5	2	0	0	0	-8	3PT%	1-13	7.7
23	Nikki Baird	G	26:46	5-6	3-4	0-0	0	4	4	4	1	13	3	1	1	0	0	-11	FT%	0-0	0
10	Blair Schoenwald		15:33	0-3	0-3	0-0	0	4	4	0	0	0	0	0	0	0	0	-17	ard FG%	7-14	50.0
22	Tessa Miller		24:47	1-3	0-0	2-4	3	2	5	3	2	4	2	0	0	0	0	-8	3PT%	2-5	40.0
12	Kilyn McGuff		11:20	2-3	1-2	0-0	0	1	1	1	0	5	0	1	0	0	0	-4	FT%	5-7	71.4
14	Kendal Cheesman		06:22	0-4	0-3	0-0	0	0	0	0	1	0	0	0	0	1	0	-5	4th EG%	5-13	38.5
24	Kate Hollifield		04:44	0-1	0-1	0-0	0	0	0	0	0	0	0	0	0	0	0	-4	4 1 G //s 3PT%	3-5	60.0
Tear	n						1	0	1			0		0					SP1%	3-5	75
				23-62	8-29	8-11	8	26	34	21	9	62	14	6	2	2	1	-11	GM EG%		
Tota	ls																				
Tota	lls			23=02	0 20	0-11	0	20	34	21	9	02			- 1					23-62	
Tota	lls			23-02	0 20	0-11	0	20	34	21	9	02			- 1		Is::N	ONE	3PT%	8-29	27.6
Tota	ls			23-02	0 20	0-11	0	20	34	21	9	02			- 1		Is::N		3PT% FT%	8-29 8-11	27.6 72.7
	<u> </u>		Re	cord: 4-		0-11		20	34	21	3	02			- 1		Is::N		3PT% FT%	8-29	37.1 27.6 72.7 ounds: 2
	<u> </u>		Re			FT		bou			Juls		Т	echn	ical	Foul	is::N	ONE	3PT% FT% Dead	8-29 8-11	27.6 72.7 ounds: 2
owa	<u> </u>		Re	cord: 4-	1		Re		nds		ouls	TP		echn	ical	Foul			3PT% FT% Dead	8-29 8-11 I Ball Reb	27.6 72.7 ounds: 2 eriod
owa	- 73	F		cord: 4-	1 3P	FT	Re	bou	nds	Fo	puls		т	echn	ical	Foul	ocks	ONE	3PT% FT% Dead	8-29 8-11 I Ball Reb	27.6 72.7 ounds: 2 eriod 35.7
owa NO.	- 73 Name	F	Min	FG M-A	1 3P M-A	FT M-A	Re	bou	nds TOT	Fo	ouls FD	ТР	T(	TO	ical ST	Foul Blc BS	ocks BA	ONE +/-	3PT% FT% Deac Shoot 1 <sup>st</sup> FG%	8-29 8-11 I Ball Reb ing By P 5-14	27.6 72.7 ounds: 2 eriod 35.7 16.7
owa NO. 14	- 73 Name McKenna Warnock		Min 29:26	FG M-A 1-5	1 3Р м-а 1-4	FT M-A 3-4	Re OR 2	bou DR 6	nds TOT 8	FC PF	FD 2	<b>ТР</b> 6	To AS 1	echn TO 1	iical ST 0	Foul Blc BS 0	ocks BA 0	ONE +/- 12	3PT% FT% Dead Shoot 1 <sup>st</sup> FG% 3PT%	8-29 8-11 I Ball Reb ing By P 5-14 1-6	27.6 72.7 ounds: 2 eriod 35.7 16.7 87.5
owa NO. 14 25	- 73 Name McKenna Warnock Monika Czinano	C	Min 29:26 29:20	FG M-A 1-5 4-7	3P M-A 1-4 0-0	FT M-A 3-4 1-2	Re 0R 2 1	bou DR 6 9	nds тот 8 10	FC PF	Puls FD 2 3	<b>TP</b> 6 9	T ( AS 1 2	TO 1 3	ST 0 0	Foul BIC BS 0	BA 0 0	+/- 12 -3	3PT% FT% Dead Shoot 1 <sup>st</sup> FG% 3PT% FT%	8-29 8-11 I Ball Reb ing By P 5-14 1-6 7-8	27.6 72.7 ounds: 2 eriod 35.7 16.7 87.5 33.3
0wa NO. 14 25 20	-73 Name McKenna Warnock Monika Czinano Kate Martin	C	Min 29:26 29:20 31:43	FG M-A 1-5 4-7 2-6	3P M-A 1-4 0-0 1-3	FT M-A 3-4 1-2 1-2	Re OR 2 1 2	bou DR 6 9 3	nds тот 8 10 5	Fc PF 1 2 0	PD FD 2 3 3	<b>TP</b> 6 9 6	To AS 1 2 1	<b>TO</b>	ST 0 1	Foul BIC BS 0 0 0	OCKS BA 0 0	+/- 12 -3 11	3PT% FT% Dead Shoot 1 <sup>st</sup> FG% 3PT% FT% 2 <sup>nd</sup> FG%	8-29 8-11 I Ball Reb 5-14 1-6 7-8 5-15	27.6 72.7 ounds: 2 eriod 35.7 16.7 87.5 33.3 0.0
0wa 14 25 20 22	- 73 Name McKenna Warnock Monika Czinano Kate Martin Caitlin Clark	C G G	Min 29:26 29:20 31:43 30:46	<b>FG</b> <b>M-A</b> 1-5 4-7 2-6 10-18	3P M-A 1-4 0-0 1-3 3-7	FT M-A 3-4 1-2 1-2 10-11	Re 0R 2 1 2 0	<b>bou</b> DR 6 9 3 3	nds тот 8 10 5 3	Fc PF 1 2 0 2	2 3 3 8	<b>TP</b> 6 9 6 33	<b>AS</b> 1 2 1 5	TO 1 3 0 1	iical ST 0 1 2	Foul BS 0 0 1	0 0 0 1 0	+/- 12 -3 11 2	3PT% FT% Deac Shoot 1 <sup>st</sup> FG% 3PT% FT% 2 <sup>nd</sup> FG% 3PT% FT%	8-29 8-11 I Ball Reb 5-14 1-6 7-8 5-15 0-5 4-5	27.6 72.7 ounds: 2 eriod 35.7 16.7 87.5 33.3 0.0 80
0wa 14 25 20 22 24	-73 Mame McKenna Warnock Monika Czinano Kate Marin Cakitin Clark Gabbie Marshall Addison O'Grady	C G G	Min 29:26 29:20 31:43 30:46 18:55	<b>FG</b> <b>M-A</b> 1-5 4-7 2-6 10-18 2-5	3P M-A 1-4 0-0 1-3 3-7 1-4	FT M-A 3-4 1-2 1-2 10-11 0-0	Re or 2 1 2 0 0	bou DR 6 9 3 3 1	nds TOT 8 10 5 3 1	Fr PF 1 2 0 2	Puls FD 2 3 3 8 0	<b>TP</b> 6 9 6 33 5	To AS 1 2 1 5 0	TO 1 3 0 1	iical ST 0 1 2 0	Foul BS 0 0 0 1 0	0 0 0 1 0 0	+/- 12 -3 11 2 5	3PT% FT% Deac Shoot 1 <sup>st</sup> FG% 3PT% FT% 2 <sup>nd</sup> FG% 3PT% FT% 3 <sup>rd</sup> FG%	8-29 8-11 I Ball Reb 5-14 1-6 7-8 5-15 0-5 4-5 9-17	27.6 72.7 ounds: 2 eriod 35.7 16.7 87.5 33.3 0.0 80 52.9
0wa 14 25 20 22 24 44	-73 Name McKenna Warnock Monika Czinano Kate Martin Caitlin Clark Gabbie Marshall	C G G	Min 29:26 29:20 31:43 30:46 18:55 09:49	<b>FG</b> <b>M-A</b> 1-5 4-7 2-6 10-18 2-5 0-1	3P M-A 1-4 0-0 1-3 3-7 1-4 0-0	FT M-A 3-4 1-2 1-2 10-11 0-0 0-0	Re OR 2 1 2 0 0 1	bou DR 6 9 3 3 1 2	nds тот 8 10 5 3 1 3	Fc PF 1 2 0 2 1	Duls FD 2 3 3 8 0 0	TP 6 9 6 33 5 0	<b>AS</b> 1 2 1 5 0 0	TO 1 3 0 1 1 0	ical ST 0 1 2 0 0	Foul BS 0 0 1 0 0	0 BA 0 0 1 0 0 0 0 0	+/- 12 -3 11 2 5 14	3PT% FT% Deac Shoot 1 <sup>st</sup> FG% 3PT% FT% 2 <sup>nd</sup> FG% 3PT% FT%	8-29 8-11 I Ball Reb 5-14 1-6 7-8 5-15 0-5 4-5	27.6 72.7 ounds: 2 eriod 35.7 16.7 87.5 33.3 0.0 80 52.9 57.1
0000 14 25 20 22 24 44 1	-73 Name McKenna Warnock Monika Czinano Kate Martin Catlin Clark Gabbie Marshall Addison O'Grady Moly Davis	C G G	Min 29:26 29:20 31:43 30:46 18:55 09:49 24:05	Cord: 4- FG M-A 1-5 4-7 2-6 10-18 2-5 0-1 3-5	3P M-A 1-4 0-0 1-3 3-7 1-4 0-0 1-2	FT M-A 3-4 1-2 1-2 10-11 0-0 0-0 0-0	Re or 2 1 2 0 0 1 0	bou DR 6 9 3 3 1 2 1	nds <u>TOT</u> 8 10 5 3 1 3 1 3 1	Fr PF 1 2 0 2 1 1 0	Duls FD 2 3 3 8 0 0 2	<b>TP</b> 6 9 6 33 5 0 7	<b>AS</b> 1 2 1 5 0 2	TO 1 3 0 1 1 0 0	<b>ST</b> 0 0 1 2 0 0 1	Foul BS 0 0 0 1 0 0 0	0 BA 0 0 1 0 0 0 0 0 0	+/- 12 -3 11 2 5 14 10	3P1% FT% Deac Shoot 1 <sup>st</sup> FG% 3PT% FT% 2 <sup>nd</sup> FG% 3PT% FT%	8-29 8-11 I Ball Reb 5-14 1-6 7-8 5-15 0-5 4-5 9-17 4-7 1-2	27.6 72.7 ounds: 2 eriod 35.7 16.7 87.5 33.3 0.0 80 52.9 57.1 50
0000 14 25 20 22 24 44 1 3	-73 Name McKenna Warnock Monika Czinano Kate Martin Catilin Clark Gabbie Marshall Addison O'Grady Molly Davis Sydney Aftolter	C G G	Min 29:26 29:20 31:43 30:46 18:55 09:49 24:05 09:21	<b>FG</b> <b>M-A</b> 1-5 4-7 2-6 10-18 2-5 0-1 3-5 0-3	3P M-A 1-4 0-0 1-3 3-7 1-4 0-0 1-2 0-2	FT M-A 3-4 1-2 10-11 0-0 0-0 0-0 0-0 0-0	Re 0R 2 1 2 0 0 1 0 0 0	bou DR 6 9 3 3 1 2 1 1	nds <u>TOT</u> 8 10 5 3 1 3 1 1 1	Fc PF 1 2 0 2 1 1 0 1	50015 FD 2 3 3 3 8 0 0 2 0 2 0	TP 6 9 6 33 5 0 7 0	AS 1 2 1 5 0 0 2 0	TO 1 3 0 1 1 0 0 0	ical ST 0 1 2 0 1 0 1 0	<b>Bic</b> <b>Bic</b> <b>Bic</b> <b>Bic</b> <b>Bic</b> <b>Bic</b> <b>Bic</b> <b>Bic</b> <b>Bic</b> <b>Bic</b> <b>Bic</b> <b>Bic</b> <b>Bic</b> <b>Bic</b> <b>Bic</b> <b>Bic</b> <b>Bic</b> <b>Bic</b> <b>Bic</b> <b>Bic</b> <b>Bic</b> <b>Bic</b> <b>Bic</b> <b>Dis</b> <b>Dis</b> <b>Dis</b> <b>Dis</b> <b>Dis</b> <b>Dis</b> <b>Dis</b> <b>Dis</b> <b>Dis</b> <b>Dis</b> <b>Dis</b> <b>Dis</b> <b>Dis</b> <b>Dis</b> <b>Dis</b> <b>Dis</b> <b>Dis</b> <b>Dis</b> <b>Dis</b> <b>Dis</b> <b>Dis</b> <b>Dis</b> <b>Dis</b> <b>Dis</b> <b>Dis</b> <b>Dis</b> <b>Dis</b> <b>Dis</b> <b>Dis</b> <b>Dis</b> <b>Dis</b> <b>Dis</b> <b>Dis</b> <b>Dis</b> <b>Dis</b> <b>Dis</b> <b>Dis</b> <b>Dis</b> <b>Dis</b> <b>Dis</b> <b>Dis</b> <b>Dis</b> <b>Dis</b> <b>Dis</b> <b>Dis</b> <b>Dis</b> <b>Dis</b> <b>Dis</b> <b>Dis</b> <b>Dis</b> <b>Dis</b> <b>Dis</b> <b>Dis</b> <b>Dis</b> <b>Dis</b> <b>Dis</b> <b>Dis</b> <b>Dis</b> <b>Dis</b> <b>Dis</b> <b>Dis</b> <b>Dis</b> <b>Dis</b> <b>Dis</b> <b>Dis</b> <b>Dis</b> <b>Dis</b> <b>Dis</b> <b>Dis</b> <b>Dis</b> <b>Dis</b> <b>Dis</b> <b>Dis</b> <b>Dis</b> <b>Dis</b> <b>Dis</b> <b>Dis</b> <b>Dis</b> <b>Dis</b> <b>Dis</b> <b>Dis</b> <b>Dis</b> <b>Dis</b> <b>Dis</b> <b>Dis</b> <b>Dis</b> <b>Dis</b> <b>Dis</b> <b>Dis</b> <b>Dis</b> <b>Dis</b> <b>Dis</b> <b>Dis</b> <b>Dis</b> <b>Dis</b> <b>Dis</b> <b>Dis</b> <b>Dis</b> <b>Dis</b> <b>Dis</b> <b>Dis</b> <b>Dis</b> <b>Dis</b> <b>Dis</b> <b>Dis</b> <b>Dis</b> <b>Dis</b> <b>Dis</b> <b>Dis</b> <b>Dis</b> <b>Dis</b> <b>Dis</b> <b>Dis</b> <b>Dis</b> <b>Dis</b> <b>Dis</b> <b>Dis</b> <b>Dis</b> <b>Dis</b> <b>Dis</b> <b>Dis</b> <b>Dis</b> <b>Dis</b> <b>Dis</b> <b>Dis</b> <b>Dis</b> <b>Dis</b> <b>Dis</b> <b>Dis</b> <b>Dis</b> <b>Dis</b> <b>Dis</b> <b>Dis</b> <b>Dis</b> <b>Dis</b> <b>Dis</b> <b>Dis</b> <b>Dis</b> <b>Dis</b> <b>Dis</b> <b>Dis</b> <b>Dis</b> <b>Dis</b> <b>Dis</b> <b>Dis</b> <b>Dis</b> <b>Dis</b> <b>Dis</b> <b>Dis</b> <b>Dis</b> <b>Dis</b> <b>Dis</b> <b>Dis</b> <b>Dis</b> <b>Dis</b> <b>Dis</b> <b>Dis</b> <b>Dis</b> <b>Dis</b> <b>Dis</b> <b>Dis</b> <b>Dis</b> <b>Dis</b> <b>Dis</b> <b>Dis</b> <b>Dis</b> <b>Dis</b> <b>Dis</b> <b>Dis</b> <b>Dis</b> <b>Dis</b> <b>Dis</b> <b>Dis</b> <b>Dis</b> <b>Dis</b> <b>Dis</b> <b>Dis</b> <b>Dis</b> <b>Dis</b> <b>Dis</b> <b>Dis</b> <b>Dis</b> <b>Dis</b> <b>Dis</b> <b>Dis</b> <b>Dis</b> <b>Dis</b> <b>Dis</b> <b>Dis</b> <b>Dis</b> <b>Dis</b> <b>Dis</b> <b>Dis</b> <b>Dis</b> <b>Dis</b> <b>Dis</b> <b>Dis</b> <b>Dis</b> <b>Dis</b> <b>Dis</b> <b>Dis</b> <b>Dis</b> <b>Dis</b> <b>Dis</b> <b>Dis</b> <b>Dis</b> <b>Dis</b> <b>Dis</b> <b>Dis</b> <b>Dis</b> <b>Dis</b> <b>Dis</b> <b>Dis</b> <b>Dis</b> <b>Dis</b> <b>Dis</b> <b>Dis</b> <b>Dis</b> <b>Dis</b> <b>Dis</b> <b>Dis</b> <b>Dis</b> <b>Dis</b> <b>Dis</b> <b>Dis</b> <b>Dis</b> <b>Dis</b> <b>Dis</b> <b>Dis</b> <b>Dis</b> <b>Dis</b> <b>Dis</b> <b>Dis</b> <b>Dis</b> <b>Dis</b> <b>Dis</b> <b>Dis</b> <b>Dis</b> <b>Dis</b> <b>Dis</b> <b>Dis</b> <b>Dis</b> <b>Dis</b> <b>Dis</b> <b>Dis</b> <b>Dis</b> <b>Dis</b> <b>Dis</b> <b>Dis</b> <b>Dis</b> <b>Dis</b> <b>Dis</b> <b>Dis</b> <b>Dis</b> <b>Dis</b> <b>Dis</b> <b>Dis</b> <b>Dis</b> <b>Dis</b> <b>Dis</b> <b>Dis</b> <b>Dis</b> <b>Dis</b> <b>Dis</b> <b>Dis</b> <b>Dis</b> <b>Dis</b> <b>Dis</b> <b>Dis</b> <b>D</b>	0 BA 0 0 1 0 0 0 0 0 0 0 0	+/- 12 -3 11 2 5 14 10 3	3PT% FT% Deac Shoot 1st FG% 3PT% FT% 2 <sup>nd</sup> FG% 3PT% FT% 3 <sup>nd</sup> FG%	8-29 8-11 Ball Reb 5-14 1-6 7-8 5-15 0-5 4-5 9-17 4-7 1-2 5-11	27.6 72.7 ounds: 2 eriod 35.7 16.7 87.5 33.3 0.0 80 52.9 57.1 50 45.5
0wa 14 25 20 22 24 44 1 3 2 45	- 73 Name McKenna Warnock Monika (Zzinano Kate Marin Catilin Clark Gabbie Marshall Addison O'Grady Moly Davis Sydney Atfolter Taylor McCabe Hannah Stuelke	C G G	Min 29:26 29:20 31:43 30:46 18:55 09:49 24:05 09:21 05:10	Cord: 4- FG M-A 1-5 4-7 2-6 10-18 2-5 0-1 3-5 0-3 0-2	3P M-A 1-4 0-0 1-3 3-7 1-4 0-0 1-2 0-2 0-1	FT M-A 3-4 1-2 1-2 10-11 0-0 0-0 0-0 0-0 0-0 0-0 0-0	Re or 2 1 2 0 0 1 0 0 1 0 0 0 0	bou <u>DR</u> 6 9 3 1 2 1 1 1 1	nds TOT 8 10 5 3 1 3 1 1 1 1 1	Fc PF 1 2 0 2 1 1 0 1 0 1 0	50015 FD 2 3 3 3 8 0 0 2 0 0 0	<b>TP</b> 6 9 6 33 5 0 7 0 0 0	AS 1 2 1 5 0 0 2 0 0 0	TO 1 3 0 1 1 1 0 0 0 0	ical ST 0 0 1 2 0 0 1 0 0 1 0 0 1 0 0 1 0 0 1 0 0 0 1 2 0 0 0 0 1 2 0 0 0 0 0 0 0 0 0 0 0 0 0	Foul BIC BS 0 0 0 1 0 0 0 0 0 0 0 0 0 0	00000000000000000000000000000000000000	+/- 12 -3 11 2 5 14 10 3 2	3PT% FT% Deac Shoot 1st FG% 3PT% FT% 3rd FG% 3PT% FT% 4 <sup>th</sup> FG% 3PT%	8-29 8-11 Ball Reb 5-14 1-6 7-8 5-15 0-5 4-5 9-17 4-7 1-2 5-11 2-6	27.6 72.7 ounds: 2 eriod 35.7 16.7 87.5 33.3 0.0 80 52.9 57.1 50 45.5 33.3
owa 14 25 20 22 24 44 1 3 2 45 Tear	-73 Name McKenna Warnock Morika Czinano Kate Martin Catlin Clark Gabbie Marshall Addison O'Grady Molly Davis Sydney Aftoler Taylor McCabe Hannah Stuelke m	C G G	Min 29:26 29:20 31:43 30:46 18:55 09:49 24:05 09:21 05:10	FG M-A 1-5 4-7 2-6 10-18 2-5 0-1 3-5 0-3 0-2 2-5	<b>3P</b> <b>M-A</b> 1-4 0-0 1-3 3-7 1-4 0-0 1-2 0-2 0-1 0-1	FT M-A 3-4 1-2 1-2 10-11 0-0 0-0 0-0 0-0 0-0 0-0 3-4	Re OR 2 1 2 0 0 1 0 0 0 2 2 2	bou DR 6 9 3 3 1 2 1 1 1 2 3	nds TOT 8 10 5 3 1 3 1 1 1 1 4 5	Fc PF 1 2 0 2 1 1 0 1 0 1 0 1	PD 2 3 3 8 0 2 0 2 0 3	TP 6 9 6 33 5 0 7 0 0 7 0 0 7	AS 1 2 1 5 0 0 2 0 0 0 0	TO 1 3 0 1 1 1 0 0 0 0 0 0 0 0	ical ST 0 0 1 2 0 0 1 0 0 1 0 0 0 1 0 0 0 1 0 0 0 1 2 0 0 0 1 2 0 0 0 0 1 2 0 0 0 0 1 2 0 0 0 0 0 0 0 0 0 0 0 0 0	Foul BIC BS 0 0 0 1 0 0 0 0 0 0 0 0 0 0	BA 0 0 1 0 0 0 0 0 0 0 0 1 0	+/- 12 -3 11 2 5 14 10 3 2 -1	3PT% FT% Deac Shoot 1st FG% 3PT% 2nd FG% 3PT% FT% 3rd FG% 3PT% FT%	8-29 8-11 Ball Reb 5-14 1-6 7-8 5-15 0-5 4-5 9-17 4-7 1-2 5-11 2-6 6-8	27.6 72.7 ounds: 2 eriod 35.7 16.7 87.5 33.3 0.0 80 52.9 57.1 50 45.5 33.3 75
0wa 14 25 20 22 24 44 1 3 2 45	-73 Name McKenna Warnock Morika Czinano Kate Martin Catlin Clark Gabbie Marshall Addison O'Grady Molly Davis Sydney Aftoler Taylor McCabe Hannah Stuelke m	C G G	Min 29:26 29:20 31:43 30:46 18:55 09:49 24:05 09:21 05:10	Cord: 4- FG M-A 1-5 4-7 2-6 10-18 2-5 0-1 3-5 0-3 0-2	3P M-A 1-4 0-0 1-3 3-7 1-4 0-0 1-2 0-2 0-1	FT M-A 3-4 1-2 1-2 10-11 0-0 0-0 0-0 0-0 0-0 0-0 0-0	Re 0R 2 1 2 0 0 1 0 0 0 2	bou DR 6 9 3 3 1 2 1 1 2 1 1 2	nds TOT 8 10 5 3 1 3 1 3 1 1 1 1 4	Fc PF 1 2 0 2 1 1 0 1 0 1 0	500155 FD 2 3 3 3 8 0 0 2 0 0 0 0	TP 6 9 6 33 5 0 7 0 7 0 7	AS 1 2 1 5 0 0 2 0 0 0 0 0 1 1	TO 1 3 0 1 1 1 0 0 0 0 0 0 0 0 0 0 0 0 0 0	iical ST 0 0 1 2 0 0 1 2 0 0 1 0 0 0 1 4	Foul Blc BS 0 0 0 1 0 0 0 0 0 0 0 0 0 1 1 0 0 0 0 1 0 0 0 0 0 0 0 0 0 0 0 0 0	0 0 0 0 1 0 0 0 0 0 1 0 2	+/- 12 -3 11 2 5 14 10 3 2	3PT% FT% Deac Shoot 1st FG% 3PT% FT% 3rd FG% 3PT% FT% 4 <sup>th</sup> FG% 3PT%	8-29 8-11 Ball Reb 5-14 1-6 7-8 5-15 0-5 4-5 9-17 4-7 1-2 5-11 2-6	27.6 72.7 ounds: 2 eriod 35.7 16.7 87.5 33.3 0.0 80 52.9 57.1 50 45.5 33.3

	BEL	IOW	Points from	DEI	IOW	-					
Biggest lead	et	th		DEL	1014	Peri	od k	oy Pe	riod	Sco	oring
biggest lead	5 (15, 7:12)	13 (4 <sup>th</sup> 0:39)	Turnovers	5	9		1st	2nd	3rd	4th	TOT
Best Scoring Run	6(1st 7:12)	8(3 <sup>rd</sup> 0:41)	Paint	18	22			-		40	
Lead Changes		4	Second Chance	6	9	BEL	18		21	16	62
Times Tied		7	Fast Breaks	4	13	iow	18	14	23	40	73
Time with Lead	06:46	28:33	Bench	9	14	10 W	10	14	23	10	13

NCAA						11/2	L 27/22	JCon Moda ( 2-23 Wo	n at Center	r, Porti	a and, O						Officia	ls: Lisa	Jones, I	<pre></pre>	uration: 1
IConn - 86		Re	cord: 5-0															_			
			FG	3P	FT			inds	Fo		TP	AS 1	0	ST	Blog		+/-			ng By P	
NO. Name		Min	M-A	M-A	M-A			TOT		FD			-		BS	BA			FG%	10-21	47.6
3 Aaliyah Edwards	F		10-16	0-0	0-0	2	11	13	2		20		2	1	1	0	4		3PT%	0-4	0.0
10 Nika Muhl	G	40:00	1-3	0-1	0-0	0	3	3	2	0	2		6	1	0	0	7		FT%	0-0	0
11 Lou Lopez Senechal	G	32:00	5-12	1-3	0-0	1	4	5	2		11		2	0	1	1	6	-	FG%	7-17	41.2
35 Azzi Fudd	G	40:00	10-19	4-10	0-0	0	3	3	1		24		0	0	0	0	7		3PT%	1-6	16.7
44 Aubrey Griffin	G	22:35	5-6	0-0	0-2	3	3	6	3		10	-	2	2	1	0	-11		FT%	0-0	0
33 Caroline Ducharme		23:47	5-11	3-6	2-4	2	3	5	1		15	-	1	3	2	0	13	3rd I	FG%	12-14	85.7
34 Ayanna Patterson		06:59	2-2	0-0	0-0	1	2	3	2	0	4	-	0	0	0	0	9		3PT%	2-2	100.0
Feam						2	4	6			0		1					1	FT%	0-2	0
lotals .			38-69	8-20	2-6	11	33	44	13	10	86	30	14	7	5	1	7	4th	FG%	9-17	52.9
												Te	chr	ical	Eoul						62.5
																SUN	ONE	1	3PT%	5-8	62.5
														ioui	oui	SUN	ONE		3PT% FT%	5-8 2-4	62.5° 50'
														lioui	i oui	IS::IN	ONE				50
														lioui		SIN	ONE	GM	FT%	2-4	50 55.1
														lioui		IS::IN	ONE	GM	FT% FG%	2-4 38-69	
owa - 79		Re	cord: 5-										-				ONE	GM	FT% FG% 3PT% FT% Dead	2-4 38-69 8-20 2-6 Ball Reb	50 55.1 40.0 33.3 ounds: 2
			FG	3P	F			ound	- 1-	Fouls	ITP	AS	то		Blo	ocks		GM	FT% FG% 3PT% FT% Dead Shooti	2-4 38-69 8-20 2-6 Ball Reb	50 55.1 40.0 33.3 ounds: 2 eriod
NO. Name		Min	FG M-A	3P M-A	M	A (		DR TC	- 1-	FF	TP					DCKS BA	+/-	GM	FT% FG% 3PT% FT% Dead	2-4 38-69 8-20 2-6 Ball Reb	50 55.1 40.0 33.3 ounds: 2 eriod
NO. Name 14 McKenna Warnock	F	Min 32:14	FG M-A 4-14	3P M-A 3-11	M 3	а ( 4	OR I	DR ТС 4 4	PT P	4 3	14	2	2	ST	Blc BS 0	ocks BA	+/-	GM 1 <sup>st</sup>	FT% FG% 3PT% FT% Dead Shooti FG% 3PT%	2-4 38-69 8-20 2-6 Ball Reb 5-13 2-8	50 55.1 40.0 33.3 ounds:2 eriod 38.5 25.0
NO. Name	C	Min 32:14 35:56	FG M-A	3P M-A	M	а ( 4	0R I 0 3	DR TC	IT P	4 3 2 2	14 8	2	2	<b>ST</b>	Blo	BA 2 1	+/- -7 -8	GM 1 <sup>st</sup>	FT% FG% 3PT% FT% Dead Shooti FG%	2-4 38-69 8-20 2-6 Ball Reb ng By P 5-13	50 55.1 40.0 33.3 ounds:2 eriod 38.5 25.0
NO. Name 14 McKenna Warnock		Min 32:14	FG M-A 4-14	3P M-A 3-11	M 3	4 2	0R I 0 3	DR ТС 4 4	IT P	4 3	14 8 20	2	2	ST	Blc BS 0	ocks BA	+/-	GM 1 <sup>st</sup>	FT% FG% 3PT% FT% Dead Shooti FG% 3PT%	2-4 38-69 8-20 2-6 Ball Reb 5-13 2-8	50 55.1 40.0 33.3 ounds: 2 eriod 38.5 25.0 50
NO. Name 14 McKenna Warnock 25 Monika Czinano 20 Kate Martin 22 Caitlin Clark	C G G	Min 32:14 35:56 33:59 40:00	FG M-A 4-14 3-7 7-10 9-24	3P M-A 3-11 0-0 6-6 2-11	M- 3- 2-	4 2 0 7	0 R I 0 3 0 0	DR TO 4 4 4 7 2 2 7 7	от Р - 4 - 4 - 4 - 4 - 4 - 4 - 4 - 4 - 4 - 4	4 3 2 2 0 1 2 5	14 8 20 25	2 1 2 6	2 1 3 3	<b>ST</b> 1 1 2 2	Blc BS 0 0 1	BA 2	+/- -7 -8 -5 -7	GM 1 <sup>st</sup>   2 <sup>nd</sup>	FT% FG% 3PT% FT% Dead Shooti FG% 3PT% FT%	2-4 38-69 8-20 2-6 Ball Reb 5-13 2-8 2-4	50 55.1 40.0 33.3 ounds: 2 eriod 38.5 25.0 50 57.9
NO. Name 14 McKenna Warnock 25 Monika Czinano 20 Kate Martin	G	Min 32:14 35:56 33:59	FG M-A 4-14 3-7 7-10	3P M-A 3-11 0-0 6-6	M- 3- 2- 0-	4 2 0 7	0 R I 0 3 0 0	DR TO 4 4 4 7 2 2	от Р - 4 - 4 - 4 - 4 - 4 - 4 - 4 - 4 - 4 - 4	4 3 2 2 0 1	14 8 20	2 1 2	2 1 3	ST 1 1 2	Blc BS 0 0	0 <b>cks</b> BA 2 1 0	+/- -7 -8 -5	GM 1 <sup>st</sup>	FT% FG% 3PT% FT% Dead Shooti FG% 3PT% FT% FG%	2-4 38-69 8-20 2-6 Ball Reb 5-13 2-8 2-4 11-19	50 55.1 40.0 33.3 ounds: 2 eriod 38.5 25.0 50 57.9 44.4
NO. Name 14 McKenna Warnock 25 Monika Czinano 20 Kate Martin 22 Caitlin Clark	C G G	Min 32:14 35:56 33:59 40:00	FG M-A 4-14 3-7 7-10 9-24	3P M-A 3-11 0-0 6-6 2-11	M- 3- 2- 0- 5-	4 ( 2 ( 7 ( 0 (	0 3 0 0 0	DR TO 4 4 4 7 2 2 7 7	ot P	F FE 4 3 2 2 0 1 2 5 0 1	14 8 20 25	2 1 2 6	2 1 3 3	<b>ST</b> 1 1 2 2	Blc BS 0 0 1	00000000000000000000000000000000000000	+/- -7 -8 -5 -7	GM 1 <sup>st</sup> 1 2 <sup>nd</sup>	FT% FG% 3PT% FT% Dead Shooti FG% 3PT% FG% 3PT%	2-4 38-69 8-20 2-6 Ball Reb 5-13 2-8 2-4 11-19 4-9	50 55.1 40.0 33.3 ounds: 2 eriod 38.5 25.0 50 57.9 44.4 100
NO. Name 14 McKenna Warnock 25 Monika Czinano 20 Kate Martin 22 Caitlin Clark 24 Gabbie Marshall	C G G	Min 32:14 35:56 33:59 40:00 37:21	FG M-A 4-14 3-7 7-10 9-24 4-9	3P M-A 3-11 0-0 6-6 2-11 2-6	M- 3- 2- 0- 5- 0-	A ( 4 2 0 7 0 0	0 0 3 0 0 0 1	DR TO 4 4 4 7 2 2 7 7 2 2	PT P	F FE 4 3 2 2 0 1 2 5 0 1	14 8 20 25 10	2 1 2 6 2	2 1 3 3 0	<b>ST</b> 1 1 2 3	BIC BS 0 0 0 1 0	0cks BA 2 1 0 0	+/- -7 -8 -5 -7 -6	GM 1 <sup>st</sup> 2 <sup>nd</sup> 3 <sup>rd</sup>	FT% FG% 3PT% FT% Dead Shooti FG% 3PT% FG% 3PT% FG% 5PT%	2-4 38-69 8-20 2-6 Ball Reb 5-13 2-8 2-4 11-19 4-9 1-1	50 55.1 40.0 33.3 ounds:2 eriod 38.5 25.0 50 57.9 44.4 100 26.3
25 Monika Czinano 20 Kate Martin 22 Caitlin Clark 24 Gabbie Marshall 1 Molly Davis	C G G	Min 32:14 35:56 33:59 40:00 37:21 06:01	FG M-A 4-14 3-7 7-10 9-24 4-9 0-0	3P M-A 3-11 0-0 6-6 2-11 2-6 0-0	M- 3- 2- 0- 5- 0- 0-	A ( 4 2 0 7 0 0 0 0	0 R I 0 3 0 0 0 1 0 1 0	DR TO 4 4 2 2 7 7 2 2 0 1	PT P	PF FE 4 3 2 2 0 1 2 5 0 1 0 0	14 8 20 25 10 0	2 1 2 6 2 1	2 1 3 0 0	<b>ST</b> 1 1 2 2 3 0	Blc BS 0 0 0 1 0 0	DCKS BA 2 1 0 0 1 0	+/- -7 -8 -5 -7 -6 -2	GM 1 <sup>st</sup> 2 <sup>nd</sup> 3 <sup>rd</sup>	FT% FG% 3PT% FT% Dead Shooti FG% 3PT% FG% 3PT% FT% FT% FG%	2-4 38-69 8-20 2-6 mg By P 5-13 2-8 2-4 11-19 4-9 1-1 5-19	50 55.1 40.0 33.3 ounds: 2 eriod 38.5 25.0 50 57.9 44.4 100 26.3 36.4
NO. Name 14 McKenna Warnock 25 Monika Czinano 20 Kate Martin 22 Caitlin Clark 24 Gabbie Marshall 3 Molly Davis 3 Sydney Affolter	C G G	Min 32:14 35:56 33:59 40:00 37:21 06:01 02:39	FG M-A 4-14 3-7 7-10 9-24 4-9 0-0 0-1	3P M-A 3-11 0-0 6-6 2-11 2-6 0-0 0-1	M+. 2-: 0-: 5-: 0-: 0-: 0-:	A ( 4 2 0 7 0 0 0 0 0	0 R I 0 3 0 0 0 0 1 0 0 0	DR         TO           4         4           4         7           2         2           7         7           2         2           0         1           0         0	DT P	PF         FE           4         3           2         2           0         1           2         5           0         1           0         0           1         0	TP 14 8 20 25 10 0 0	2 1 2 6 2 1 0	2 1 3 0 0 0	ST 1 1 2 2 3 0 0	Blc BS 0 0 0 1 0 0 0 0	<b>BA</b> 2 1 0 0 1 0 1	+/- -7 -8 -5 -7 -6 -2 -1	GM 1 <sup>st</sup> 2 <sup>nd</sup> 3 <sup>rd</sup>	FT% FG% 3PT% FT% Dead Shooti FG% 3PT% FG% 3PT% FG% 3PT% FG% 3PT% FT%	2-4 38-69 8-20 2-6 Ball Reb <b>ng By P</b> 5-13 2-8 2-4 11-19 4-9 1-1 5-19 4-11	50 55.1 40.0 33.3 ounds: 2 eriod 38.5 25.0 50 57.9 44.4 100 26.3 36.4 100
NO. Name 14 McKenna Warnock 25 Monika Czinano 20 Kate Martin 22 Catlin Clark 24 Gabbie Marshall 1 Molly Davis 3 Sydney Affolter 44 Addison O'Grady 45 Hannah Stuelke	C G G	Min 32:14 35:56 33:59 40:00 37:21 06:01 02:39 04:04	FG M-A 4-14 3-7 7-10 9-24 4-9 0-0 0-1 0-1 0-0	3P M-A 3-11 0-0 6-6 2-11 2-6 0-0 0-1 0-0	M+. 3 2-: 0-1 5- 0-1 0-1 0-1 0-1 0-1 0-1	A ( 4 2 0 7 0 0 0 0 0	0 0 3 0 0 0 1 0 0 1 0 1 1 0	DR         TC           4         4           4         7           2         2           7         7           2         2           0         1           0         0           0         0		F         FE           4         3           2         2           0         1           2         5           0         1           0         0           1         0           0         1	TP 14 8 20 25 10 0 0 0 0	2 1 2 6 2 1 0 0	2 1 3 0 0 0 0 0	<b>ST</b> 1 1 2 2 3 0 0 0 0	BIC BS 0 0 0 1 0 0 0 0 0 0 0	000ks BA 2 1 0 0 1 0 1 0 1 0	+/- -7 -8 -5 -7 -6 -2 -1 1	GM   1 <sup>st</sup>   2 <sup>nd</sup>	FT% FG% 3PT% FT% Dead Shooti FG% 3PT% FG% 3PT% FG% 3PT% FG% 3PT% FG% FF%	2-4 38-69 8-20 2-6 Ball Reb 5-13 2-8 2-4 11-19 4-9 1-1 5-19 4-11 2-2 7-16	50 55.1 40.0 33.3 ounds: 2 eriod 38.5 25.0 50 57.9 44.4 100 26.3 36.4 100 43.8
NO. Name 14 McKenna Warnock 25 Monika Czinano 20 Kate Martin 22 Catilti Clark 24 Gabbie Marshall 1 Molly Davis 3 Sydney Alfolter 44 Addison O'Grady 45 Hannah Stuelke Team	C G G	Min 32:14 35:56 33:59 40:00 37:21 06:01 02:39 04:04	FG M-A 4-14 3-7 7-10 9-24 4-9 0-0 0-1 0-1 0-0	3P M-A 3-11 0-0 6-6 2-11 2-6 0-0 0-1 0-0	M+. 3 2-: 0-1 5- 0-1 0-1 0-1 0-1 0-1 0-1	A ( 4 2 0 7 0 0 0 0 0 0 0 0 0 0 0 0 0	0R 0 3 0 0 0 1 0 1 0 1 1	DR         TC           4         4           4         7           2         2           7         7           2         2           0         1           0         0           1         2	PT P	F         FE           4         3           2         2           0         1           2         5           0         1           0         0           1         0           0         1	TP 14 8 20 25 10 0 0 0 2 0 2 0	2 1 2 6 2 1 0 0	2 1 3 0 0 0 0 0 1	<b>ST</b> 1 1 2 2 3 0 0 0 0	BIC BS 0 0 0 1 0 0 0 0 0 0 0	000ks BA 2 1 0 0 1 0 1 0 1 0	+/- -7 -8 -5 -7 -6 -2 -1 1	GM : 1 <sup>st</sup> : 2 <sup>nd</sup> : 3 <sup>rd</sup> :	FT% FG% JPT% Dead Shooti FG% JPT% FG% JPT% FG% JPT% FG% JPT% FG% JPT%	2-4 38-69 8-20 2-6 Ball Reb 5-13 2-8 2-4 11-19 4-9 1-1 5-19 4-11 2-2 7-16 3-8	50 55.1 40.0 33.3 ounds: 2 eriod 38.5 25.0 50 57.9 44.4 100 26.3 36.4 100 43.8 37.5
NO. Name 14 McKenna Warnock 25 Monika Czinano 20 Kate Martin 22 Catilti Clark 24 Gabbie Marshall 1 Molly Davis 3 Sydney Alfolter 44 Addison O'Grady 45 Hannah Stuelke Team	C G G	Min 32:14 35:56 33:59 40:00 37:21 06:01 02:39 04:04	FG M-A 4-14 3-7 7-10 9-24 4-9 0-0 0-1 0-0 1-2	3P M-A 3-11 0-0 6-6 2-11 2-6 0-0 0-1 0-0 0-1 0-0	M- 3- 2- 0+ 5- 0+ 0+ 0+ 0+ 0+ 0+ 0+ 0+	A ( 4 2 0 7 0 0 0 0 0 0 0 0 0 0 0 0 0	0R 0 3 0 0 0 1 0 1 0 1 1	DR TC 4 4 7 7 2 2 7 7 2 2 0 1 0 0 0 0 1 2 2 3	PT P	F         FE           4         3           2         2           0         1           2         5           0         1           0         0           1         0           1         0	TP 14 8 20 25 10 0 0 0 2 0 2 0	2 1 2 6 2 1 0 0 1 15	2 1 3 0 0 0 0 1 1 1	<b>ST</b> 1 1 2 2 3 0 0 0 0 0 0 9	Blc BS 0 0 0 1 0 0 0 0 0 0 0	BA 2 1 0 1 0 1 0 1 0 1 0 5	+/- -7 -8 -5 -7 -6 -2 -1 1 0 -7	GM 1 <sup>st</sup> 2 <sup>nd</sup> 3 <sup>rd</sup>	FT% FG% BP7% FT% Dead Shooti FG% BP7% FG% BP7% FG% BP7% FG% BP7% FG% BP7% FT%	2-4 38-69 8-20 2-6 Ball Reb <b>ng By P</b> 5-13 2-8 2-4 11-19 4-9 1-1 5-19 4-1 5-19 4-2 7-16 3-8 5-6	50 55.1 40.0 33.3 ounds:2 eriod 38.5 25.0 57.9 44.4 100 26.3 36.4 100 26.3 36.4 36.4 100 26.3 36.4 36.4 100 26.3 36.4 36.5 100 26.3 36.4 100 26.3 36.4 100 26.3 36.4 100 26.3 36.4 100 26.3 36.4 100 26.3 36.4 100 26.3 3 36.4 100 26.3 3 36.4 100 26.3 3 36.4 100 26.3 3 36.4 100 26.3 3 36.4 100 26.3 3 36.4 100 26.3 3 36.4 100 26.3 3 36.4 100 26.3 3 36.4 100 26.3 3 36.4 100 26.3 3 36.4 3 36.5 3 5 5 5 5 5 5 5 5 5 5 5 5 5 5 5 5 5 5
NO. Name 14 McKenna Warnock 25 Monika Czinano 20 Kate Martin 22 Caitlin Clark 24 Gabbie Marshall 1 Molly Davis 3 Sydney Affolter 44 Addison O'Grady	C G G	Min 32:14 35:56 33:59 40:00 37:21 06:01 02:39 04:04	FG M-A 4-14 3-7 7-10 9-24 4-9 0-0 0-1 0-0 1-2	3P M-A 3-11 0-0 6-6 2-11 2-6 0-0 0-1 0-0 0-1 0-0	M- 3- 2- 0+ 5- 0+ 0+ 0+ 0+ 0+ 0+ 0+ 0+	A ( 4 2 0 7 0 0 0 0 0 0 0 0 0 0 0 0 0	0R 0 3 0 0 0 1 0 1 0 1 1	DR TC 4 4 7 7 2 2 7 7 2 2 0 1 0 0 0 0 1 2 2 3	PT P	F         FE           4         3           2         2           0         1           2         5           0         1           0         0           1         0           1         0	TP 14 8 20 25 10 0 0 0 2 0 2 0	2 1 2 6 2 1 0 0 1 15	2 1 3 0 0 0 0 1 1 1	<b>ST</b> 1 1 2 2 3 0 0 0 0 0 0 9	Blc BS 0 0 0 1 0 0 0 0 0 0 0	BA 2 1 0 1 0 1 0 1 0 0	+/- -7 -8 -5 -7 -6 -2 -1 1 0 -7	GM 1 <sup>st</sup> 1 2 <sup>nd</sup> 3 <sup>rd</sup> 4 <sup>th</sup>	FT% FG% JPT% Dead Shooti FG% JPT% FG% JPT% FG% JPT% FG% JPT% FG% JPT%	2-4 38-69 8-20 2-6 Ball Reb 5-13 2-8 2-4 11-19 4-9 1-1 5-19 4-11 2-2 7-16 3-8	50 55.1 40.0 33.3 ounds: 2 eriod 38.5 25.0 50 57.9 44.4 100 26.3 36.4 100 43.8 37.5

	UConn	lowa		-							
			Points from	UConn	lowa	Perio	d by	Peri	iod S	Scor	ring
	- ( - )		Turnovers	12	21	1	1st	2nd	3rd	4th	TOT
Best Scoring Run	13(4 <sup>th</sup> 3:42)	9(4 <sup>th</sup> 7:14)	Paint	30	22						
Lead Changes		7	Second Chance	15	5	UConn	20	15	26	25	86
Times Tied	6	0	Fast Breaks	7	16	1		27	16	00	79
Time with Lead	17:31	19:38	Bench	19	2	lowa	14	21	10	22	79

6%

owa -	- 73		Re	cord: 5-1	_																
				FG	3P	FT		bou		Fo		ΤР	AS	то	ST	-	ocks	+/-		ng By P	
	. Name		Min	M-A	M-A	M-A		DR			FD	_			-	BS	BA		1 <sup>st</sup> FG%	7-16	43.8
14	McKenna Warnock	F		5-9	2-4	0-0	0	2	2	2	2	12	1	2	0	0	0	20	3PT%	3-8	37.5
25	Monika Czinano	С	33:43	7-11	0-0	3-3	0	7	7	3	2	17	2	4	0	0	1	10	FT%	2-2	100
20	Kate Martin	G	33:57	2-5	0-1	0-0	3	3	6	2	0	4	4	1	1	0	1	19	2 <sup>nd</sup> FG%	11-18	61.1
22	Caitlin Clark	G	35:23	12-23	2-8	2-3	0	9	9	3	3	28	8	0	0	2	0	19	3PT%	2-5	40.0
24		G	34:06	3-7	1-3	0-0	0	2	2	2	4	7	1	1	4	1	0	13	FT%	1-1	100
1	Molly Davis		12:34	1-2	1-2	0-0	0	1	1	2	1	3	1	1	0	2	0	-7	3rd FG%	5-16	31.3
44	Addison O'Grady		06:17	1-2	0-0	0-0	1	1	2	0	0	2	0	0	1	0	1	4	3PT%	0-3	0.0
3	Sydney Affolter		04:00	0-2	0-1	0-0	1	1	2	0	0	0	1	0	0	0	0	-2	FT%	0-0	0
45	Hannah Stuelke		05:46	0-3	0-0	0-0	0	0	0	0	1	0	0	0	0	0	1	-6	4th FG%	8-14	57.1
Tean	m						0	4	4			0		0					3PT%	1-3	33.3
Tota	IS			31-64	6-19	5-6	5	30	35	14	13	73	18	9	6	5	4	14	FT%	2-3	66.7
													т	echr	nical	Fou	ls::N		GM FG% 3PT% FT%	31-64 6-19 5-6 Ball Reb	48.4 31.6 83.3
Drego	on St 59		Rec	cord: 4-1		FT	P	abo		Fo	ule		1				-		GM FG% 3PT% FT% Dead	31-64 6-19 5-6 Ball Reb	48.4 31.6 83.3 ounds:
	on St 59			cord: 4-1 FG M-A	3P M-A	FT M-A			unds	Fo		ТР	1		ST		Is::N		GM FG% 3PT% FT% Dead	31-64 6-19 5-6 Ball Rebi	48.4 31.6 83.3 bunds:
NO.		C	Rec Min 30:25	FG	3P				unds	-		TP 5	1			Blo	cks	ONE	GM FG% 3PT% FT% Dead Shooti	31-64 6-19 5-6 Ball Reb	48.4 31.6 83.3 bunds: eriod 37.5
NO.	on St 59 Name	CG	Min	FG M-A	3P M-A	M-A	OR	DR	unds TOT	PF	FD		<b>AS</b> 2	то 3	<b>ST</b>	Blo BS	CKS BA	ONE	GM FG% 3PT% FT% Dead Shooti 1 <sup>st</sup> FG%	31-64 6-19 5-6 Ball Reb ng By P 6-16	48.4 31.6 83.3 bunds: eriod 37.5 50.0
NO. 12	on St 59 . <b>Name</b> Jelena Mitrovic		Min 30:25	FG M-A 2-8	3P M-A 1-1	M-A 0-0	<b>о</b> в 3	DR 11	unds TOT 14	PF 3	FD 1	5	AS	то	ST	Blo BS 2	BA 0	+/- -7	GM FG% 3PT% FT% Dead Shooti 1 <sup>st</sup> FG% 3PT%	31-64 6-19 5-6 Ball Reb ng By P 6-16 3-6	48.4 31.6 83.3 bunds: 1 eriod 37.5 50.0 100
NO. 12 0	on St 59 Name Jelena Mitrovic Shalexxus Aaron	G	Min 30:25 30:48	FG M-A 2-8 6-8	3P M-A 1-1 3-4	M-A 0-0 2-2	оя 3 2	DR 11 1	unds TOT 14 3	PF 3 0	FD 1 2	5 17	<b>AS</b> 2 0	<b>TO</b> 3 0	<b>ST</b> 0	Blo BS 2	ocks BA 0	+/- -7 -13	GM FG% 3PT% FT% Dead Shooti 1 <sup>st</sup> FG% 3PT% FT%	31-64 6-19 5-6 Ball Reb <b>ng By P</b> 6-16 3-6 1-1	48.4 31.6 83.3 bunds: ariod 37.5 50.0 100 40.0
NO. 12 0 1	on St 59 Name Jelena Mitrovic Shalexxus Aaron Bendu Yeaney	G	Min 30:25 30:48 31:34	FG M-A 2-8 6-8 4-16	3P M-A 1-1 3-4 0-4	M-A 0-0 2-2 1-1	0R 3 2 0	DR 11 1 2	<b>Inds</b> TOT 14 3 2	PF 3 0 2	FD 1 2 2	5 17 9	<b>AS</b> 2 0 2	<b>TO</b> 3 0 3	<b>ST</b> 0 1	Blo BS 2 0 0	<b>Cks</b> BA 0 0	+/- -7 -13 -9	GM FG% 3PT% FT% Dead Shooti 1 <sup>st</sup> FG% 3PT% FT% 2 <sup>nd</sup> FG%	31-64 6-19 5-6 Ball Reb 6-16 3-6 1-1 8-20	48.4 31.6 83.3 bunds: eriod 37.5 50.0 100 40.0 60.0
NO. 12 0 1 11	n St 59 Name Jelena Mitrovic Shalexxus Aaron Bendu Yeaney AJ Marotte	G G G	Min 30:25 30:48 31:34 21:42	FG M-A 2-8 6-8 4-16 1-4	3P M-A 1-1 3-4 0-4 0-1	M-A 0-0 2-2 1-1 0-0	0R 3 2 0 2	DR 11 1 2 3	<b>Inds</b> TOT 14 3 2 5	PF 3 0 2 0	FD 1 2 2 0	5 17 9 2	AS 2 0 2 0	<b>TO</b> 3 0 3 2	<b>ST</b> 0 1 0	Blo BS 2 0 0 0	0 0 0 1 0	+/- -7 -13 -9 -14	GM FG% 3PT% FT% Dead Shooti 1 <sup>st</sup> FG% 3PT% FT% 2 <sup>nd</sup> FG% 3PT%	31-64 6-19 5-6 Ball Rebu 6-16 3-6 1-1 8-20 3-5	48.4 31.6 83.3 bunds: 1
NO. 12 0 1 11 22	n St 59 Name Jelena Mitrovic Shalexxus Aaron Bendu Yeaney AJ Marotte Talia von Celhoffen	G G G	Min 30:25 30:48 31:34 21:42 36:59	FG M-A 2-8 6-8 4-16 1-4 7-16	3P M-A 1-1 3-4 0-4 0-1 2-4	M-A 0-0 2-2 1-1 0-0 6-7	0R 3 2 0 2 0	DR 11 2 3 6	<b>Inds</b> TOT 14 3 2 5 6	PF 3 0 2 0 3	FD 1 2 2 0 5	5 17 9 2 22	AS 2 0 2 0 3	<b>TO</b> 3 0 3 2 1	<b>ST</b> 0 1 0 1	Blo BS 2 0 0 0 2	0 0 1 0 3	+/- -7 -13 -9 -14 -15	GM FG% 3PT% FT% Dead 1st FG% 3PT% FT% 2nd FG% 3PT% FT%	31-64 6-19 5-6 Ball Reb 6-16 3-6 1-1 8-20 3-5 2-2	48.4 31.6 83.3 bunds: ariod 37.5 50.0 100 40.0 60.0 100 26.7
NO. 12 0 11 22 4 15	on St 59 Name Jelena Mitrovic Shalexxus Aaron Bendu Yeaney AJ Marotte Talia von Oelhoffen Noelle Mannen	G G G	Min 30:25 30:48 31:34 21:42 36:59 30:59	FG M-A 2-8 6-8 4-16 1-4 7-16 0-5	3P M-A 1-1 3-4 0-4 0-1 2-4 0-3	M-A 0-0 2-2 1-1 0-0 6-7 0-0	0R 3 2 0 2 0 0 0	DR 11 2 3 6 1	<b>Inds</b> TOT 14 3 2 5 6 1	PF 3 0 2 0 3 2	FD 1 2 2 0 5 4	5 17 9 2 22 0	AS 2 0 2 0 3 1	<b>TO</b> 3 0 3 2 1 0	<b>ST</b> 0 1 0 1 3	Blo BS 2 0 0 0 2 0 2	Cks BA 0 0 1 0 3 1	+/- -7 -13 -9 -14 -15 -5	GM FG% 3PT% FT% Dead 1st FG% 3PT% FT% 2nd FG% 3PT% FT% 3rd FG%	31-64 6-19 5-6 Ball Rebu 6-16 3-6 1-1 8-20 3-5 2-2 4-15	48.4 31.6 83.3 bunds: <b>briod</b> 37.5 50.0 100 40.0 60.0 100
NO. 12 0 11 22 4 15	Name Jelena Mitrovic Shalexxus Aaron Bendu Yeaney AJ Marotte Talia von Oelhoffen Noelle Mannen Raegan Beers Lily Hansford	G G G	Min 30:25 30:48 31:34 21:42 36:59 30:59 16:22	FG M-A 2-8 6-8 4-16 1-4 7-16 0-5 2-5	3P M-A 1-1 3-4 0-4 0-1 2-4 0-3 0-0	M-A 0-0 2-2 1-1 0-0 6-7 0-0 0-0	0R 3 2 0 2 0 0 0 1	DR 11 2 3 6 1 1	<b>Inds</b> <b>TOT</b> 14 3 2 5 6 1 2	PF 3 0 2 0 3 2 3	FD 1 2 2 0 5 4 0	5 17 9 2 22 0 4	AS 2 0 2 0 3 1 1	<b>TO</b> 3 0 3 2 1 0 4	ST 0 1 1 3 0	Blo BS 2 0 0 2 0 2 0 0 2 0	Cks BA 0 1 0 3 1 0	+/- -7 -13 -9 -14 -15 -5 -2	GM FG% 3PT% FT% Dead Shooti 1 <sup>st</sup> FG% 3PT% FT% 2 <sup>nd</sup> FG% 3 <sup>rd</sup> FG% 3PT% FT%	31-64 6-19 5-6 Ball Reb 6-16 3-6 1-1 8-20 3-5 2-2 4-15 0-4 1-1	48.4 31.6 83.3 bunds: ariod 37.5 50.0 100 40.0 60.0 100 26.7 0.0 100
NO. 12 0 1 11 22 4 15 2	Name Jelena Mitrovic Shalexxus Aaron Bendu Yeaney A J Marotte Talia von Oelhoffen Talia von Oelhoffen Raegan Beers Lily Hansford m	G G G	Min 30:25 30:48 31:34 21:42 36:59 30:59 16:22	FG M-A 2-8 6-8 4-16 1-4 7-16 0-5 2-5	3P M-A 1-1 3-4 0-4 0-1 2-4 0-3 0-0 0-0	M-A 0-0 2-2 1-1 0-0 6-7 0-0 0-0	OR 3 2 0 2 0 0 1 0 1 1 0	DR 11 2 3 6 1 1 0	<b>Inds</b> TOT 14 3 2 5 6 1 2 0	PF 3 0 2 0 3 2 3 0	FD 1 2 2 0 5 4 0	5 17 9 2 22 0 4 0	AS 2 0 2 0 3 1 1	TO 3 0 3 2 1 0 4 0	ST 0 1 1 3 0	Blo BS 2 0 0 2 0 2 0 0 2 0	Cks BA 0 1 0 3 1 0	+/- -7 -13 -9 -14 -15 -5 -2	GM FG% 3PT% FT% Dead Shooti 1st FG% 3PT% FT% 2nd FG% 3PT% FT% 3rd FG% 3PT% FT% 4 <sup>th</sup> FG%	31-64 6-19 5-6 Ball Reb 6-16 3-6 1-1 8-20 3-5 2-2 4-15 0-4 1-1 4-11	48.4 31.6 83.3 ounds: ariod 37.5 50.0 100 40.0 60.0 100 26.7 0.0 100 36.4
NO. 12 0 1 11 22 4 15 2 Tean	Name Jelena Mitrovic Shalexxus Aaron Bendu Yeaney A J Marotte Talia von Oelhoffen Talia von Oelhoffen Raegan Beers Lily Hansford m	G G G	Min 30:25 30:48 31:34 21:42 36:59 30:59 16:22	FG M-A 2-8 6-8 4-16 1-4 7-16 0-5 2-5 0-0	3P M-A 1-1 3-4 0-4 0-1 2-4 0-3 0-0 0-0	M-A 0-0 2-2 1-1 0-0 6-7 0-0 0-0 0-0	OR 3 2 0 2 0 0 1 0 1 1 0	DR 11 2 3 6 1 1 0 3	<b>Inds</b> TOT 14 3 2 5 6 1 2 0 4	PF 3 0 2 0 3 2 3 0	FD 1 2 2 0 5 4 0 0	5 17 9 2 22 0 4 0 0	AS 2 0 2 0 3 1 1 0 9	TO 3 0 3 2 1 0 4 0 1 1 14	ST 0 1 1 3 0 0 5	Blo BS 2 0 0 0 2 0 0 0 0 0 0 4	<b>Cks</b> <b>BA</b> 0 0 1 0 3 1 0 0 5	+/- -7 -13 -9 -14 -15 -5 -2 -5 -2 -5 -14	GM FG% 3PT% FT% Dead Shooti 1 <sup>st</sup> FG% 3PT% FT% 2 <sup>nd</sup> FG% 3 <sup>rd</sup> FG% 3PT% FT%	31-64 6-19 5-6 Ball Reb 6-16 3-6 1-1 8-20 3-5 2-2 4-15 0-4 1-1	48.4 31.6 83.3 bunds: ariod 37.5 50.0 100 40.0 60.0 100 26.7 0.0 100
NO. 12 0 1 11 22 4 15 2 Tean	Name Jelena Mitrovic Shalexxus Aaron Bendu Yeaney A J Marotte Talia von Oelhoffen Talia von Oelhoffen Raegan Beers Lily Hansford m	G G G	Min 30:25 30:48 31:34 21:42 36:59 30:59 16:22	FG M-A 2-8 6-8 4-16 1-4 7-16 0-5 2-5 0-0	3P M-A 1-1 3-4 0-4 0-1 2-4 0-3 0-0 0-0	M-A 0-0 2-2 1-1 0-0 6-7 0-0 0-0 0-0	OR 3 2 0 2 0 0 1 0 1 1 0	DR 11 2 3 6 1 1 0 3	<b>Inds</b> TOT 14 3 2 5 6 1 2 0 4	PF 3 0 2 0 3 2 3 0	FD 1 2 2 0 5 4 0 0	5 17 9 2 22 0 4 0 0	AS 2 0 2 0 3 1 1 0 9	TO 3 0 3 2 1 0 4 0 1 1 14	ST 0 1 1 3 0 0 5	Blo BS 2 0 0 0 2 0 0 0 0 0 0 4	<b>BA</b> 0 0 1 0 3 1 0 0 0	+/- -7 -13 -9 -14 -15 -5 -2 -5 -2 -5 -14	GM FG% 3PT% FT% Dead 1st FG% 3PT% FT% 2 <sup>nd</sup> FG% 3PT% FT% 4 <sup>th</sup> FG% 3PT% FT%	31-64 6-19 5-6 Ball Rebu 6-16 3-6 1-1 8-20 3-5 2-2 4-15 0-4 1-1 4-11 0-2 5-6	48.4 31.6 83.3 37.5 50.0 100 40.0 60.0 100 26.7 0.0 100 100 36.4 0.0 83.3
NO. 12 0 1 11 22 4 15 2 Tean	Name Jelena Mitrovic Shalexxus Aaron Bendu Yeaney A J Marotte Talia von Oelhoffen Talia von Oelhoffen Raegan Beers Lily Hansford m	G G G	Min 30:25 30:48 31:34 21:42 36:59 30:59 16:22	FG M-A 2-8 6-8 4-16 1-4 7-16 0-5 2-5 0-0	3P M-A 1-1 3-4 0-4 0-1 2-4 0-3 0-0 0-0	M-A 0-0 2-2 1-1 0-0 6-7 0-0 0-0 0-0	OR 3 2 0 2 0 0 1 0 1 1 0	DR 11 2 3 6 1 1 0 3	<b>Inds</b> TOT 14 3 2 5 6 1 2 0 4	PF 3 0 2 0 3 2 3 0	FD 1 2 2 0 5 4 0 0	5 17 9 2 22 0 4 0 0	AS 2 0 2 0 3 1 1 0 9	TO 3 0 3 2 1 0 4 0 1 1 14	ST 0 1 1 3 0 0 5	Blo BS 2 0 0 0 2 0 0 0 0 0 0 4	<b>Cks</b> <b>BA</b> 0 0 1 0 3 1 0 0 5	+/- -7 -13 -9 -14 -15 -5 -2 -5 -2 -5 -14	GM FG% 3PT% FT% Dead 1st FG% 3PT% FT% 2nd FG% 3PT% FT% 4 <sup>th</sup> FG% 3PT%	31-64 6-19 5-6 Ball Rebu 6-16 3-6 1-1 8-20 3-5 2-2 4-15 0-4 1-1 4-11 0-2	48.4 31.6 83.3 50005 37.5 50.0 100 40.0 60.0 100 26.7 0.0 100 36.4 0.0

Official Basketball Box Score - Final lowa at Oregon St. Game Time: 5:30 PM Game Duration: 1:45 Attendance: 2.299

	lowa	OSU									
			Points from	lowa	OSU	Perio	od b	V Do	riod	Sec	oring
Biggest lead	17 (4 <sup>th</sup> 0:35)	0 (1 <sup>st</sup> 10:00)	Turnovers	12	8						TOT
Best Scoring Run	9(1 <sup>st</sup> 6:51)	6(1 <sup>st</sup> 5:35)	Paint	32	24			-			-
Lead Changes	(	)	Second Chance	5	6	lowa	19	25	10	19	73
Times Tied	ę	5	Fast Breaks	12	0	osu	16	21	9	13	59
Time with Lead	37:19	00:00	Bench	5	4	030	10	21	9	13	39

#### **@IOWAWBB BIOS**

#### 28 NCAA Tournaments • 8 Sweet Sixteens • 4 Elite Eights • 1993 NCAA Final Four • 14 Big Ten Titles

### **Molly Davis**



#### Guard • 5-7 • Senior Midland, Mich. H.H. Dow/Central Michigan

- Transfer from Central Michigan
  Earned Second Team All-MAC honors
  Led team with an 18.6 points per game scoring average
- Ranks first in Central Michigan history with a 17.7 points per game average; 11th in points (1,434); seventh in assists (346); sixth in career free throw percentage (.794); eighth in career 3-pointers (187) • Scored in double figures in 20 games

#### In 2022-23

 Had 2 blocks against Oregon State (11/25) to set new single game high.

#### 2022-23 Game-by-Game

				Tota	al	3-Pointe	ers	Free t	hrows	1	Rebo	und	5							
Opponent	Date	GS	MIN	FG-FGA	PCT	3FG-3FGA	PCT	FT-FTA	PCT	OFF	DEF	тот	AVG	PF	Α	то	BLK	STL	PTS	AVG
Southern U.	11/07/2022		23:34	3-5	.600	1-3	.333	0-0	.000	0	3	3	3.0	2	4	3	0	0	7	7.0
Evansville	11/10/2022		24:16	2-5	.400	0-1	.000	1-1	1.000	1	6	7	5.0	0	5	5	1	2	5	6.0
at Drake	11/13/2022		28:53	1-4	.250	0-0	.000	2-4	.500	2	2	4	4.7	1	3	2	0	3	4	5.3
at Kansas St.	11/17/2022		22:43	2-4	.500	1-3	.333	4-4	1.000	1	0	1	3.8	1	0	3	0	1	9	6.3
Belmont	11/20/2022		24:05	3-5	.600	1-2	.500	0-0	.000	0	1	1	3.2	0	2	0	0	1	7	6.4
vs Oregon St.	11/25/2022		12:34	1-2	.500	1-2	.500	0-0	.000	0	1	1	2.8	2	1	1	2	0	3	5.8
vs UConn	11/27/2022		06:01	0-0	.000	0-0	.000	0-0	.000	1	0	1	2.6	0	1	0	0	0	0	5.0
Totals		0	142:06	12-25	.480	4-11	.364	7-9	.778	5	13	18	2.6	6	16	14	3	7	35	5.0

#### **Player Averages**

	Games Played	Minutes/ game	Points/ game	FG Pct	3FG Pct	FT Pct	Rebounds/ game	Assists/ game	Turnovers/ game	Assist/Turnover ratio	Steals/ game	Blocks/ game
[	7	20.3	5.0	48.0	36.4	77.8	2.6	2.3	2.0	1.1	1.0	0.4

#### Single Come Highe

Single Game Highs		
Statistic	Value	
Points	33	vs Ohio 03/12/21
Rebounds	10	vs Dayton 11/21/19, at Ohio 01/02/21
Assists	12	at Buffalo 12/29/21
Steals	5	vs Iowa 03/21/21, at Northeastern 11/26/21
Blocks	2	vs Oregon St. 11/25/22
FG Made	12	at Akron 01/23/21
FG Attempts	28	at Toledo 01/12/22
3FG Made	6	at Buffalo 01/29/20, at Akron 01/23/21
3FG Attempts	14	at Green Bay 12/20/21
FT Made	12	vs NIU 03/10/21
FT Attempts	14	vs NIU 03/10/21

				Field Go	als	3-Poir	nt	F-Thro	ws		Rebo	unds							Scol	ring
SEASON	TEAM	GP-GS	MIN/AVG	FG-FGA	FG%	3FG-3FGA	3FG%	FT-FTA	FT%	OFF	DEF	тот	AVG	PF-FO	Α	то	BLK	STL	PTS	AVG
2019-20	CMU	30-30	1089/36.3	155-317	.489	60-152	.395	60-84	.714	18	110	128	4.3	83-2	133	106	4	40	430	14.3
2020-21	CMU	27-27	1022/37.9	195-398	.490	76-200	.380	96-116	.828	28	98	126	4.7	74-1	101	95	8	45	562	20.8
2021-22	CMU	24-24	862/35.9	150-378	.397	52-186	.280	94-115	.817	18	72	90	3.8	58-4	112	97	7	30	446	18.6
2022-23	lowa	7-0	142/20.3	12-25	.480	4-11	.364	7-9	.778	5	13	18	2.6	6-0	16	14	3	7	35	5.0
TOTAL FO	R Iowa	7-0	142/20.3	12-25	.480	4-11	.364	7-9	.778	5	13	18	2.6	6-0	16	14	3	7	35	5.0
тоти	AL .	88-81	3115/35.4	512-1118	.458	192-549	.350	257-324	.793	69	293	362	4.1	221-7	362	312	22	122	1473	16.7



#### **@IOWAWBB BIOS**

#### 28 NCAA Tournaments • 8 Sweet Sixteens • 4 Elite Eights • 1993 NCAA Final Four • 14 Big Ten Titles

#### Taylor McCabe



#### Guard • 5-9 • Freshman Fremont, Neb. Fremont

- 2022 Nebraska Gatorade Player of the Year and Nebraska Coaches Association Player of the Year
- Ranked No. 88 recruit nationally by ESPN in 2022 - the only ranked Nebraska player
   Accumulated over 2000 career points - the
- Accumulated over 2000 career points the first Nebraska Class A guard to achieve the feat
- Played for All Iowa Attack (2020-21) under Dickson Jensen, winning the 2021 Nike Nationals Tournament and earned second-team honors

#### 2022-23 Game-by-Game

				Tota	al	3-Pointe	ers	Free th	rows	I	Rebo	ounds	5							
Opponent	Date	GS	MIN	FG-FGA	PCT	3FG-3FGA	РСТ	FT-FTA	PCT	OFF	DEF	тот	AVG	PF	Α	то	BLK	STL	PTS	AVG
Southern U.	11/07/2022		14:13	3-8	.375	3-8	.375	0-0	.000	0	1	1	1.0	1	1	1	0	0	9	9.0
Evansville	11/10/2022		15:53	2-4	.500	2-3	.667	0-0	.000	1	1	2	1.5	2	1	1	0	0	6	7.5
Belmont	11/20/2022		05:10	0-2	.000	0-1	.000	0-0	.000	0	1	1	1.3	0	0	0	0	0	0	5.0
Totals		0	35:16	5-14	.357	5-12	.417	0-0	.000	1	3	4	1.3	3	2	2	0	0	15	5.0

#### **Player Averages**

. iayei	Averages										
Games Played	Minutes/ game	Points/ game	FG Pct	3FG Pct	FT Pct	Rebounds/ game	Assists/ game	Turnovers/ game	Assist/Turnover ratio	Steals/ game	Blocks/ game
	3 11.8	5.0	35.7	41.7	0.0	1.3	0.7	0.7	1.0	0.0	0.0

#### **Single Game Highs**

Single Guille Inglis		
Statistic	Value	
Points	9	vs Southern U. 11/07/22
Rebounds	2	vs Evansville 11/10/22
Assists	1	vs Southern U. 11/07/22, vs Evansville 11/10/22
FG Made	3	vs Southern U. 11/07/22
FG Attempts	8	vs Southern U. 11/07/22
3FG Made	3	vs Southern U. 11/07/22
3FG Attempts	8	vs Southern U. 11/07/22

				Field G	oals	3-Poii	nt	F-Thr	ows	I	Rebo	unds							Sco	ring
SEASON	TEAM	GP-GS	MIN/AVG	FG-FGA	FG%	3FG-3FGA	3FG%	FT-FTA	FT%	OFF	DEF	ΤΟΤ Α\	/G	PF-FO	Α	то	BLK	STL	PTS	AVG
2022-23	lowa	3-0	35/11.8	5-14	.357	5-12	.417	0-0	.000	1	3	4 1	.3	3-0	2	2	0	0	15	5.0
тоти	4L	3-0	35/11.8	5-14	.357	5-12	.417	0-0	.000	1	3	4 1	.3	3-0	2	2	0	0	15	5.0



**(aIOWAWBB BIOS** 

28 NCAA Tournaments • 8 Sweet Sixteens • 4 Elite Eights • 1993 NCAA Final Four • 14 Big Ten Titles

### **Sydney Affolter**



#### Guard • 5-11 • Sophomore Chicago, Ill. Marist

- Played in 19 games, including eight games with double-digit minutes on the court.
  Made collegiate debut against New Hamp-shire (Nov. 9), tallying four rebounds and
- a block
- Made first NCAA Tournament appearance against Illinois State (March 18), scoring five points and pulling down one rebound
- Named to Iowa's Dean's List

#### 2022-23 Game-by-Game

		-		Tot	al	3-Pointe	ers	Free th	irows		Rebo	und	5							
Opponent	Date	GS	MIN	FG-FGA	PCT	3FG-3FGA	PCT	FT-FTA	PCT	OFF	DEF	тот	AVG	PF	A	то	BLK	STL	PTS	AVG
Southern U.	11/07/2022		09:09	0-1	.000	0-1	.000	4-4	1.000	0	0	0	0.0	1	0	0	0	0	4	4.0
Evansville	11/10/2022		14:24	3-3	1.000	0-0	.000	1-1	1.000	0	4	4	2.0	1	2	1	0	1	7	5.5
at Kansas St.	11/17/2022		09:18	0-2	.000	0-1	.000	0-0	.000	0	1	1	1.7	3	0	0	0	0	0	3.7
Belmont	11/20/2022		09:21	0-3	.000	0-2	.000	0-0	.000	0	1	1	1.5	1	0	0	0	0	0	2.8
vs Oregon St.	11/25/2022		04:00	0-2	.000	0-1	.000	0-0	.000	1	1	2	1.6	0	1	0	0	0	0	2.2
vs UConn	11/27/2022		02:39	0-1	.000	0-1	.000	0-0	.000	0	0	0	1.3	1	0	0	0	0	0	1.8
Totals		0	48:51	3-12	.250	0-6	.000	5-5	1.000	1	7	8	1.3	7	3	1	0	1	11	1.8

#### **Player Averages**

Games Played	Minutes/ game	Points/ game	FG Pct	3FG Pct	FT Pct	Rebounds/ game	Assists/ game	Turnovers/ game	Assist/Turnover ratio	Steals/ game	Blocks/ game
6	8.1	1.8	25.0	0.0	100.0	1.3	0.5	0.2	3.0	0.2	0.0

Sinale	Game	Highs
Jingie	ounic	ingits

Single Game Higr	15	· · · · · · · · · · · · · · · · · · ·
Statistic	Value	
Points	8	vs Southern U. 11/17/21
Rebounds	8	at Wisconsin 02/03/22
Assists	2	at Wisconsin 02/03/22, vs Southern U. 11/17/21, vs Evansville 11/10/22
Steals	2	at Wisconsin 02/03/22, vs Southern U. 11/17/21
Blocks	1	vs New Hampshire 11/09/21, at Minnesota 01/20/22
FG Made	3	vs Samford 11/11/21, vs Evansville 11/10/22
FG Attempts	7	at Wisconsin 02/03/22
3FG Made	1	at Michigan 02/06/22, vs Illinois St. 03/18/22
3FG Attempts	2	at Michigan 02/06/22, vs Belmont 11/20/22
FT Made	4	vs Southern U. 11/17/21, vs Southern U. 11/07/22
FT Attempts	4	vs Southern U. 11/17/21, vs Southern U. 11/07/22

					ioals	3-Poir	nt	F-Th	ows		Rebo	unds	5						Sco	ring
SEASON	TEAM	GP-GS	MIN/AVG	FG-FGA	FG%	3FG-3FGA	3FG%	FT-FTA	FT%	OFF	DEF	тот	AVG	PF-FO	Α	то	BLK	STL	PTS	AVG
2021-22	lowa	19-0	178/9.4	9-38	.237	2-12	.167	11-12	.917	14	33	47	2.5	19-1	8	12	2	5	31	1.6
2022-23	lowa	6-0	49/8.1	3-12	.250	0-6	.000	5-5	1.000	1	7	8	1.3	7-0	3	1	0	1	11	1.8
тоти	AL	25-0	227/9.1	12-50	.240	2-18	.111	16-17	.941	15	40	55	2.2	26-1	11	13	2	6	42	1.7



#### **@IOWAWBB BIOS**

28 NCAA Tournaments • 8 Sweet Sixteens • 4 Elite Eights • 1993 NCAA Final Four • 14 Big Ten Titles

### Kylie Feuerbach



#### Guard • 6-0 • Junior Sycamore, Ill. Sycamore / Iowa State

- Played all 32 games and started two in her first season as a Hawkeye
- Dished out season-high assists (6) in home
- opener against New Hampshire (Nov. 9) Scored season-high points (10) against IIlinois (Jan. 23)
- Pulled down season-high rebounds (5) against Evansville (Jan. 3)
- Made first career start as a Hawkeye at Wisconsin (Feb. 3)
- Pulled down four rebounds and scored seven points against No. 6/5 Michigan (Feb. 27), while shooting 3-for-3 from the field, including a 3-pointer
  Is out for the 2022-23 season with an in-
- jury.

2022-23 Game-by-Game

Single	Game	Highs	

Statistic	Value	
Points	10	vs Illinois 01/23/22
Rebounds	5	vs Evansville 01/02/22
Assists	6	vs New Hampshire 11/09/21
Steals	2	vs Illinois 01/23/22, at Minnesota 01/20/22, vs Minnesota 02/09/22
Blocks	1	6 times
FG Made	4	vs Samford 11/11/21, vs Illinois 01/23/22
FG Attempts	8	vs Samford 11/11/21, vs Illinois 01/23/22, vs Evansville 01/02/22
3FG Made	2	at UNI 11/14/21, vs Illinois 01/23/22
3FG Attempts	5	vs Illinois 01/23/22
FT Made	3	at Minnesota 01/20/22
FT Attempts	4	at Minnesota 01/20/22

	EASON TEAM GP-GS MIN/AV				ioals	3-Poi	nt	F-Thr	ows	R	ebo	unds	5						Sco	ring
SEASON	TEAM	GP-GS	MIN/AVG	FG-FGA	FG%	3FG-3FGA	3FG%	FT-FTA	FT%	OFF [	DEF	тот	AVG	PF-FO	Α	то	BLK	STL	PTS	AVG
2021-22	lowa	32-2	466/14.6	36-85	.424	11-36	.306	25-29	.862	7	35	42	1.3	37-0	31	43	6	15	108	3.4
тот	AL	32-2	466/14.6	36-85	.424	11-36	.306	25-29	.862	7	35	42	1.3	37-0	31	43	6	15	108	3.4



#### **@IOWAWBB BIOS**

28 NCAA Tournaments • 8 Sweet Sixteens • 4 Elite Eights • 1993 NCAA Final Four • 14 Big Ten Titles

### Shateah Wetering



#### Forward • 6-0 • Junior Montezuma, Iowa Montezuma

• Made debut against Southern after being out 2021-22 season.

#### 2022-23 Game-by-Game

				Tota	al	3-Point	ers	Free th	rows		Rebou	unds	5							
Opponent	Date	GS	MIN	FG-FGA	РСТ	3FG-3FGA	PCT	FT-FTA	РСТ	OFF	DEF 1	гот	AVG	PF	A	то	BLK	STL	PTS	AVG
Southern U.	11/07/2022		09:10	1-2	.500	1-2	.500	0-0	.000	1	2	3	3.0	0	3	0	1	1	3	3.0
Evansville	11/10/2022		08:27	0-0	.000	0-0	.000	1-2	.500	1	0	1	2.0	1	0	1	0	1	1	2.0
Totals		0	17:37	1-2	.500	1-2	.500	1-2	.500	2	2	4	2.0	1	3	1	1	2	4	2.0

#### **Player Averages**

Games Played	Minutes/ game	Points/ game	FG Pct	3FG Pct	FT Pct	Rebounds/ game	Assists/ game	Turnovers/ game	Assist/Turnover ratio	Steals/ game	Blocks/ game
2	8.8	2.0	50.0	50.0	50.0	2.0	1.5	0.5	3.0	1.0	0.5

Single	Game	Highs	
--------	------	-------	--

Single Game Inglis		
Statistic	Value	
Points	3	vs Southern U. 11/07/22
Rebounds	3	vs Southern U. 11/07/22
Assists	3	vs Southern U. 11/07/22
Steals	1	vs Southern U. 11/07/22, vs Evansville 11/10/22
Blocks	1	vs Southern U. 11/07/22
FG Made	1	vs Western III. 12/22/20, vs Southern U. 11/07/22
FG Attempts	3	vs Western III. 12/22/20
3FG Made	1	vs Southern U. 11/07/22
3FG Attempts	2	vs Southern U. 11/07/22
FT Made	2	vs Kentucky 03/23/21
FT Attempts	2	vs UNI 11/25/20, vs Kentucky 03/23/21, vs Evansville 11/10/22

				Field G	ioals	3-Poir	nt	F-Thr	ows		Rebo	unds	6						Sco	ring
SEASON 1	ГЕАМ	GP-GS	MIN/AVG	FG-FGA	FG%	3FG-3FGA	3FG%	FT-FTA	FT%	OFF	DEF	тот	AVG	PF-FO	A	то	BLK	STL	PTS	AVG
2020-21	lowa	7-0	21/3.0	1-5	.200	0-2	.000	3-4	.750	1	3	4	0.6	1-0	0	1	0	0	5	0.7
2022-23	lowa	2-0	18/8.8	1-2	.500	1-2	.500	1-2	.500	2	2	4	2.0	1-0	3	1	1	2	4	2.0
ΤΟΤΑ	L	9-0	39/4.3	2-7	.286	1-4	.250	4-6	.667	3	5	8	0.9	2-0	3	2	1	2	9	1.0



#### @IOWAWBB BIOS

28 NCAA Tournaments • 8 Sweet Sixteens • 4 Elite Eights • 1993 NCAA Final Four • 14 Big Ten Titles

### McKenna Warnock



#### Forward • 6-1 • Senior Madison, Wis. Monona Grove

#### In 2021-22

- Started all 27 games she played, missing five due to injury
- Earned second team All-Big Ten Honors by the media and was named an honorable mention by the coaches.
- Led the team in 3-point percentage (42.3), shooting 42-for 102
- Recorded a season best game at Nebraska (Jan. 9), shooting 7-for-9 from 3-point range (77.8 percent), pulled down 10 rebounds, and added two assists and two steals
- Registered two double-doubles this season, tallying 11 in her career
- Pulled down seven or more rebounds in 12 games
- Tied career-high assists (7) against UCF (Dec. 18).
- Tallied career-high points (25) at Penn State (Jan. 25)
- Earned Academic All-Big Ten honors

#### In 2022-23

- 14th most made 3-pointers in school history. (136)
- Ranks 21st all-time on the career rebounds list at Iowa with 584.
- Registered double figures in five games this season.

#### 2022-23 Game-by-Game

				Tota	al	3-Pointe	ers	Free th	nrows	I	Rebo	und	5							
Opponent	Date	GS	MIN	FG-FGA	РСТ	3FG-3FGA	РСТ	FT-FTA	PCT	OFF	DEF	тот	AVG	PF	Α	то	BLK	STL	PTS	AVG
Southern U.	11/07/2022	*	24:24	2-6	.333	1-5	.200	0-0	.000	0	8	8	8.0	0	0	1	1	1	5	5.0
Evansville	11/10/2022	*	21:47	6-7	.857	3-4	.750	0-0	.000	0	8	8	8.0	2	2	1	0	1	15	10.0
at Drake	11/13/2022	*	28:09	4-7	.571	3-5	.600	0-0	.000	0	3	3	6.3	5	2	2	0	3	11	10.3
at Kansas St.	11/17/2022	*	37:21	4-6	.667	1-3	.333	3-3	1.000	1	7	8	6.8	4	2	1	0	1	12	10.8
Belmont	11/20/2022	*	29:26	1-5	.200	1-4	.250	3-4	.750	2	6	8	7.0	1	1	1	0	0	6	9.8
vs Oregon St.	11/25/2022	*	34:14	5-9	.556	2-4	.500	0-0	.000	0	2	2	6.2	2	1	2	0	0	12	10.2
vs UConn	11/27/2022	*	32:14	4-14	.286	3-11	.273	3-4	.750	0	4	4	5.9	4	2	2	0	1	14	10.7
Totals		7	207:35	26-54	.481	14-36	.389	9-11	.818	3	38	41	5.9	18	10	10	1	7	75	10.7

#### Player Averages

Games Played	Minutes/ game	Points/ game	FG Pct	3FG Pct	FT Pct	Rebounds/ game	Assists/ game	Turnovers/ game	Assist/Turnover ratio	Steals/ game	Blocks/ game
7	29.7	10.7	48.1	38.9	81.8	5.9	1.4	1.4	1.0	1.0	0.1

#### Single Game Highs

Statistic	Value	
Points	25	at Penn St. 01/25/22
Rebounds	17	at Northwestern 01/09/21
Assists	7	vs Northwestern 01/28/21, vs UCF 12/18/21
Steals	3	6 times
Blocks	2	5 times
FG Made	10	at Penn St. 01/25/22
FG Attempts	14	vs UConn 11/27/22
3FG Made	7	at Nebraska 01/09/22
3FG Attempts	11	vs UConn 11/27/22
FT Made	8	at Drake 12/02/20
FT Attempts	10	at Drake 12/02/20

				Field G	oals	3-Poi	nt	F-Thro	ws		Rebo	ounds							Sco	ring
SEASON	TEAM	GP-GS	MIN/AVG	FG-FGA	FG%	3FG-3FGA	3FG%	FT-FTA	FT%	OFF	DEF	тот	AVG	PF-FO	Α	то	BLK	STL	PTS	AVG
2019-20	lowa	30-3	566/18.9	79-154	.513	29-66	.439	52-73	.712	19	117	136	4.5	61-0	50	27	8	19	239	8.0
2020-21	lowa	29-29	934/32.2	119-226	.527	51-113	.451	60-75	.800	36	196	232	8.0	64-1	91	59	18	26	349	12.0
2021-22	lowa	27-27	809/30.0	108-211	.512	42-104	.404	39-47	.830	33	142	175	6.5	70-2	76	48	12	35	297	11.0
2022-23	lowa	7-7	208/29.7	26-54	.481	14-36	.389	9-11	.818	3	38	41	5.9	18-1	10	10	1	7	75	10.7
тот	AL	93-66	2516/27.1	332-645	.515	136-319	.426	160-206	.777	91	493	584	6.3	213-4	227	144	39	87	960	10.3



#### **@IOWAWBB BIOS**

#### 28 NCAA Tournaments • 8 Sweet Sixteens • 4 Elite Eights • 1993 NCAA Final Four • 14 Big Ten Titles

### Kate Martin



#### Guard • 6-0 • RS-Senior Edwardsville, Ill. Edwardsville

- Started all 32 games for the Hawkeyes .
- Earned Iowa's Big Ten Sportsmanship • Award
- Scored double digits in nine games last season, averaging 7.2 points per game. Ranked 81st in assist turnover ratio (1.79) Recorded season-high assists (8) in the Big Ten Championship game against Indiana (March 6) • •
- Earned Academic All-Big Ten honors and . was named to Iowa's Dean's List

#### In 2022-23

Set career-high 20 points against UConn (Nov. 27) • going 6-for-6 from behind the arc.

#### 2022-23 Game-by-Game

				Tota	al	3-Point	ers	Free th	rows	I	Rebo	und	5							
Opponent	Date	GS	MIN	FG-FGA	РСТ	3FG-3FGA	PCT	FT-FTA	РСТ	OFF	DEF	тот	AVG	PF	Α	то	BLK	STL	PTS	AVG
Southern U.	11/07/2022	*	22:42	2-4	.500	1-3	.333	0-0	.000	1	3	4	4.0	2	2	1	0	1	5	5.0
Evansville	11/10/2022	*	20:13	2-4	.500	1-2	.500	1-2	.500	0	0	0	2.0	3	1	1	0	0	6	5.5
at Drake	11/13/2022	*	25:59	0-3	.000	0-2	.000	0-0	.000	0	6	6	3.3	3	3	1	0	0	0	3.7
at Kansas St.	11/17/2022	*	23:33	2-5	.400	0-1	.000	0-0	.000	1	5	6	4.0	5	6	2	0	1	4	3.8
Belmont	11/20/2022	*	31:43	2-6	.333	1-3	.333	1-2	.500	2	3	5	4.2	0	1	0	0	1	6	4.2
vs Oregon St.	11/25/2022	*	33:57	2-5	.400	0-1	.000	0-0	.000	3	3	6	4.5	2	4	1	0	1	4	4.2
vs UConn	11/27/2022	*	33:59	7-10	.700	6-6	1.000	0-0	.000	0	2	2	4.1	0	2	3	0	2	20	6.4
Totals		7	192:06	17-37	.459	9-18	.500	2-4	.500	7	22	29	4.1	15	19	9	0	6	45	6.4

#### Player Averages

Games Played	Minutes/ game	Points/ game	FG Pct	3FG Pct	FT Pct	Rebounds/ game	Assists/ game	Turnovers/ game	Assist/Turnover ratio	Steals/ game	Blocks/ game
7	27.4	6.4	45.9	50.0	50.0	4.1	2.7	1.3	2.1	0.9	0.0

#### Single Came Highs

Single Game Higi	15	
Statistic	Value	
Points	20	vs UConn 11/27/22
Rebounds	11	vs Nebraska 03/05/22
Assists	11	vs Penn St. 02/18/21
Steals	4	at Minnesota 01/31/21, vs Purdue 03/10/21
Blocks	3	at Wisconsin 02/03/22, at Michigan 02/06/22, vs Illinois St. 03/18/22
FG Made	7	vs Penn St. 02/18/21, vs UConn 11/27/22
FG Attempts	13	vs Indiana 03/06/22
3FG Made	6	vs UConn 11/27/22
3FG Attempts	6	vs Northwestern 01/28/21, vs Central Mich. 03/21/21, vs UConn 11/27/22
FT Made	6	at UNI 11/17/19
FT Attempts	9	at UNI 11/17/19

				Field G	oals	3-Poir	nt	F-Thro	ows		Rebo	unds							Scor	ring
SEASON	TEAM	GP-GS	MIN/AVG	FG-FGA	FG%	3FG-3FGA	3FG%	FT-FTA	FT%	OFF	DEF	тот	AVG	PF-FO	Α	то	BLK	STL	PTS	AVG
2019-20	lowa	24-0	202/8.4	21-64	.328	4-22	.182	12-16	.750	13	30	43	1.8	18-0	18	16	3	8	58	2.4
2020-21	Iowa	30-30	922/30.7	78-181	.431	28-79	.354	27-32	.844	44	88	132	4.4	67-2	120	48	9	37	211	7.0
2021-22	Iowa	32-32	961/30.0	86-190	.453	20-70	.286	37-50	.740	39	119	158	4.9	78-3	111	62	23	36	229	7.2
2022-23	Iowa	7-7	192/27.4	17-37	.459	9-18	.500	2-4	.500	7	22	29	4.1	15-1	19	9	0	6	45	6.4
тот	AL	93-69	2277/24.5	202-472	.428	61-189	.323	78-102	.765	103	259	362	3.9	178-6	268	135	35	87	543	5.8



#### **@IOWAWBB BIOS**

28 NCAA Tournaments • 8 Sweet Sixteens • 4 Elite Eights • 1993 NCAA Final Four • 14 Big Ten Titles

### **Caitlin Clark**



#### Guard • 6-0 • Junior West Des Moines, Iowa **Dowling Catholic**

\*For full career highlights, see player page in back of notes. '

#### 2022-23 Game-by-Game

				Tota	al	3-Pointe	ers	Free th	rows	I	Rebo	und	s							
Opponent	Date	GS	MIN	FG-FGA	PCT	3FG-3FGA	PCT	FT-FTA	РСТ	OFF	DEF	тот	AVG	PF	Α	то	BLK	STL	PTS	AVG
Southern U.	11/07/2022	*	20:13	6-10	.600	3-6	.500	5-7	.714	0	9	9	9.0	1	1	4	0	1	20	20.0
Evansville	11/10/2022	*	21:50	8-12	.667	2-5	.400	8-9	.889	0	5	5	7.0	1	12	3	0	2	26	23.0
at Drake	11/13/2022	*	42:58	9-28	.321	4-14	.286	6-9	.667	1	4	5	6.3	4	9	4	0	2	28	24.7
at Kansas St.	11/17/2022	*	35:43	6-17	.353	2-7	.286	13-16	.813	0	10	10	7.3	1	7	3	0	1	27	25.3
Belmont	11/20/2022	*	30:46	10-18	.556	3-7	.429	10-11	.909	0	3	3	6.4	2	5	1	1	2	33	26.8
vs Oregon St.	11/25/2022	*	35:23	12-23	.522	2-8	.250	2-3	.667	0	9	9	6.8	3	8	0	2	0	28	27.0
vs UConn	11/27/2022	*	40:00	9-24	.375	2-11	.182	5-7	.714	0	7	7	6.9	2	6	3	1	2	25	26.7
Totals		7	226:53	60-132	.455	18-58	.310	49-62	.790	1	47	48	6.9	14	48	18	4	10	187	26.7

#### **Plaver Averages**

Games Played	Minutes/ game	Points/ game	FG Pct	3FG Pct	FT Pct	Rebounds/ game	Assists/ game	Turnovers/ game	Assist/Turnover ratio	Steals/ game	Blocks/ game
7	32.4	26.7	45.5	31.0	79.0	6.9	6.9	2.6	2.7	1.4	0.6

Statistic	Value	
Points	46	at Michigan 02/06/22
Rebounds	13	vs Western III. 12/22/20, at Minnesota 01/20/22
Assists	18	at Penn St. 01/25/22
Steals	5	at Rutgers 02/24/22
Blocks	3	vs Northwestern 03/04/22
FG Made	18	vs Evansville 01/02/22
FG Attempts	29	at Michigan 02/06/22
3FG Made	9	at Maryland 02/23/21
3FG Attempts	16	at Maryland 02/23/21
FT Made	14	at Purdue 01/13/22
FT Attempts	16	at Purdue 01/13/22, at Kansas St. 11/17/22

- 2022-23 Preseason Wooden Award watch list
- 2022-23 Preseason first team All-Big Ten .
- 28 career double-doubles

- 6 career triple-doubles Top five in the country in points (162), points per game(27.0), free throw attempts (55) and free throws made (44) Has scored 20 or more points in all seven games, surpassing Sabrina Ionescu for most career games scoring 20+ points, 5 rebounds, and 5 assists.
- Broke Bramlage Coliseum record by opponent for most free throw attempts made with 13 against Kansas State .
- Registered a new season-high against Belmont on Nov. 20, scoring 33 points to earn her 12th 30-point performance in her career. .
- Is 6th place for career 3-pointers made with 224. .
- Ranks 6th in all-time scoring with 1,849 career points .

	-			Field Go	bals	3-Poir	nt	F-Thro	ws		Rebo	unds							Scor	ring
SEASON	TEAM	GP-GS	MIN/AVG	FG-FGA	FG%	3FG-3FGA	3FG%	FT-FTA	FT%	OFF	DEF	тот	AVG	PF-FO	Α	то	BLK	STL	PTS	AVG
2020-21	Iowa	30-30	1020/34.0	266-564	.472	116-286	.406	151-176	.858	18	159	177	5.9	69-3	214	144	14	38	799	26.6
2021-22	Iowa	32-32	1147/35.9	286-633	.452	91-274	.332	200-227	.881	14	242	256	8.0	79-0	257	152	20	47	863	27.0
2022-23	lowa	7-7	227/32.4	60-132	.455	18-58	.310	49-62	.790	1	47	48	6.9	14-0	48	18	4	10	187	26.7
тот	AL	69-69	2394/34.7	612-1329	.460	225-618	.364	400-465	.860	33	448	481	7.0	162-3	519	314	38	95	1849	26.8



**@IOWAWBB BIOS** 

28 NCAA Tournaments • 8 Sweet Sixteens • 4 Elite Eights • 1993 NCAA Final Four • 14 Big Ten Titles

#### Jada Gyamfi



Forward • 6-1 • Freshman Johnston, Iowa. Johnston

- 2022 Class 5A Iowa State Champion during se-
- 2022 Class SA Towa State Champion during senior season and was runner-up during junior season at Johnston High School
  Played for All Iowa Attack (2017-2021) under Dickson Jensen, Randy Mauro and Allen Jones, winning three Nike National Championships, two Boo Williams Championships and recorded an undefeated season in 2020

2022-23 Game-by-Game



#### **@IOWAWBB BIOS**

#### 28 NCAA Tournaments • 8 Sweet Sixteens • 4 Elite Eights • 1993 NCAA Final Four • 14 Big Ten Titles

#### **Gabbie Marshall**



#### Guard • 5-10 • Senior Cincinnati, Ohio **Mount Notre Dame**

- •
- Started 30 games in back-to-back seasons Scored in double figures six times and registered three or more assists in 12 ٠ games
- Earned Academic All-Big Ten honors and was named to Iowa's Dean's List.

#### In 2022-23

- Had season-high 10 points againt UConn (No. 27)
- Ranks 12th all-time for career 3-pointers made with 142.

#### 2022-23 Game-by-Game

				Tota	al	3-Point	ers	Free th	rows	I	Rebo	unds	5							
Opponent	Date	GS	MIN	FG-FGA	PCT	3FG-3FGA	PCT	FT-FTA	PCT	OFF	DEF	тот	AVG	PF	Α	то	BLK	STL	PTS	AVG
Southern U.	11/07/2022	*	22:00	3-8	.375	0-5	.000	0-0	.000	0	3	3	3.0	0	1	1	0	0	6	6.0
Evansville	11/10/2022	*	19:31	0-2	.000	0-1	.000	1-2	.500	0	1	1	2.0	2	1	1	0	2	1	3.5
at Drake	11/13/2022	*	40:45	2-9	.222	2-6	.333	0-0	.000	0	2	2	2.0	2	2	0	0	3	6	4.3
at Kansas St.	11/17/2022	*	21:38	2-6	.333	1-4	.250	0-0	.000	0	0	0	1.5	3	1	0	0	0	5	4.5
Belmont	11/20/2022	*	18:55	2-5	.400	1-4	.250	0-0	.000	0	1	1	1.4	1	0	1	0	0	5	4.6
vs Oregon St.	11/25/2022	*	34:06	3-7	.429	1-3	.333	0-0	.000	0	2	2	1.5	2	1	1	1	4	7	5.0
vs UConn	11/27/2022	*	37:21	4-9	.444	2-6	.333	0-0	.000	0	2	2	1.6	0	2	0	0	3	10	5.7
Totals		7	194:16	16-46	.348	7-29	.241	1-2	.500	0	11	11	1.6	10	8	4	1	12	40	5.7

#### **Player Averages**

Games Played	Minutes/ game	Points/ game	FG Pct	3FG Pct	FT Pct	Rebounds/ game	Assists/ game	Turnovers/ game	Assist/Turnover ratio	Steals/ game	Blocks/ game
7	27.8	5.7	34.8	24.1	50.0	1.6	1.1	0.6	2.0	1.7	0.1

Single Game Highs		
Statistic	Value	
Points	27	vs Rutgers 03/11/21
Rebounds	7	vs Rutgers 03/11/21
Assists	6	vs Illinois 12/31/19, vs Rutgers 12/31/20
Steals	6	vs Western III. 12/22/20
Blocks	1	9 times
FG Made	10	vs Rutgers 03/11/21
FG Attempts	15	vs Rutgers 03/11/21
3FG Made	7	vs Rutgers 03/11/21
3FG Attempts	11	vs Rutgers 03/11/21
FT Made	5	at Purdue 01/13/22
FT Attempts	6	at Purdue 01/13/22

				Field G	oals	3-Poir	nt	F-Thr	ows		Rebo	unds							Scor	ring
SEASON	TEAM	GP-GS	MIN/AVG	FG-FGA	FG%	3FG-3FGA	3FG%	FT-FTA	FT%	OFF	DEF	тот	AVG	PF-FO	Α	то	BLK	STL	PTS	AVG
2019-20	lowa	30-1	492/16.4	49-125	.392	34-91	.374	17-24	.708	5	19	24	0.8	28-0	37	19	1	22	149	5.0
2020-21	lowa	30-30	901/30.0	96-212	.453	57-121	.471	24-28	.857	14	48	62	2.1	47-1	58	34	3	57	273	9.1
2021-22	lowa	30-30	951/31.7	67-163	.411	44-112	.393	25-33	.758	10	43	53	1.8	42-0	63	32	4	50	203	6.8
2022-23	lowa	7-7	194/27.8	16-46	.348	7-29	.241	1-2	.500	0	11	11	1.6	10-0	8	4	1	12	40	5.7
тот	AL	97-68	2538/26.2	228-546	.418	142-353	.402	67-87	.770	29	121	150	1.5	127-1	166	89	9	141	665	6.9



#### **@IOWAWBB BIOS**

#### 28 NCAA Tournaments • 8 Sweet Sixteens • 4 Elite Eights • 1993 NCAA Final Four • 14 Big Ten Titles

#### Monika Czinano



#### Forward • 6-3 • 5th Year Watertown, Minn. Watertown-Mayer

\*For full career highlights, see player page in back of notes. \*

- 2022-23 Preseason first taem All-Big Ten
- Preseason Wooden Award Watch List
- Recognized as first Big Ten Player of the Week of the season on Nov. 14
- Has reached double figures in five of six games this season.
- Ranks 20th all-time career rebounds with 587 rebounds.
- 7 career double-doubles
- Ranks fifth in all-time scoring with 1,884 career points.

#### 2022-23 Game-by-Game

				Tota	al	3-Point	ers	Free th	hrows		Rebo	und	5							
Opponent	Date	GS	MIN	FG-FGA	РСТ	3FG-3FGA	РСТ	FT-FTA	PCT	OFF	DEF	тот	AVG	PF	Α	то	BLK	STL	PTS	AVG
Southern U.	11/07/2022	*	20:43	3-4	.750	0-0	.000	4-5	.800	1	3	4	4.0	1	3	3	0	1	10	10.0
Evansville	11/10/2022	*	19:22	10-14	.714	0-0	.000	3-4	.750	3	4	7	5.5	2	0	0	1	1	23	16.5
at Drake	11/13/2022	*	37:13	14-21	.667	0-0	.000	8-14	.571	5	6	11	7.3	0	1	1	1	0	36	23.0
at Kansas St.	11/17/2022	*	31:44	8-11	.727	0-0	.000	2-4	.500	0	3	3	6.3	1	2	0	0	1	18	21.8
Belmont	11/20/2022	*	29:20	4-7	.571	0-0	.000	1-2	.500	1	9	10	7.0	2	2	3	0	0	9	19.2
vs Oregon St.	11/25/2022	*	33:43	7-11	.636	0-0	.000	3-3	1.000	0	7	7	7.0	3	2	4	0	0	17	18.8
vs UConn	11/27/2022	*	35:56	3-7	.429	0-0	.000	2-2	1.000	3	4	7	7.0	2	1	1	0	1	8	17.3
Totals		7	208:01	49-75	.653	0-0	.000	23-34	.676	13	36	49	7.0	11	11	12	2	4	121	17.3

#### **Player Averages**

Game Playe			Points/ game	FG Pct	3FG Pct	FT Pct	Rebounds/ game	Assists/ game	Turnovers/ game	Assist/Turnover ratio	Steals/ game	Blocks/ game
	7	29.7	17.3	65.3	0.0	67.6	7.0	1.6	1.7	0.9	0.6	0.3

Single Game Highs		
Statistic	Value	
Points	38	vs Purdue 03/10/21
Rebounds	17	at Nebraska 12/28/19
Assists	5	vs Purdue 01/18/21, at Iowa St. 12/08/21
Steals	2	5 times
Blocks	4	vs Western III. 12/22/20
FG Made	17	vs Northwestern 01/28/21
FG Attempts	21	at Indiana 03/03/21, at Drake 11/13/22
FT Made	9	vs Nebraska 01/16/22, at Minnesota 01/20/22
FT Attempts	14	at Drake 11/13/22

				Field Go	als	3-Poi	nt	F-Thro	ws		Rebo	unds							Sco	ring
SEASON	TEAM	GP-GS	MIN/AVG	FG-FGA	FG%	3FG-3FGA	3FG%	FT-FTA	FT%	OFF	DEF	тот	AVG	PF-FO	Α	то	BLK	STL	PTS	AVG
2018-19	lowa	34-0	182/5.3	28-51	.549	0-0	.000	10-20	.500	11	19	30	0.9	27-0	5	13	3	5	66	1.9
2019-20	lowa	29-28	812/28.0	201-296	.679	0-0	.000	61-86	.709	50	95	145	5.0	83-6	24	54	16	11	463	16.0
2020-21	lowa	30-30	889/29.6	254-380	.668	0-0	.000	70-103	.680	56	119	175	5.8	92-3	39	61	18	11	578	19.3
2021-22	lowa	31-31	890/28.7	277-408	.679	0-0	.000	102-121	.843	46	145	191	6.2	90-4	32	39	8	9	656	21.2
2022-23	lowa	7-7	208/29.7	49-75	.653	0-0	.000	23-34	.676	13	36	49	7.0	11-0	11	12	2	4	121	17.3
тот/	AL	131-96	2981/22.8	809-1210	.669	0-0	.000	266-364	.731	176	414	590	4.5	303-13	111	179	47	40	1884	14.4

....



#### **@IOWAWBB BIOS**

28 NCAA Tournaments • 8 Sweet Sixteens • 4 Elite Eights • 1993 NCAA Final Four • 14 Big Ten Titles

#### AJ Ediger



#### Forward • 6-2 • Sophomore Hudsonville, Mich. Hamilton

- Played in 14 games
- Made collegiate debut against New Hampshire (Nov. 9), knocking down two free throws
- Made first NCAA Tournament appearance against Illinois State (March 18)
- Scored a season-high six points at Penn State (Jan. 25) and recorded three rebounds against three opponents

#### 2022-23 Game-by-Game

				Tota	al	3-Pointe	ers	Free th	nrows		Rebo	ound	s							
Opponent	Date	GS	MIN	FG-FGA	РСТ	3FG-3FGA	РСТ	FT-FTA	PCT	OFF	DEF	тот	AVG	PF	Α	то	BLK	STL F	νTS	AVG
Southern U.	11/07/2022		04:46	0-0	.000	0-0	.000	2-2	1.000	1	3	4	4.0	1	1	0	0	0	2	2.0
Evansville	11/10/2022		05:47	1-2	.500	0-0	.000	2-3	.667	0	0	0	2.0	1	0	0	0	0	4	3.0
Totals		0	10:33	1-2	.500	0-0	.000	4-5	.800	1	3	4	2.0	2	1	0	0	0	6	3.0

#### Player Averages

i luyer P	weruges										
Games Played	Minutes/ game	Points/ game	FG Pct	3FG Pct	FT Pct	Rebounds/ game	Assists/ game	Turnovers/ game	Assist/Turnover ratio	Steals/ game	Blocks/ game
2	5.3	3.0	50.0	0.0	80.0	2.0	0.5	0.0	1.0	0.0	0.0

Statistic	Value	
Points	6	at Penn St. 01/25/22
Rebounds	4	vs Southern U. 11/07/22
Assists	2	at Nebraska 01/09/22
FG Made	3	at Penn St. 01/25/22
FG Attempts	5	vs Illinois 01/23/22
3FG Attempts	1	vs Samford 11/11/21, vs Illinois 01/23/22
FT Made	2	vs New Hampshire 11/09/21, vs Southern U. 11/07/22, vs Evansville 11/10/22
FT Attempts	3	vs Evansville 11/10/22

				Field G	ioals	3-Poir	nt	F-Thr	ows	F	Rebo	ounds	5						Sco	ring
SEASON	TEAM	GP-GS	MIN/AVG	FG-FGA	FG%	3FG-3FGA	3FG%	FT-FTA	FT%	OFF	DEF	тот	AVG	PF-FO	Α	то	BLK	STL	PTS	AVG
2021-22	lowa	14-0	51/3.7	9-20	.450	0-2	.000	2-2	1.000	4	11	15	1.1	4-0	3	4	0	0	20	1.4
2022-23	lowa	2-0	11/5.3	1-2	.500	0-0	.000	4-5	.800	1	3	4	2.0	2-0	1	0	0	0	6	3.0
ΤΟΤΑ	۱L	16-0	62/3.9	10-22	.455	0-2	.000	6-7	.857	5	14	19	1.2	6-0	4	4	0	0	26	1.6



#### **@IOWAWBB BIOS**

#### 28 NCAA Tournaments • 8 Sweet Sixteens • 4 Elite Eights • 1993 NCAA Final Four • 14 Big Ten Titles

#### Sharon Goodman



#### Center • 6-3 • Junior Lime Springs, Iowa Crestwood

• Made debut against Southern U after being out 2021-22 season due to injury.

#### 2022-23 Game-by-Game

				Tot	al	3-Point	ers	Free t	hrows		Rebo	und	5							
Opponent	Date	GS	MIN	FG-FGA	PCT	3FG-3FGA	PCT	FT-FTA	PCT	OFF	DEF	тот	AVG	PF	A	то	BLK	STL F	тs	AVG
Southern U.	11/07/2022		05:55	1-2	.500	0-0	.000	1-1	1.000	0	0	0	0.0	1	0	2	0	1	3	3.0
Evansville	11/10/2022		03:13	1-1	1.000	0-0	.000	0-0	.000	0	0	0	0.0	1	0	0	0	0	2	2.5
Totals		0	09:08	2-3	.667	0-0	.000	1-1	1.000	0	0	0	0.0	2	0	2	0	1	5	2.5

#### Player Averages

ł	Player P	werages										
	Games Played	Minutes/ game	Points/ game	FG Pct	3FG Pct	FT Pct	Rebounds/ game	Assists/ game	Turnovers/ game	Assist/Turnover ratio	Steals/ game	Blocks/ game
ĺ	2	4.6	2.5	66.7	0.0	100.0	0.0	0.0	1.0	0.0	0.5	0.0

Statistic	Value	
Points	12	vs Western III. 12/22/20
Rebounds	9	vs Western III. 12/22/20
Assists	1	vs Minnesota 01/06/21, vs Nebraska 03/06/21, vs Wisconsin 12/05/20
Steals	1	6 times
Blocks	2	4 times
FG Made	4	vs UNI 11/25/20, vs Western III. 12/22/20
FG Attempts	9	vs Western III. 12/22/20
FT Made	5	vs Purdue 01/18/21
FT Attempts	5	vs Purdue 01/18/21

				Field G	ioals	3-Poir	nt	F-Thr	ows		Rebo	unds	5						Sco	ring
SEASON	TEAM	GP-GS	MIN/AVG	FG-FGA	FG%	3FG-3FGA	3FG%	FT-FTA	FT%	OFF	DEF	тот	AVG	PF-FO	A	то	BLK	STL	PTS	AVG
2020-21	lowa	30-0	260/8.7	44-80	.550	0-0	.000	24-29	.828	21	42	63	2.1	47-0	3	15	16	5	112	3.7
2022-23	lowa	2-0	9/4.6	2-3	.667	0-0	.000	1-1	1.000	0	0	0	0.0	2-0	0	2	0	1	5	2.5
ΤΟΤΑ	4L	32-0	269/8.4	46-83	.554	0-0	.000	25-30	.833	21	42	63	2.0	49-0	3	17	16	6	117	3.7



#### **@IOWAWBB BIOS**

28 NCAA Tournaments • 8 Sweet Sixteens • 4 Elite Eights • 1993 NCAA Final Four • 14 Big Ten Titles

### Addison O'Grady



#### Forward/Center • 6-4 • Sophomore Aurora, Colo.

#### Grandview

- Earned Big Ten Freshman of the Week honors on Jan. 3 -- her first Big Ten Weekly honor
- Recorded first career double-double against Evansville (Jan. 2) with 14 points and 12 rebounds
- Scored season-high points (16) against Wisconsin (Feb. 3), shooting 7-for-9 from the field
- Recorded career-high four blocks vs. Nebraska (March 5)
- Made first NCAA Tournament appearance against Illinois State (March 18) with seven points, two rebounds and a steal
- Named to Iowa's Dean's List

#### 2022-23 Game-by-Game

				Tot	al	3-Point	ers	Free th	rows		Rebo	und	5							
Opponent	Date	GS	MIN	FG-FGA	PCT	3FG-3FGA	PCT	FT-FTA	PCT	OFF	DEF	тот	AVG	PF	A	то	BLK	STL	PTS	AVG
Southern U.	11/07/2022		08:44	1-1	1.000	1-1	1.000	0-0	.000	1	3	4	4.0	0	1	0	0	0	3	3.0
Evansville	11/10/2022		11:38	2-6	.333	0-0	.000	1-2	.500	3	2	5	4.5	0	0	0	2	0	5	4.0
at Drake	11/13/2022		04:48	1-1	1.000	0-0	.000	0-0	.000	1	0	1	3.3	1	1	0	0	0	2	3.3
at Kansas St.	11/17/2022		05:09	1-1	1.000	0-0	.000	0-0	.000	0	0	0	2.5	0	0	1	0	0	2	3.0
Belmont	11/20/2022		09:49	0-1	.000	0-0	.000	0-0	.000	1	2	3	2.6	1	0	0	0	0	0	2.4
vs Oregon St.	11/25/2022		06:17	1-2	.500	0-0	.000	0-0	.000	1	1	2	2.5	0	0	0	0	1	2	2.3
vs UConn	11/27/2022		04:04	0-0	.000	0-0	.000	0-0	.000	0	0	0	2.1	0	0	0	0	0	0	2.0
Totals		0	50:29	6-12	.500	1-1	1.000	1-2	.500	7	8	15	2.1	2	2	1	2	1	14	2.0

#### **Player Averages**

la Cama Illuba

Games Played	Minutes/ game	Points/ game	FG Pct	3FG Pct	FT Pct	Rebounds/ game	Assists/ game	Turnovers/ game	Assist/Turnover ratio	Steals/ game	Blocks/ game
7	7.2	2.0	50.0	100.0	50.0	2.1	0.3	0.1	2.0	0.1	0.3

Single Game Highs		
Statistic	Value	
Points	16	at Wisconsin 02/03/22
Rebounds	12	vs Evansville 01/02/22
Assists	2	at Penn St. 01/25/22, vs Michigan 02/27/22
Steals	2	vs Maryland 02/14/22, vs Michigan St. 12/05/21
Blocks	4	vs Nebraska 03/05/22
FG Made	7	at Wisconsin 02/03/22, vs Evansville 01/02/22
FG Attempts	10	vs Evansville 01/02/22
3FG Made	1	vs Southern U. 11/07/22
3FG Attempts	3	vs Southern U. 11/17/21
FT Made	2	6 times
FT Attempts	2	10 times

			Field G	oals	3-Point		F-Throws		Rebounds									Scoring		
SEASON	TEAM	GP-GS	MIN/AVG	FG-FGA	FG%	3FG-3FGA	3FG%	FT-FTA	FT%	OFF	DEF	тот	AVG	PF-FO	Α	то	BLK	STL	PTS	AVG
2021-22	lowa	32-0	319/10.0	58-109	.532	0-4	.000	15-19	.789	32	48	80	2.5	35-0	11	23	26	8	131	4.1
2022-23	lowa	7-0	50/7.2	6-12	.500	1-1	1.000	1-2	.500	7	8	15	2.1	2-0	2	1	2	1	14	2.0
тоти	AL.	39-0	370/9.5	64-121	.529	1-5	.200	16-21	.762	39	56	95	2.4	37-0	13	24	28	9	145	3.7



#### **@IOWAWBB BIOS**

#### 28 NCAA Tournaments • 8 Sweet Sixteens • 4 Elite Eights • 1993 NCAA Final Four • 14 Big Ten Titles

#### Hannah Stuelke



#### Forward • 6-2• Freshman Cedar Rapids, Iowa. Washington

- Named Iowa Gatorade Player of the Year and Miss Iowa Basketball as a senior at Washington High School
- Ranked No. 45 recruit nationally by ESPN in 2022
- Played five years on All Iowa Attack under Dickson Jensen, earning the 2019 Boo Williams Invitational Tournament MVP honor and 2019 Nike Nationals All-Tournament team honors and winning the 2021 Nike Nationals Championship
- Scored career-high 14 points and grabbed 8 rebounds against Evansville (Nov. 10)

#### 2022-23 Game-by-Game

	Total		3-Pointers		Free throws		Rebounds													
Opponent	Date	GS	MIN	FG-FGA	PCT	3FG-3FGA	PCT	FT-FTA	PCT	OFF	DEF	тот	AVG	PF	A	то	BLK	STL	PTS	AVG
Southern U.	11/07/2022		14:27	5-7	.714	0-2	.000	0-0	.000	2	4	6	6.0	3	1	3	1	1	10	10.0
Evansville	11/10/2022		13:39	6-7	.857	0-0	.000	2-6	.333	2	6	8	7.0	3	3	2	0	1	14	12.0
at Drake	11/13/2022		16:15	2-6	.333	0-0	.000	1-3	.333	3	2	5	6.3	3	0	0	0	0	5	9.7
at Kansas St.	11/17/2022		12:50	2-3	.667	1-1	1.000	1-1	1.000	0	5	5	6.0	2	1	3	0	1	6	8.8
Belmont	11/20/2022		11:25	2-5	.400	0-1	.000	3-4	.750	2	2	4	5.6	1	0	0	0	0	7	8.4
vs Oregon St.	11/25/2022		05:46	0-3	.000	0-0	.000	0-0	.000	0	0	0	4.7	0	0	0	0	0	0	7.0
vs UConn	11/27/2022		07:46	1-2	.500	0-1	.000	0-0	.000	1	1	2	4.3	1	1	1	0	0	2	6.3
Totals		0	82:08	18-33	.545	1-5	.200	7-14	.500	10	20	30	4.3	13	6	9	1	3	44	6.3

#### **Player Averages**

Games Played	Minutes/ game	Points/ game	FG Pct	3FG Pct	FT Pct	Rebounds/ game	Assists/ game	Turnovers/ game	Assist/Turnover ratio	Steals/ game	Blocks/ game
7	11.7	6.3	54.5	20.0	50.0	4.3	0.9	1.3	0.7	0.4	0.1

Single Game Highs	5	
Statistic	Value	
Points	14	vs Evansville 11/10/22
Rebounds	8	vs Evansville 11/10/22
Assists	3	vs Evansville 11/10/22
Steals	1	vs Southern U. 11/07/22, vs Evansville 11/10/22, at Kansas St. 11/17/22
Blocks	1	vs Southern U. 11/07/22
FG Made	6	vs Evansville 11/10/22
FG Attempts	7	vs Southern U. 11/07/22, vs Evansville 11/10/22
3FG Made	1	at Kansas St. 11/17/22
3FG Attempts	2	vs Southern U. 11/07/22
FT Made	3	vs Belmont 11/20/22
FT Attempts	6	vs Evansville 11/10/22

			Field G	ioals	3-Point		F-Throws		Rebounds					Scoring					
SEASON	TEAM	GP-GS	MIN/AVG	FG-FGA	FG%	3FG-3FGA	3FG%	FT-FTA	FT%	OFF	DEF	тот	AVG	PF-FO	A T(	O BLK	STL	PTS	AVG
2022-23	lowa	7-0	82/11.7	18-33	.545	1-5	.200	7-14	.500	10	20	30	4.3	13-0	6 9	91	3	44	6.3
TOTA	۱L	7-0	82/11.7	18-33	.545	1-5	.200	7-14	.500	10	20	30	4.3	13-0	6 9	91	3	44	6.3

